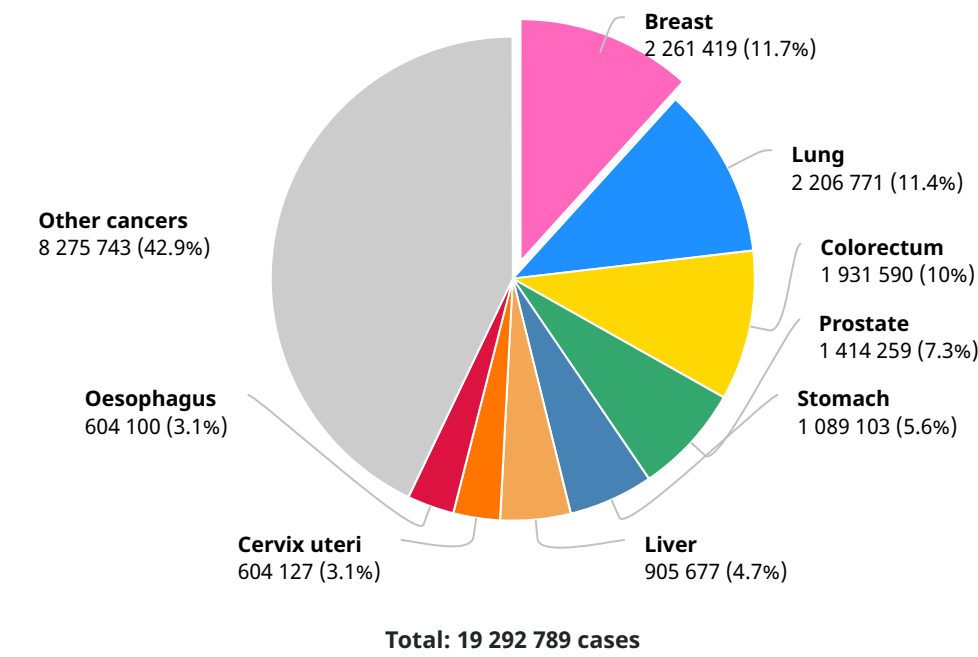


Breast

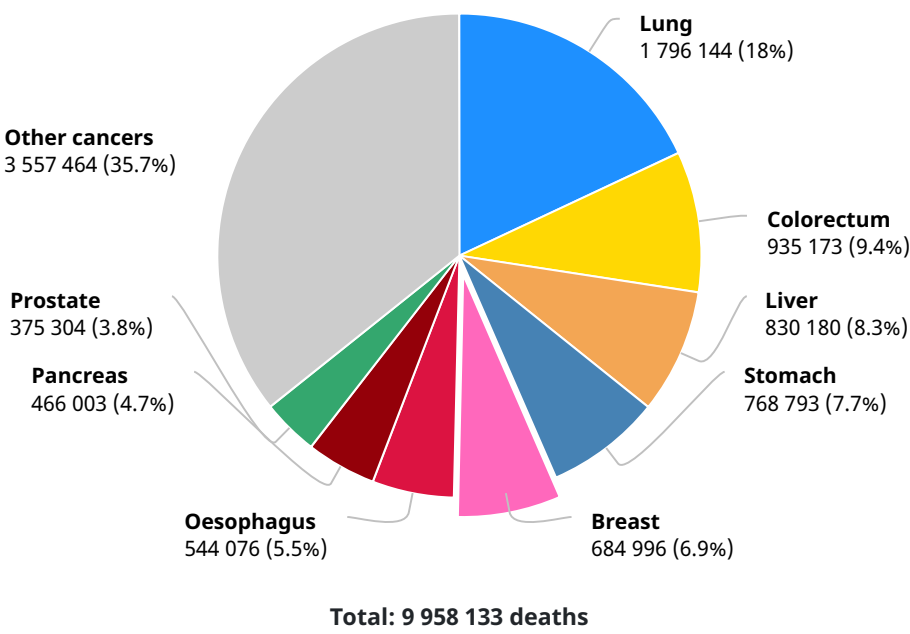
Source: Globocan 2020



Number of new cases in 2020, both sexes, all ages



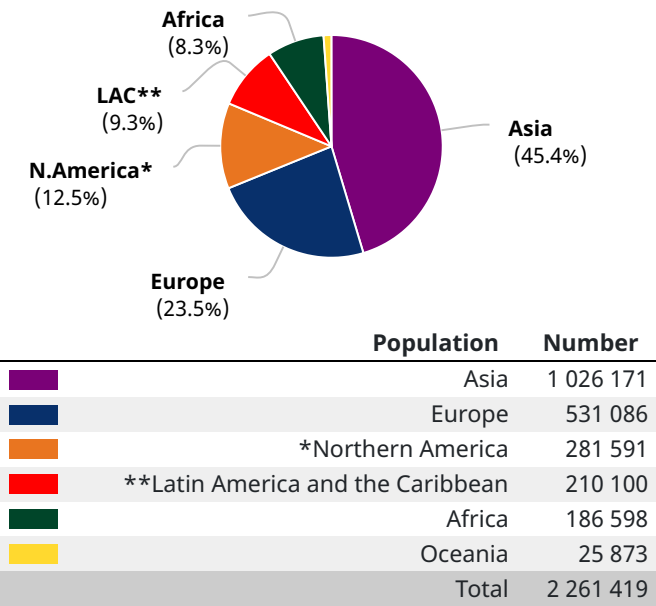
Number of deaths in 2020, both sexes, all ages



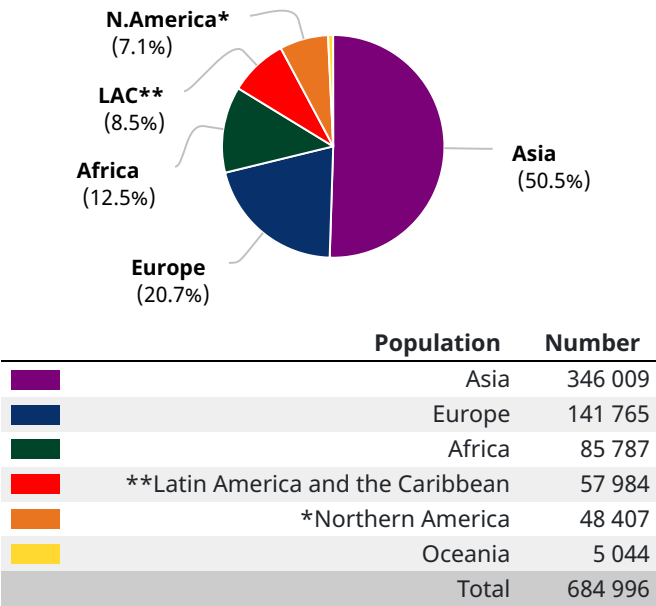
Cancer incidence and mortality statistics worldwide and by region

	Incidence						Mortality					
	Both sexes		Males		Females		Both sexes		Males		Females	
	New cases	Cum. risk 0-74 (%)	New cases	Cum. risk 0-74 (%)	New cases	Cum. risk 0-74 (%)	Deaths	Cum. risk 0-74 (%)	Deaths	Cum. risk 0-74 (%)	Deaths	Cum. risk 0-74 (%)
Eastern Africa	45 709	3.57	-	-	45 709	3.57	24 047	1.99	-	-	24 047	1.99
Middle Africa	17 896	3.40	-	-	17 896	3.40	9 500	1.93	-	-	9 500	1.93
Northern Africa	57 128	5.12	-	-	57 128	5.12	21 524	1.89	-	-	21 524	1.89
Southern Africa	16 526	5.37	-	-	16 526	5.37	5 090	1.70	-	-	5 090	1.70
Western Africa	49 339	4.49	-	-	49 339	4.49	25 626	2.47	-	-	25 626	2.47
Caribbean	14 712	5.48	-	-	14 712	5.48	5 874	2.00	-	-	5 874	2.00
Central America	38 916	4.23	-	-	38 916	4.23	10 429	1.16	-	-	10 429	1.16
South America	156 472	6.14	-	-	156 472	6.14	41 681	1.50	-	-	41 681	1.50
Northern America	281 591	9.71	-	-	281 591	9.71	48 407	1.36	-	-	48 407	1.36
Eastern Asia	551 636	4.60	-	-	551 636	4.60	141 421	1.13	-	-	141 421	1.13
South-Eastern Asia	158 939	4.46	-	-	158 939	4.46	58 670	1.65	-	-	58 670	1.65
South-Central Asia	254 881	2.88	-	-	254 881	2.88	124 975	1.50	-	-	124 975	1.50
Western Asia	60 715	5.00	-	-	60 715	5.00	20 943	1.73	-	-	20 943	1.73
Central and Eastern Europe	158 708	6.28	-	-	158 708	6.28	51 488	1.75	-	-	51 488	1.75
Western Europe	169 016	9.69	-	-	169 016	9.69	43 706	1.65	-	-	43 706	1.65
Southern Europe	120 185	8.45	-	-	120 185	8.45	28 607	1.44	-	-	28 607	1.44
Northern Europe	83 177	9.35	-	-	83 177	9.35	17 964	1.45	-	-	17 964	1.45
Australia and New Zealand	23 277	10.41	-	-	23 277	10.41	3 792	1.28	-	-	3 792	1.28
Melanesia	2 215	5.37	-	-	2 215	5.37	1 121	2.90	-	-	1 121	2.90
Polynesia	261	7.42	-	-	261	7.42	83	2.44	-	-	83	2.44
Micronesia	120	4.20	-	-	120	4.20	48	1.59	-	-	48	1.59
Low HDI	109 572	3.88	-	-	109 572	3.88	58 586	2.21	-	-	58 586	2.21
Medium HDI	307 658	3.04	-	-	307 658	3.04	147 427	1.52	-	-	147 427	1.52
High HDI	825 438	4.57	-	-	825 438	4.57	247 486	1.36	-	-	247 486	1.36
Very high HDI	1 017 459	8.17	-	-	1 017 459	8.17	231 093	1.46	-	-	231 093	1.46
World	2 261 419	5.20	-	-	2 261 419	5.20	684 996	1.49	-	-	684 996	1.49

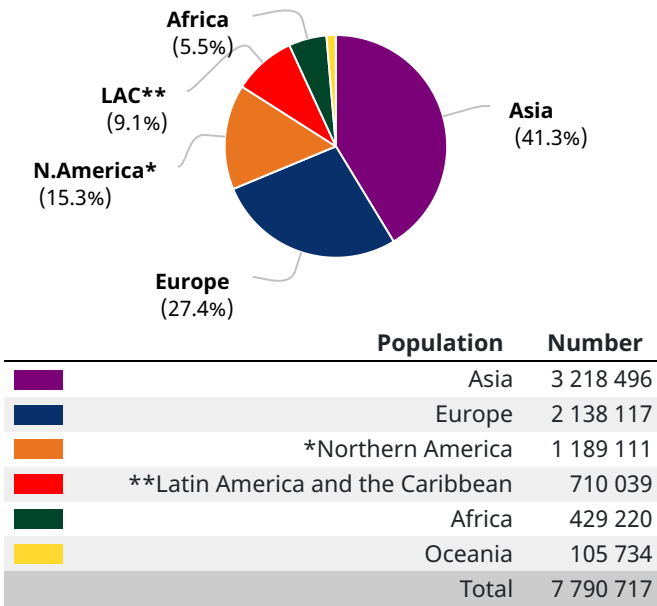
Incidence, both sexes



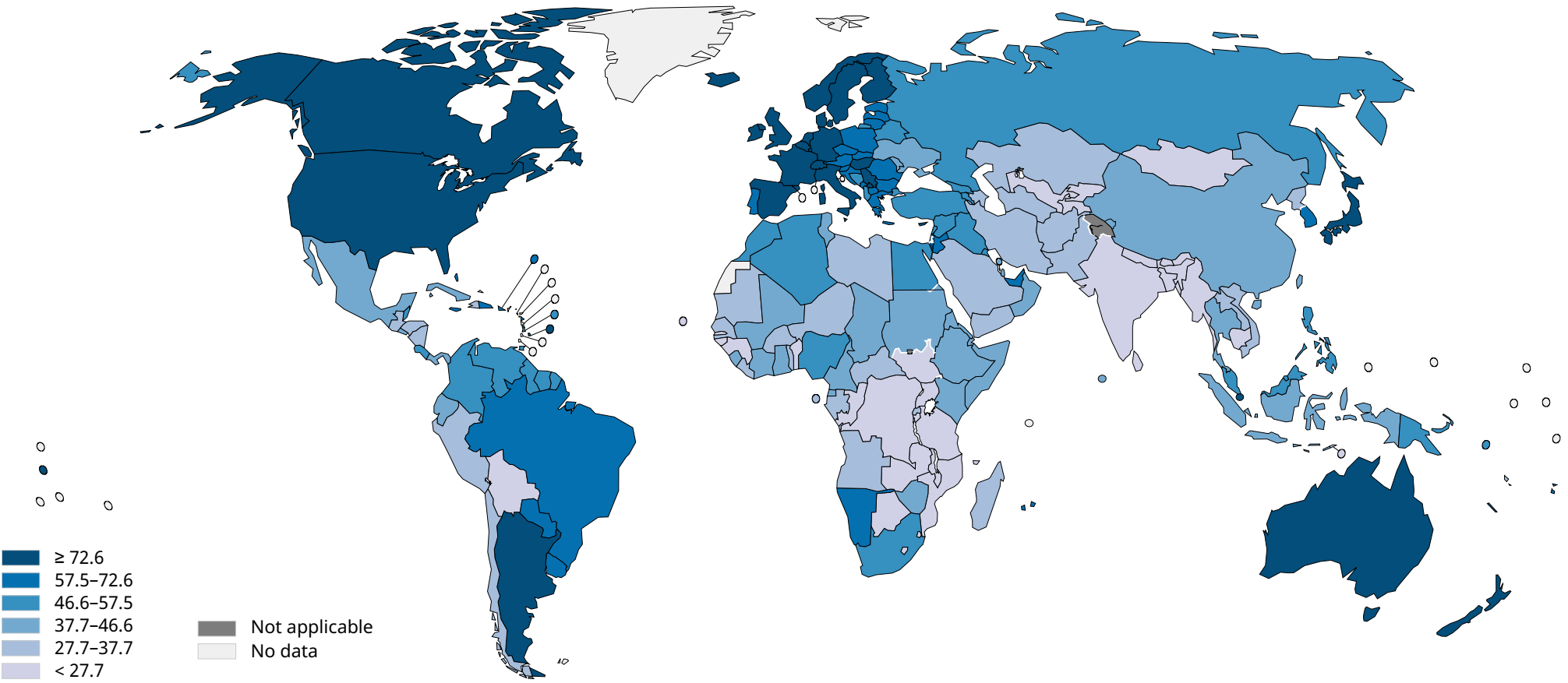
Mortality, both sexes



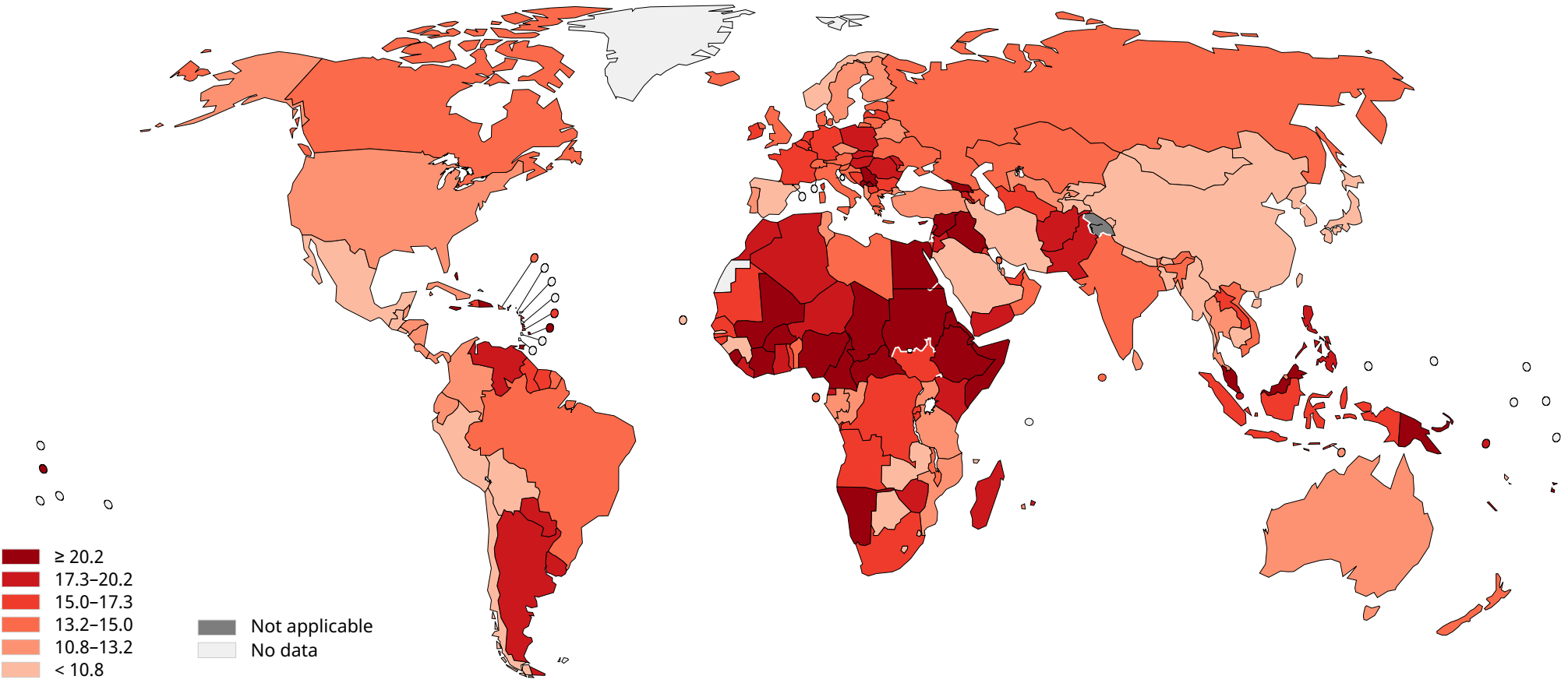
5-year prevalence, both sexes



Age standardized (World) incidence rates, breast, all ages



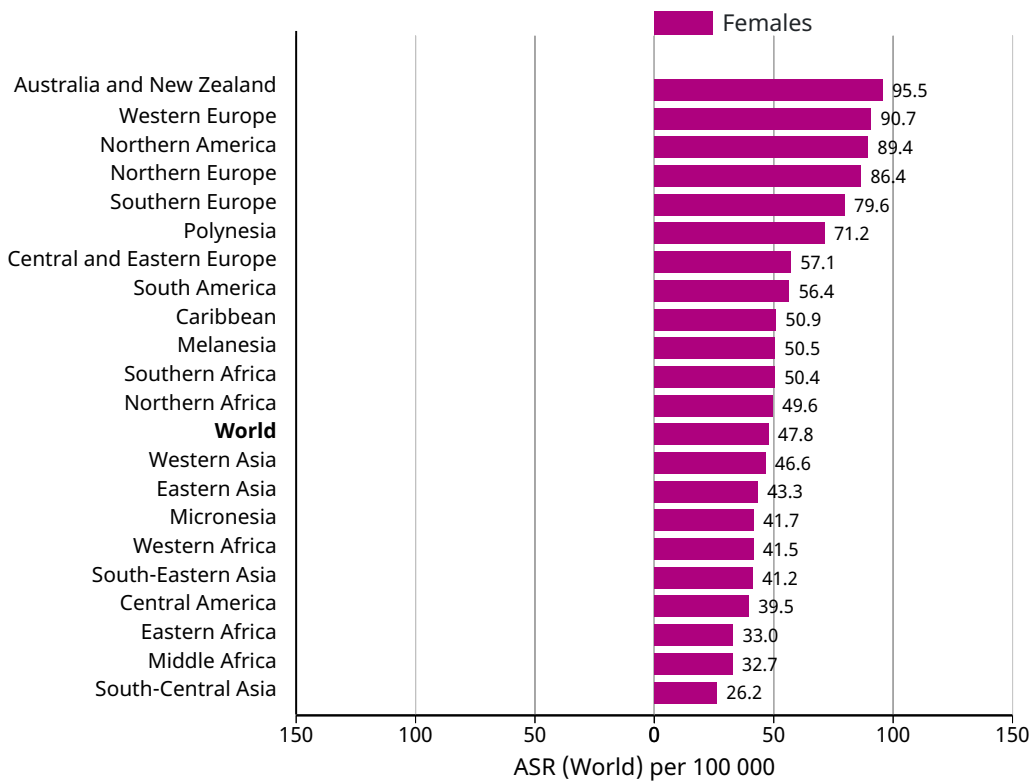
Age standardized (World) mortality rates, breast, all ages



Data source: GLOBOCAN 2020
Graph production: IARC (<https://gco.iarc.fr/today>)
World Health Organization

World Health Organization
© International Agency for Research on Cancer 2020

Age standardized (World) incidence rates, breast, by sex



Age standardized (World) incidence and mortality rates, breast

