



$$f(y) = \alpha + x^T \beta$$



$$f(y) = \alpha + x^T \beta$$

?



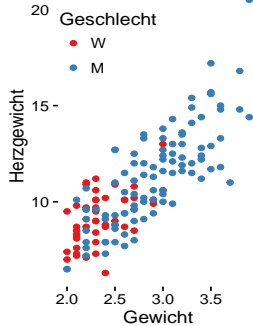
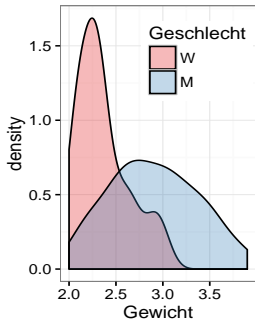


$$f(y) = \alpha + x^T \beta$$

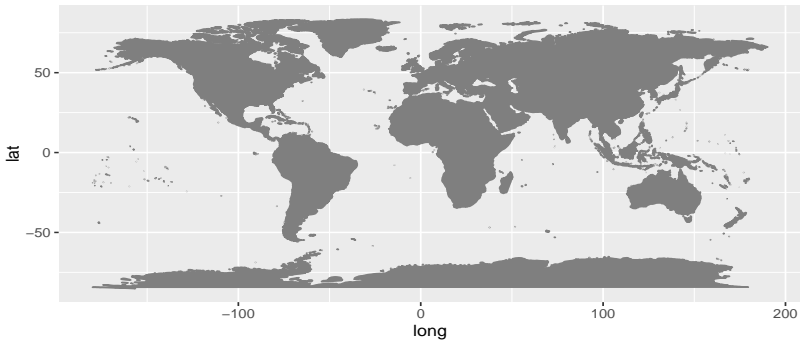
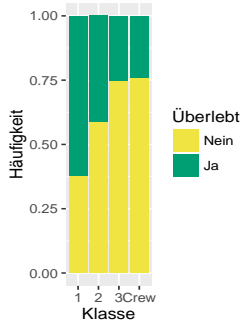
?



# Katzen

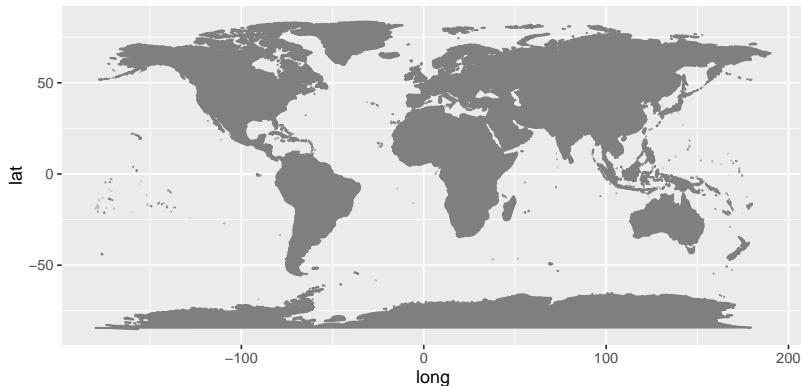


# Titanic



# Wie geht das?

```
library("ggplot2")  
karte <- ggplot() +  
  borders("world", colour="gray50", fill="gray50") +  
  coord_quickmap()  
karte
```



# Heidis Urlaube

```
load("urlaub.rda")  
karte_urlaub <- karte +  
  geom_point(data = my_visits, aes(x = lon, y = lat))  
karte_urlaub
```

