

VBAN PROTOCOL

VB-Audio Network Protocol

SPECIFICATIONS

OFFICIAL WEBSITE
www.voicemeeter.com
www.vb-audio.com

Table of Content

INTRODUCTION:	4
Why VBAN Protocol?	4
VBAN Capabilities:	4
VBAN Protocol Basis:	4
VBAN as industrial solution:	4
Licensing:	5
VBAN Packet Structure:	5
VBAN Packet Header:	6
VBAN Packet DATA:	7
HEADER fields:	8
Header: Sample Rate	8
Header: Sub Protocol:	8
Header: Number of samples	9
Header: Number of channels:	9
Header: Bit Resolution:	9
Header: CODEC:	10
Header: Stream Name:	10
Header: Frame Counter	10
Implementation Details	11
Network Quality and Stack size	12
VBAN sub protocol: SERIAL	14
Serial Header: SR gives BPS	14
Serial Header: channel ident:	15
Serial Header: COM Port configuration	15
Serial Header: format bit:	16
Bit 4-7: SERIAL stream type:	16
Header: Stream Name:	17
Header: Frame Counter	17
SERIAL stream in MIDI mode:	17
Implementation Details	17
VBAN sub protocol: TEXT	19
Serial Header: SR gives BPS	19
Serial Header: channel ident:	20

Serial Header: nbs is not used	20
Serial Header: format bit:	20
Bit 4-7: SERIAL stream type:	20
Header: Stream Name:	21
Header: Frame Counter	21
Implementation Details	21
VBAN sub protocol: SERVICE	23
Service Header:	23
Service Header: service type:	23
Service Header: service function	23
Service Header: format bit:	24
Service Header: Stream Name:	24
Service Header: Frame Counter / request ident.	24
VBAN PING0 DATA STRUCTURE	25
AUDIO NETWORK CAPABILITIES	28

INTRODUCTION:

VBAN Protocol has been designed for real-time transport of digital audio stream in IP-based network environments. This has been introduced by VB-Audio Software (Vincent Burel) in June 2015 as a new feature of the Application called Voicemeeter: The Virtual Audio Mixer for Windows (www.voicemeeter.com). It provides easy ways to send / receive audio to / from any computers on a local network.

DATA sub protocols have been implemented in 2017 to provide different solutions to transport serial data or text data.

Why VBAN Protocol?

VBAN protocol has been design as simple and as minimal as possible, to provide to users and developers, the simplest way to use / implement real time audio or data streaming on any local network. VBAN Protocol is public and free, it can be implemented by any developers or companies to make receiver or transmitter applications.

VBAN Capabilities:

VBAN Protocol is using UDP packets to send and receive audio stream(s) over IP-based network. The UDP packet is made by a 28 Bytes Header and various amounts of data behind.

VBAN first implementation (in Voicemeeter) supports native 16bits/24bits PCM audio format in any standard sample rate, for 1 to 8 channels stream.

VBAN Protocol Basis:

VBAN protocol is a true broadcast protocol and does not need any other management than the audio packets processing. The audio stream is defined by an IP Address (to or from) and a Name (16 ASCII CHAR max).

VBAN protocol does not need any special infra-structure and works with any switch or router. QOS is given by the capabilities of the network to route and deliver packet as fast as possible.

VBAN protocol includes no clock and no synchronization process. Like in the radio world, every sender is master and every receiver is slave. The slave is in charge to follow the incoming audio data rate....

VBAN as industrial solution:

VBAN protocol needs a simple UDP / IP stack and can be implemented on very small devices or DSP units easily.

Licensing:

VBAN Protocol base, described in this document, is free to use AS IS. Under this free license, the VBAN protocol base includes:

- The AUDIO protocol with PCM Audio formats.
- The SERIAL protocol (including M.I.D.I.).
- The TEXT protocol.
- The PING protocol for identification service

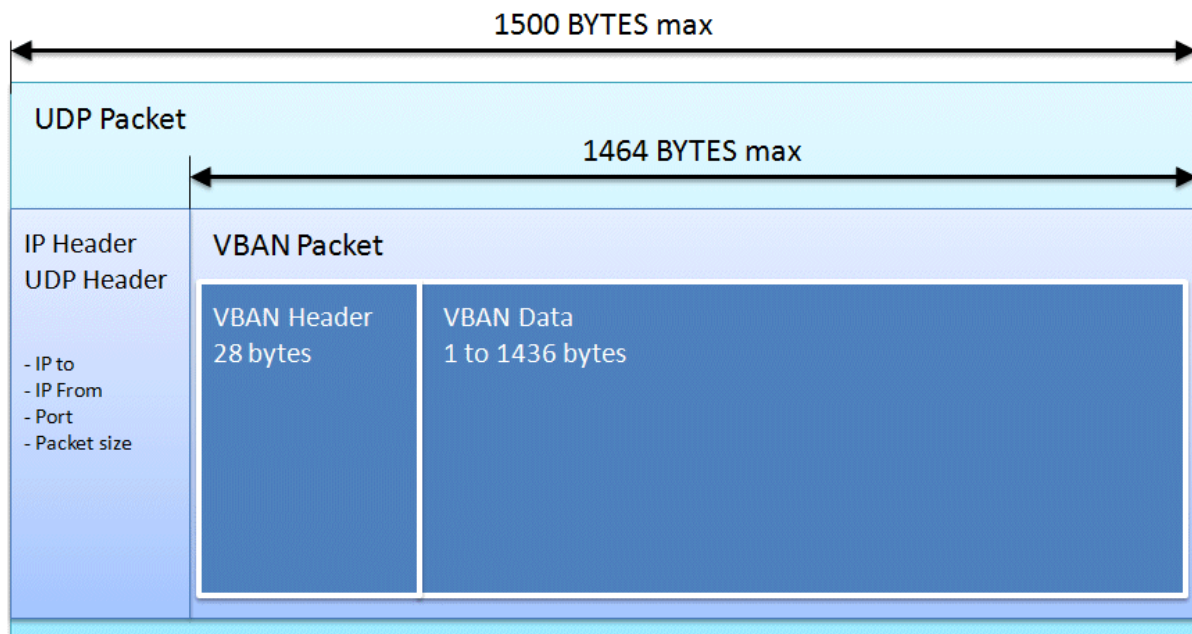
All other protocols or other audio formats (e.g. AOIP / VOIP codec), are not part of this license. All the other rights not expressly stipulated by this License are reserved by Vincent BUREL, for instance the right to modify or enhance the protocol with private or public codec.

Vincent Burel guarantees the compatibility of the current specifications in the time. Voicemeeter can be considered as Test / Validation tool for the current AUDIO PCM protocol implementation.

For implementation / integration questions, you can visit our forum or contact us by e-mail (www.vb-audio.com).

VBAN Packet Structure:

VBAN Packet is a UDP packet composed by a 28 bytes header and a various amount of data after.



VBAN Packet Header:

VBAN Packet header starts by the four letters 'V', 'B'; 'A'; 'N'. Then it gives the format of the audio packet: Samplerate, number of Samples, number of multiplexed channels, audio data type, the Stream Name (16x chars) and an optional frame stamp.

Composition of the VBAN 28 Bytes header for audio packet:

FOURC::	V	B	A	N	4 bytes header
SR / sub protocol:					5 bits for SR index, 3 bits for sub protocol selection.
nb Sample per frame:					8 bits unsigned integer (0 to 255 fits 1 to 256 samples).
nb Channels:					8 bits unsigned integer (0 to 255 fits 1 to 256 channels).
Data format / codec					3 bits for data format, 1 bit reserved, 4 bits for Codec selector.
Stream Name::	String				16 char name (ASCII)
Frame Counter					32 bits unsigned integer growing counter

'C' Structure to manage VBAN header.

```
#ifndef _WINDOWS

#pragma pack(1)

struct tagVBAN_HEADER
{
    VBT_DWORD vban;           // contains 'V' 'B', 'A', 'N'
    VBT_BYTE format_SR;       // SR index (see SRList above)
    VBT_BYTE format_nbs;      // nb sample per frame (1 to 256)
    VBT_BYTE format_nbc;      // nb channel (1 to 256)
    VBT_BYTE format_bit;      // mask = 0x07 (see DATATYPE table below)
    char streamname[16];      // stream name
    VBT_DWORD nuFrame;        // growing frame number
};

#pragma pack()

#endif

#if defined(__APPLE__) || defined(__ANDROID__)

    struct tagVBAN_HEADER
    {
        uint32_t vban;         /* contains 'V' 'B', 'A', 'N' */
        uint8_t format_SR;     /* SR index (see SRList above) */
        uint8_t format_nbs;    /* nb sample per frame (1 to 256) */
        uint8_t format_nbc;    /* nb channel (1 to 256) */
        uint8_t format_bit;    /* mask = 0x07 (nb Byte integer from 1 to 4) */
        char streamname[16];   /* stream name */
        uint32_t nuFrame;      /* growing frame number. */
    } __attribute__((packed));

#endif

typedef struct tagVBAN_HEADER T_VBAN_HEADER;
typedef struct tagVBAN_HEADER *PT_VBAN_HEADER;
typedef struct tagVBAN_HEADER *LPT_VBAN_HEADER;

#define expectedsize_T_VBAN_HEADER (4 + 4 + 16 +4)
```

REM: VBAN protocol has been developed on x86 architecture. Data storage is consequently following little-endian rules (least significant bytes are stored on first memory addresses).

IMPORTANT CONSTRAINT:

The VBAN Header is followed by the audio data in the format defined in this header. For Ethernet V2, The entire UDP packet might be smaller than 1472 Bytes (1500 bytes MTU - 20 bytes for IP header - 8 bytes for UDP header) to avoid possible packet fragmentation by the network infrastructure. Voicemeeter VBAN Implementation is using 1500- 64 = 1436 Bytes Max (as effective data size limitation). It lets at least 2x 4 bytes free for VLAN tags or other tunneling process.

VBAN PACKET MAX SIZE = 1436 +28 = 1464 BYTES
VBAN DATA MAX SIZE = 1436 BYTES

To respect this limitation, it's up to the sender process to adjust the number of samples/data it can send in a single packet.

VBAN Packet DATA:

VBAN Packet data are following the header: data size = Packet size – VBAN header size.

PCM AUDIO DATA STRUCTURE:

Samples are stored multiplexed according the number of channels (exactly like in WAVE File format). Consequently the sample size is pending on data type (16 bits, 24 bits...) and number of channels. The sample size for 8 channel 16 bits PCM audio is $8 \times 2 = 16$ Bytes.

If we consider the 1436 BYTES limit for VBAN Data size, we can store only 89 samples 16 bits PCM 8 channels (7.1) while we could store 359 of 16 bits Stereo samples. However the VBAN protocol is limited to 256 samples per packet.

HEADER fields:

Packet identification: the four first byte are forming the name "VBAN"

```
header.vban='NABV';
```

Header: Sample Rate

```
header.format_SR = SR_index;
```

Sample Rate is given by an index (0 to 31) given in the 5 first bits. Bits 6 to 7 must be ZERO.

Bit number	7	6	5	4	3	2	1	0
Bit Value	0	0	0					

```
#define VBAN_SR_MAXNUMBER 21
```

```
static long VBAN_SRList[VBAN_SR_MAXNUMBER]=  
{6000, 12000, 24000, 48000, 96000, 192000, 384000,  
8000, 16000, 32000, 64000, 128000, 256000, 512000,  
11025, 22050, 44100, 88200, 176400, 352800, 705600};
```

index	SR	index	SR	index	SR
0	6000 Hz	7	8000 Hz	14	11025 Hz
1	12000 Hz	8	16000 Hz	15	22050 Hz
2	24000 Hz	9	32000 Hz	16	44100 Hz
3	48000 Hz	10	64000 Hz	17	88200 Hz
4	96000 Hz	11	128000 Hz	18	176400 Hz
5	192000 Hz	12	256000 Hz	19	352800 Hz
6	384000 Hz	13	512000 Hz	20	705600 Hz

index	SR	index	SR	index	SR
21	Undefined	25	Undefined	29	Undefined
22	Undefined	26	Undefined	30	Undefined
23	Undefined	27	Undefined	31	Undefined
24	Undefined	28	Undefined		

Header: Sub Protocol:

Bits 5 to 7 of **format_SR** field are used as sub protocol selector (0 to 7 scaled to 0x00 to 0xE0) should be used to be tested (ZERO = AUDIO PROTOCOL).

```
#define VBAN_PROTOCOL_AUDIO          0x00  
#define VBAN_PROTOCOL_SERIAL        0x20  
#define VBAN_PROTOCOL_TXT           0x40  
#define VBAN_PROTOCOL_SERVICE       0x60  
#define VBAN_PROTOCOL_UNDEFINED_1   0x80  
#define VBAN_PROTOCOL_UNDEFINED_2   0xA0  
#define VBAN_PROTOCOL_UNDEFINED_3   0xC0  
#define VBAN_PROTOCOL_USER          0xE0
```


Header: Number of samples

```
header.format_nbs = nbSample-1;
```

Number of sample is given by a 8 bits unsigned integer (0 – 255) where 0 means 1 sample and 255 means 256 samples (all bits are used).

Bit number	7	6	5	4	3	2	1	0
Bit Value								

Header: Number of channels:

```
header.format_nbc = nbChannel-1;
```

Number of channel is given by a 8 bits unsigned integer (0 – 255) where 0 means 1 channel and 255 means 256 channels (all bits are used).

Bit number	7	6	5	4	3	2	1	0
Bit Value								

Header: Bit Resolution:

```
header.format_bit = index;
```

Data type used to store audio sample in the packet. The index is stored on 3 first bits. Bit 3 must be ZERO. Bits 4 to 7 are used for additional CODEC (see next page).

Bit number	7	6	5	4	3	2	1	0
Bit Value	0	0	0	0	0			

index	Data type	Remark
0	8 bits unsigned integer	0 to 255 (128 = 0)
1	16 bits Integer	-32768 to 32767
2	24 bits Integer	-8388608 to 8388607
3	32 bits Integer	-2147483648 to 2147483647
4	32 bits float	-1.0 to +1.0 (normal signal)
5	64 bits float	-1.0 to +1.0 (normal signal)
6	12 bits integer	-2048 to +2047
7	10 bits integer	-512 to +511

```
#define VBAN_DATATYPE_BYTE8      0x00
#define VBAN_DATATYPE_INT16      0x01
#define VBAN_DATATYPE_INT24      0x02
#define VBAN_DATATYPE_INT32      0x03
#define VBAN_DATATYPE_FLOAT32    0x04
#define VBAN_DATATYPE_FLOAT64    0x05
#define VBAN_DATATYPE_12BITS     0x06
#define VBAN_DATATYPE_10BITS     0x07
```

Header: CODEC:

Bit 4 to 7 of **format_bit** field are used to define additional CODEC.

(ZERO = no codec = Native PCM audio packet).

#define VBAN_CODEC_PCM	0x00	
#define VBAN_CODEC_VBCA	0x10	//VB-AUDIO AOIP CODEC
#define VBAN_CODEC_VBCV	0x20	//VB-AUDIO VOIP CODEC
#define VBAN_CODEC_UNDEFINED_1	0x30	
#define VBAN_CODEC_UNDEFINED_2	0x40	
#define VBAN_CODEC_UNDEFINED_3	0x50	
#define VBAN_CODEC_UNDEFINED_4	0x60	
#define VBAN_CODEC_UNDEFINED_5	0x70	
#define VBAN_CODEC_UNDEFINED_6	0x80	
#define VBAN_CODEC_UNDEFINED_7	0x90	
#define VBAN_CODEC_UNDEFINED_8	0xA0	
#define VBAN_CODEC_UNDEFINED_9	0xB0	
#define VBAN_CODEC_UNDEFINED_10	0xC0	
#define VBAN_CODEC_UNDEFINED_11	0xD0	
#define VBAN_CODEC_UNDEFINED_12	0xE0	
#define VBAN_CODEC_USER	0xF0	

Header: Stream Name:

```
header.streamname = szName;
```

The stream name, containing up to 16 ASCII char, is made to identify the stream. This name can be possibly defined by user.

An incoming VBAN stream must be identified by its name and its IP from.

Header: Frame Counter

```
header.nuFrame = i++;
```

This unsigned 32bits value is there to give a simple frame stamp. For each packet sent in the same stream, just increase this number. This is made for the client application (receiver) to detect possible problem: missing frame, double frame, bad frame order etc...

In our implementation in Voicemeeter, this counter is used to detect error(s) and count them. Since version 1.0.5.3 / 2.0.3.3, it is used to correct the audio stream (discontinuity problem).

Implementation Details

Even if the protocol is simple, VBAN application may have to process a huge amount of packet per second. It is important to implement an optimal process.

While UDP socket is created (bind to a given port, 6980 per default) the listen process will have to check every incoming UDP packet according the following minimal algorithm:

```
PROCESS_UDP_PACKET(void * packet, long packetsize, SOCKADDR_IN from);
{
    LPT_VBAN_HEADER lpHeader = (LPT_VBAN_HEADER)packet;
    //Detect a VBAN packet in a single 32 bit instruction
    if (lpHeader->vban == 'NABV')
    {
        //check the IP-From and Stream Name (different stream can come in)
        fOk=CheckIfWeProcessThisStream(lpHeader, from);
        if (fOk)
        {
            //get datasize (ater header) and protocol/codec index
            Datasize = packetsize - sizeof(T_VBAN_HEADER);
            protocol = lpHeader->format_SR & VBAN_PROTOCOL_MASK;
            codec = lpHeader->format_bit & VBAN_CODEC_MASK;

            //protocol selector
            if (protocol == VBAN_PROTOCOL_AUDIO)
            {
                //codec selector
                switch (codec)
                {
                    case VBAN_CODEC_PCM:
                        //get audio stream information
                        SR =VBAN_SRList[lpHeader->format_SR & VBAN_SR_MASK];
                        nbChannel =((long)lpHeader->format_nbc)+1;
                        fReserved =lpHeader->format_bit & 0x08;
                        BitResolution = lpHeader->format_bit & VBAN_DATATYPE_MASK;
                        sampleSize = VBAN_SampleSize[BitResolution];
                        nbSample =((long)lpHeader->format_nbs)+1;
                        nbByte = sampleSize * nbChannel * nbSample;

                        //Push Data in Audio Stack (to be sent to audio device output for
                        //example) NOTE that waiting cycles are not allowed in this thread.

                        if (fReserved == 0)
                        {
                            {
                                if (nbByte == datasize)
                                {
                                    MyStream_PushSignal(pStreamObj, lpHeader+1, nbByte,
                                                            SR, nbChannel, BitResolution);
                                }
                                else nError_corrupt++
                            }
                        }
                    }
                }
            }
        }
    }
}
```

Network Quality and Stack size

By “Network Quality” we are considering the capability of the network (including Ethernet Stack managed by Operating System) to send/receive audio packet as fast as possible and support different buffering sizes.

For 1 to 8 channels streaming (as it is implemented in Voicemeeter application), packet can contain up to 256 samples and then applies a minimal stack of 3 x 256 samples.

```
#define VBAN_PROTOCOL_MAXNBS 256
```

Voicemeeter proposes 5 Network Quality Level conditionning the stack size for incoming packet starting by 6x 256 samples (Audio Pro Stack, managing 32, 64, 128 or more channel could be smaller). This is subject to change in the time but the current stack size (nnn) in Voicemeeter is following the algorithm below.

```
nnn= current audio buffer size

nmin = 6 * VBAN_PROTOCOL_MAXNBS;
switch(pStream->format.networkquality)
{
    case 0://Optimal
        if (nnn < 512) nnn=512;
        break;
    case 1://Fast
        if (nnn < 1024) nnn=1024;
        break;
    case 2://Medium
        if (nnn < 2048) nnn=2048;
        break;
    case 3://Slow
        if (nnn < 4096) nnn=4096;
        break;
    case 4://Very Slow
        if (nnn < 8192) nnn=8192;
        break;
}
nnn=nnn*3;
if (nnn < nmin) nnn=nmin;
```

For general audio stream management, we are obliged to use big stack to fit the different possible buffering size used by audio applications. Default audio buffering on windows is around 512 to 1024 samples. So we might consider receiving burst of 2, 3 or 4 VBAN packets at a time, simply because audio buffering is 2, 3, or 4 time 256 samples (max size for a VBAN packet).

VBAN SUB PROTOCOL SERIAL

VBAN sub protocol: SERIAL

VBAN Packet header can be used to send serial data by using the sub protocol field:

```
#define VBAN_PROTOCOL_SERIAL : 0x20
```

Some members of the header are consequently used in different way to describe the SERIAL stream.

Composition of the VBAN 28 Bytes header for serial packet:

FOURC::	V	B	A	N	4 bytes header
SR / sub protocol:					5 bits for bps index, 3 bits for sub protocol selection (001).
bitmode:					8 bits field to define the serial settings (to fit serial hardware).
Channels Ident:					8 bits unsigned integer (0 to 255 fits 1 to 256 channels).
Data format					3 bits for data format, 1 bit reserved & 4 bits for serial type.
Stream Name::	String				16 char name (ASCII)
Frame Counter					32 bits unsigned integer growing counter

Serial Header: SR gives BPS

```
header.format_SR = bps_index;
```

Bit rate is given in bps for information only. But it can be useful if serial data come from or go to a particular COM port. Set to ZERO if there is no particular bit rate.

Bit number	7	6	5	4	3	2	1	0
Bit Value	0	0	1					

```
#define VBAN_BPS_MAXNUMBER 25
```

```
static long VBAN_BPSList[VBAN_BPS_MAXNUMBER]=  
{0, 110, 150, 300, 600, 1200, 2400, 4800, 9600, 14400,  
19200, 31250, 38400, 57600, 115200, 128000, 230400, 250000, 256000, 460800,  
921600, 1000000, 1500000, 2000000, 3000000};
```

index	SR	Index	SR	index	SR
0	0 bps	7	4800 bps	14	115200 bps
1	110 bps	8	9600 bps	15	128000 bps
2	150 bps	9	14400 bps	16	230400 bps
3	300 bps	10	19200 bps	17	250000 bps
4	600 bps	11	31250 bps	18	256000 bps
5	1200 bps	12	38400 bps	19	460800 bps
6	2400 bps	13	57600 bps	20	921600 bps

index	SR	Index	SR	index	SR
21	1000000 bps	25	Undefined	29	Undefined
22	1500000 bps	26	Undefined	30	Undefined
23	2000000 bps	27	Undefined	31	Undefined
24	3000000 bps	28	Undefined		

Serial Header: channel ident:

```
header.format_nbc = channel ident;
```

Can be used to defined a sub channel (sub serial link) and then manage up to 256 different serial virtual pipes (ZERO by default).

Serial Header: COM Port configuration

```
header.format_nbs = bitmode;
```

This field is used to give possible information on COM port and serial transmission mode related to a Hardware COM port. This is made to possibly emulate COM to COM port connections and let the receiver configure the physical COM port in the right mode.

Bit number	7	6	5	4	3	2	1	0
Bit Value	0	0	0	0				

Bit 0-1 : STOP BIT

- 0: 1 stop bit
- 1: 1,5 stop bit.
- 2: 2 stop bit.
- 3: unused.

Bit 2 : START BIT

- 0: no start bit
- 1: start bit.

Bit 3: PARITY CHECKING:

- 0: no parity checking
- 1: parity checking.

Bit 7: MULTIPART DATA BLOCK (optional)

- Set to 1 if the serial data block requires several VBAN Packets (1436 BYTE max) to be completed.

Serial Header: format bit:

```
header.format_bit = index;
```

Data type used to store data in the packet (ZERO per default). The index is stored on 3 first bits. Bit 3 must be ZERO. Bits 4 to 7 gives additional mode.

Bit number	7	6	5	4	3	2	1	0
Bit Value	0	0	0	0	0			

index	Data type	Remark
0	8 bits data	0 to 255
1	Undefined	
2	Undefined	
3	Undefined	
4	Undefined	
5	Undefined	
6	Undefined	
7	Undefined	

```
#define VBAN_DATATYPE_BYTE8          0x00
```

Bit 4-7: SERIAL stream type:

Bit 4 to 7 of **format_bit** field are used to define additional type of serial.
(ZERO = generic).

```
#define VBAN_SERIAL_GENERIC          0x00
#define VBAN_SERIAL_MIDI             0x10
#define VBAN_SERIAL_UNDEFINED_2     0x20
#define VBAN_SERIAL_UNDEFINED_3     0x30
#define VBAN_SERIAL_UNDEFINED_4     0x40
#define VBAN_SERIAL_UNDEFINED_5     0x50
#define VBAN_SERIAL_UNDEFINED_6     0x60
#define VBAN_SERIAL_UNDEFINED_7     0x70
#define VBAN_SERIAL_UNDEFINED_8     0x80
#define VBAN_SERIAL_UNDEFINED_9     0x90
#define VBAN_SERIAL_UNDEFINED_10    0xA0
#define VBAN_SERIAL_UNDEFINED_11    0xB0
#define VBAN_SERIAL_UNDEFINED_12    0xC0
#define VBAN_SERIAL_UNDEFINED_13    0xD0
#define VBAN_SERIAL_UNDEFINED_14    0xE0
#define VBAN_SERIAL_USER             0xF0
```


Header: Stream Name:

```
header.streamname = szName;
```

The stream name, containing up to 16 ASCII char, is made to identify the stream. This name can be possibly defined by user.

An incoming VBAN stream must be identified by its name (and possibly by its IP from). For SERIAL Stream, it's up to the receiver to identify the stream strictly with IP and name or just by name... It can be interesting to be able to manage VBAN SERIAL stream by its name only, because allowing multi remotes system (the ability for the receiver to be controlled by multiple devices, including MIDI devices...).

Header: Frame Counter

```
header.nuFrame = i++;
```

This unsigned 32bits value is there to give a simple frame stamp. For each packet sent in the same stream, just increase this number. This is made for the client application (receiver) to detect possible problem: missing frame, double frame, bad frame order etc...

SERIAL stream in MIDI mode:

If transmitting MIDI data, configure **format_bit** stream type field with VBAN_SERIAL_MIDI value.

Optionally you may set **format_SR** field with the MIDI bit rate (31250 bps) and set **format_nbs** field in the regular MIDI port mode: 1 start bit, 1 stop bit, no parity.

A VBAN packet must contain one or several entire MIDI messages (up to 1436 bytes max). a VBAN packet can then contains a list of several Note-On, Note-Off, Pitch Bend, Controller or other MIDI message.

If the MIDI message cannot enter in a single packet (for SYSEX for example), set the bit 7 of **format_nbs** field. Then the receiver will be able to rebuild the complete packet before processing it.

Implementation Details

Voicemeeter or MacroButtons application use 115200 kbps serial to manage MIDI stream (without multi packet management): a single MIDI Message must be less than 1436 BYTES.

HEADER: 'V', 'B', 'A', 'N', 0x2E, 0x00, 0x00, 0x00, "MIDI1", ...

VBAN SUB PROTOCOL TEXT

VBAN sub protocol: TEXT

VBAN Packet header can be used to send text data by using the sub protocol field:

```
#define VBAN_PROTOCOL_TXT: 0x40
```

Similar to SERIAL protocol, TEXT protocol allows transporting text command in different format (ASCII, UTF8...).

Composition of the VBAN 28 Bytes header for serial packet:

FOURC::	V	B	A	N	4 bytes header
SR / sub protocol:					5 bits for bps index, 3 bits for sub protocol selection (010).
bitmode:					Unused (must be zero).
Channels Ident:					8 bits unsigned integer (0 to 255 fits 1 to 256 channels).
Data format					3 bits for data format, 1 bit reserved & 4 bits for serial type.
Stream Name::	String				16 char name (ASCII)
Frame Counter					32 bits unsigned integer growing counter

Serial Header: SR gives BPS

```
header.format_SR = bps_index;
```

Bit rate is given in bps for information only. But it can be used internally to limit the bandwidth of the stream and for example gives more priority to audio stream or RT MIDI stream. It can be set to ZERO if there is no particular bit rate.

Bit number	7	6	5	4	3	2	1	0
Bit Value	0	1	0					

```
#define VBAN_BPS_MAXNUMBER 25
```

```
static long VBAN_BPSList[VBAN_BPS_MAXNUMBER]=  
{0, 110, 150, 300, 600, 1200, 2400, 4800, 9600, 14400,  
19200, 31250, 38400, 57600, 115200, 128000, 230400, 250000, 256000, 460800,  
921600, 1000000, 1500000, 2000000, 3000000};
```

index	SR	Index	SR	index	SR
0	0 bps	7	4800 bps	14	115200 bps
1	110 bps	8	9600 bps	15	128000 bps
2	150 bps	9	14400 bps	16	230400 bps
3	300 bps	10	19200 bps	17	250000 bps
4	600 bps	11	31250 bps	18	256000 bps
5	1200 bps	12	38400 bps	19	460800 bps
6	2400 bps	13	57600 bps	20	921600 bps

index	SR	Index	SR	index	SR
21	1000000 bps	25	Undefined	29	Undefined
22	1500000 bps	26	Undefined	30	Undefined
23	2000000 bps	27	Undefined	31	Undefined
24	3000000 bps	28	Undefined		

Serial Header: channel ident:

```
header.format_nbc = channel ident;
```

Can be used to defined a sub channel (sub text channel) and then manage up to 256 different virtual pipes (ZERO by default).

Serial Header: nbs is not used

```
header.format_nbs = 0;
```

This field is not used for TEXT protocol.

Serial Header: format bit:

```
header.format_bit = index;
```

Data type used to store data in the packet (ZERO per default). The index is stored on 3 first bits. Bit 3 must be ZERO. Bits 4 to 7 gives additional mode.

Bit number	7	6	5	4	3	2	1	0
Bit Value	0	0	0	0	0			

index	Data type	Remark
0	8 bits data	0 to 255
1	Undefined	
2	Undefined	
3	Undefined	
4	Undefined	
5	Undefined	
6	Undefined	
7	Undefined	

```
#define VBAN_DATATYPE_BYTE8          0x00
```

Bit 4-7: SERIAL stream type:

Bit 4 to 7 of **format_bit** field are used to define TEXT format.

```
#define VBAN_TXT_ASCII                0x00
#define VBAN_TXT_UTF8                 0x10
#define VBAN_TXT_WCHAR                0x20
#define VBAN_TXT_UNDEFINED_3          0x30
#define VBAN_TXT_UNDEFINED_4          0x40
#define VBAN_TXT_UNDEFINED_5          0x50
#define VBAN_TXT_UNDEFINED_6          0x60
#define VBAN_TXT_UNDEFINED_7          0x70
```

```
#define VBAN_TXT_UNDEFINED_8      0x80
#define VBAN_TXT_UNDEFINED_9      0x90
#define VBAN_TXT_UNDEFINED_10     0xA0
#define VBAN_TXT_UNDEFINED_11     0xB0
#define VBAN_TXT_UNDEFINED_12     0xC0
#define VBAN_TXT_UNDEFINED_13     0xD0
#define VBAN_TXT_UNDEFINED_14     0xE0
#define VBAN_TXT_USER             0xF0
```

Header: Stream Name:

```
header.streamname = szName;
```

The stream name, containing up to 16 ASCII char, is made to identify the stream. This name can be possibly defined by user.

An incoming VBAN stream must be identified by its name (and possibly by its IP from). For TEXT Stream, it's up to the receiver to identify the stream strictly with IP and name or just by name... It can be interesting to be able to manage VBAN TEXT stream by its name only, because allowing multi remotes system (the ability for the receiver to be controlled by multiple devices, sending different textual commands).

Header: Frame Counter

```
header.nuFrame = i++;
```

This unsigned 32bits value is there to give a simple frame stamp. For each packet sent in the same stream, just increase this number. This is made for the client application (receiver) to detect possible problem: missing frame, double frame, bad frame order etc...

Implementation Details

Voicemeeter or MacroButtons application use 256000 kbps UTF8 TEXT to manage Command stream (without multi packet management): a single complete TEXT Message must be less than 1436 BYTES.

HEADER: 'V', 'B', 'A', 'N', 0x52, 0x00, 0x00, 0x10, "Command1", ...

VBAN SUB PROTOCOL SERVICE

**This section is preliminary specification
partially implemented**

VBAN sub protocol: SERVICE

VBAN Packet header can be used to send service request. For example a specific PING packet to identify VBAN device on the network:

```
#define VBAN_PROTOCOL_SERVICE    0x60
```

Some members of the header are consequently used in different way to describe the SERIAL stream.

Composition of the VBAN 28 Bytes header for Service packet:

FOURC::	V	B	A	N	4 bytes header
sub protocol:	5 bits unused, 3 bits for sub protocol selection (011).				
Service type:	8 bits field to define the service type.				
Service:	8 bits field to define the service function.				
Additional info	Must be zero.				
Stream Name::	String				16 char name (ASCII)
Frame Counter					32 bits unsigned integer growing counter

Service Header:

```
header.format_SR = x60;
```

This field gives only the sub protocol SERVICE (0x60) on 3 last bit (5 first bits must be ZERO).

Bit number	7	6	5	4	3	2	1	0
Bit Value	0	1	1	0	0	0	0	0

Service Header: service type:

```
header.format_nbc = service type;
```

This field is used to define up to 256 different services. The first one is the IDENTIFICATION service = 0.

```
#define VBAN_SERVICE_IDENTIFICATION    0
#define VBAN_SERVICE_CHATUTF8         1
```

Service Header: service function

```
header.format_nbs = function;
```

This field is used to define 128 different functions per service and bit 7 is used to indicate that the request is a reply.

Bit number	7	6	5	4	3	2	1	0
Bit Value	0							

```
#define VBAN_SERVICE_FNCT_PING0          0
#define VBAN_SERVICE_FNCT_REPLY        0x80
```

Service Header: format bit:

```
header.format_bit = 0;
```

Not used, must be ZERO

Service Header: Stream Name:

```
header.streamname = szName;
```

The stream name, is not used and can optionally be used to label the service function. e.g: VBAN SPOT PING.

Service Header: Frame Counter / request ident.

```
header.nuFrame = i++;
```

This unsigned 32bits value must be a growing number to give a unique ident to the service request. This frame number will be used for the reply to identify the transaction (REQUEST - REPLY). In other word, the reply will have to use the same frame number of the request to let the server associates the received request to the right sent request.

VBAN PING0 DATA STRUCTURE

```
#ifndef _WINDOWS

#pragma pack(1)

struct tagVBAN_PING0
{
    VBT_DWORD    bitType;           /* VBAN device type */
    VBT_DWORD    bitfeature;        /* VBAN bit feature */
    VBT_DWORD    bitfeatureEx;      /* VBAN extra bit feature */
    VBT_DWORD    PreferredRate;     /* VBAN Preferred sample rate */
    VBT_DWORD    MinRate;           /* VBAN Min samplerate supported */
    VBT_DWORD    MaxRate;           /* VBAN Max Samplerate supported */
    VBT_DWORD    color_rgb;         /* user color RGB(r,g,b) */
    VBT_BYTE     nVersion[4];       /* App version 4 bytes number */

    char         GPS_Position[8];    /* Device position */
    char         USER_Position[8];   /* Device position defined by a user process */
    char         LangCode_ascii[8];  /* main language used by user FR, EN, etc.. */
    char         reserved_ascii[8];  /* unused : must be ZERO */

    char         reservedEx[64];     /* unused : must be ZERO */
    char         reservedEx2[36];    /* unused : must be ZERO */

    char         DeviceName_ascii[64]; /* Device Name (physical device) */
    char         ManufacturerName_ascii[64]; /* Manufacturer Name */
    char         ApplicationName_ascii[64]; /* Application Name */
    char         reservedlong_ascii[64]; /* unused must be zero */
    char         UserName_utf8[128];  /* User Name */
    char         UserComment_utf8[128]; /* User Comment/ Mood/ Remark/ message */
};

#pragma pack()

#endif

#if defined(__APPLE__) || defined(__ANDROID__)

struct tagVBAN_PING0
{
    uint32_t     bitType;           /* VBAN device type */
    uint32_t     bitfeature;        /* VBAN bit feature */
    uint32_t     bitfeatureEx;      /* VBAN extra bit feature */
    uint32_t     PreferredRate;     /* VBAN Preferred sample rate */
    uint32_t     MinRate;           /* VBAN Min samplerate supported */
    uint32_t     MaxRate;           /* VBAN Max Samplerate supported */
    uint32_t     reserved;          /* reserved, must be zero */
    uint8_t      nVersion[4];       /* App version 4 bytes number */

    char         GPS_Position[8];    /* Device position */
    char         USER_Position[8];   /* Device position defined by a user process */
    char         LangCode_ascii[8];  /* main language used by user FR, EN, etc.. */
    char         reserved_ascii[8];  /* unused : must be ZERO */

    char         reservedEx[64];     /* unused : must be ZERO */
    char         reservedEx2[36];    /* unused : must be ZERO */

    char         DeviceName_ascii[64]; /* Device Name (physical device) */
    char         ManufacturerName_ascii[64]; /* Manufacturer Name */
    char         ApplicationName_ascii[64]; /* Application Name */
    char         reservedlong_ascii[64]; /* unused must be zero */
    char         UserName_utf8[128];  /* User Name */
    char         UserComment_utf8[128]; /* User Comment/ Mood/ Remark/ message */
} __attribute__((packed));

#endif
```

Application type

```
#define VBANPING_TYPE_RECEPTOR      0x00000001 // Simple receptor
#define VBANPING_TYPE_TRANSMITTER     0x00000002 // Simple Transmitter
#define VBANPING_TYPE_RECEPTORSPOT  0x00000004 // SPOT receptor (able to receive several
streams)
#define VBANPING_TYPE_TRANSMITTERSPOT 0x00000008 // SPOT transmitter (able to send several
streams)

#define VBANPING_TYPE_VIRTUALDEVICE   0x00000010 // Virtual Device
#define VBANPING_TYPE_VIRTUALMIXER    0x00000020 // Virtual Mixer
#define VBANPING_TYPE_MATRIX          0x00000040 // MATRIX
#define VBANPING_TYPE_DAW              0x00000080 // Workstation

#define VBANPING_TYPE_SERVER           0x01000000 // VBAN SERVER
```

Features (supported sub protocol)

```
#define VBANPING_FEATURE_AUDIO      0x00000001
#define VBANPING_FEATURE_AOIP      0x00000002
#define VBANPING_FEATURE_VOIP      0x00000004

#define VBANPING_FEATURE_SERIAL     0x00000100
#define VBANPING_FEATURE_MIDI       0x00000300

#define VBANPING_FEATURE_FRAME      0x00001000

#define VBANPING_FEATURE_TXT 0x00010000
```


AOIP

AUDIO OVER IP


AUDIO NETWORK CAPABILITIES

With T100 or T1000 network infra structure, it is possible to transport audio with a very small latency, basically less than one millisecond on T100 and less than 0.1 ms on T1000.

T100 : Max time to transport 1500 Bytes UDP Packet



T1000 : Max time to transport 1500 Bytes UDP Packet



Consequently, real time audio transport with the best latency or multi point synchronization is mainly pending on transmitter or receiver capabilities. The transmitter points should be able to feed the network with a minimal latency and a perfect time regularity. The receiver point should be able to process the audio packet as fast as it is received, with a constant processing time.

WARNING: network timing is also pending on wire length. Due to the 300.000 km second maximum speed of the light (electricity), additional latency must be added for long distance: 1ms for 300 km, 1us for 300 meters (not significant for usual local network of course).