

DBS

CONTRACTS LTD

How to **Add** the DBS App to your Device

Apple Devices


1. Launch the *Safari browser* on your Apple device and navigate to the website: ***www.dbsapp.com***

2. Tap the *Share Button* on the browser's toolbar - *that's the rectangle with an arrow pointing upwards*

3. Tap the *Add to Home Screen* icon in the share menu

4. You'll be prompted to name the shortcut before tapping the ***Add*** button in the top right

5. The app will then appear on your *devices wall* and launch on the click of the app icon



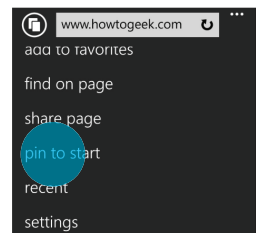
Windows Devices

1. Launch the *Internet Explorer* on your Windows device and navigate to the website: ***www.dbsapp.com***

2. Tap the *More* button the menu will appear

3. Tap the *Pin to Start* icon in the menu

4. A *Tile* added to your device for instant access



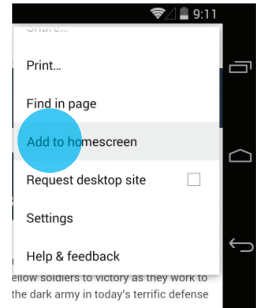
How to **Add** the DBS App to your Device

Android Devices

1. Launch *Chrome* for Android and open:
www.dbsapp.com

2. Tap the *menu* button and tap *Add to homescreen*

3. You'll be able to enter a *name for the shortcut*
and then *Chrome will add it to your home screen*



Help & Assistance with DBS

For any further *information* please call the office on **01622 715 919**

