



1/01/2016

30/06/2017

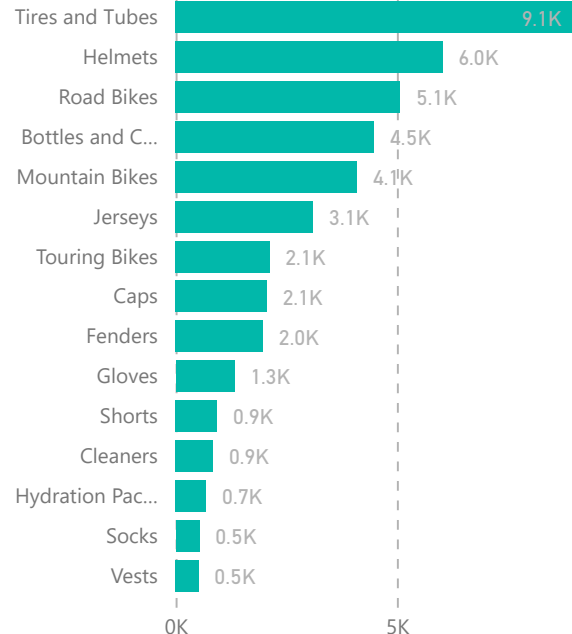
### Total Orders by Category

Accessories

Bikes

Clothing

### Total Orders by Subcategory



ProductName	Total Orders	Return Rate
Water Bottle - 30 oz.	3,983	1.95%
Patch Kit/8 Patches	2,952	1.61%
Mountain Tire Tube	2,846	1.64%
Road Tire Tube	2,173	1.55%
Sport-100 Helmet, Red	2,099	3.33%
AWC Logo Cap	2,062	1.11%
Sport-100 Helmet, Blue	1,995	3.31%
Fender Set - Mountain	1,975	1.36%
Sport-100 Helmet, Black	1,940	2.68%
Mountain Bottle Cage	1,896	2.02%
Road Bottle Cage	1,668	1.68%
Touring Tire Tube	1,364	1.64%
HL Mountain Tire	1,305	3.75%
ML Mountain Tire	1,059	1.32%
LL Road Tire	957	2.26%
ML Road Tire	868	1.51%
Touring Tire	863	1.22%
Bike Wash - Dissolver	850	1.47%
HL Road Tire	795	3.52%
LL Mountain Tire	788	2.50%
Hydration Pack - 70 oz.	695	3.60%
Mountain-200 Black, 46	528	3.22%
Mountain-200 Black, 42	524	3.63%
Mountain-200 Silver, 38	522	2.30%
Mountain-200 Silver, 46	521	2.11%
Mountain-200 Black, 38	519	2.89%
Mountain-200 Silver, 42	483	2.48%
Half-Finger Gloves, M	465	1.74%
Half-Finger Gloves, S	453	1.69%
Long-Sleeve Logo Jersey, L	424	2.51%
Total	22,534	2.14%

View Product Detail

Monthly Revenue

\$1.83M✓

Goal: 1.77M (+3.31%)

Monthly Orders

2,146!

Goal: 2165 (-0.88%)

Monthly Returns

166✓

Goal: 169 (+1.78%)

Top Product (Orders)

Water Bottle - 30 oz.

Top Product (Profit)

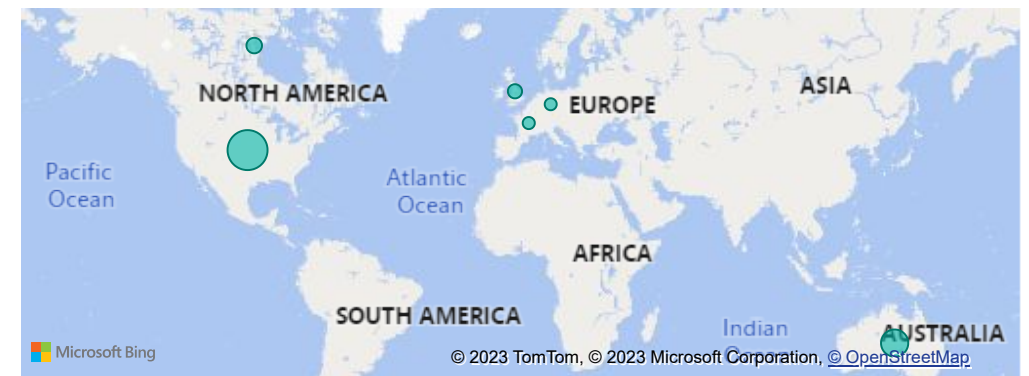
Mountain-200 Black, 46

Select all

Europe

North America

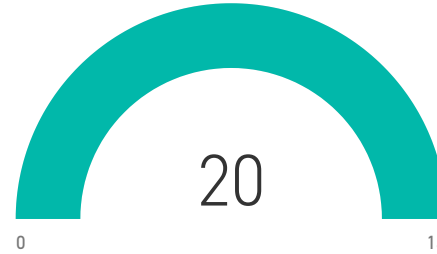
Pacific






## Touring-1000 Yellow, 50

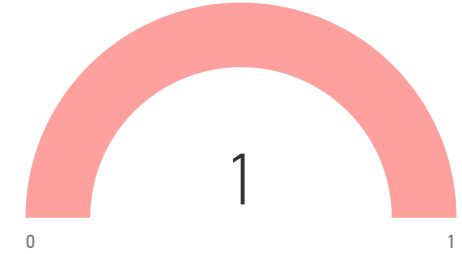
Current Month Orders vs. Target



Current Month Revenue vs. Target



Current Month Returns vs. Prev Month




Price Adjustment (...)

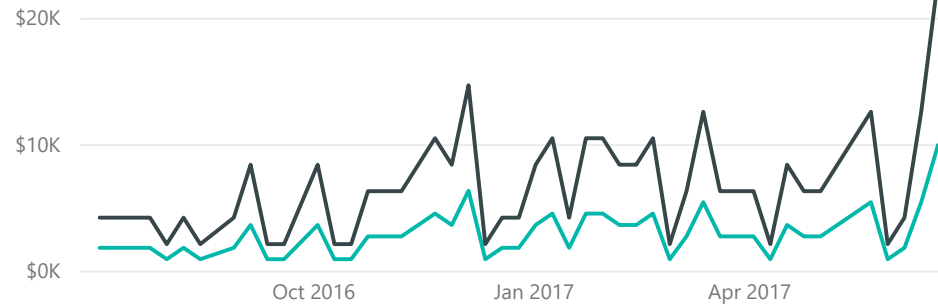
Weekly Profit

0.50

● Total Profit ● Adjusted Profit



\$2,384.07  
Avg Retail Price  
\$3,576.11  
Adjusted Price



Weekly Profit

\$10K

\$5K

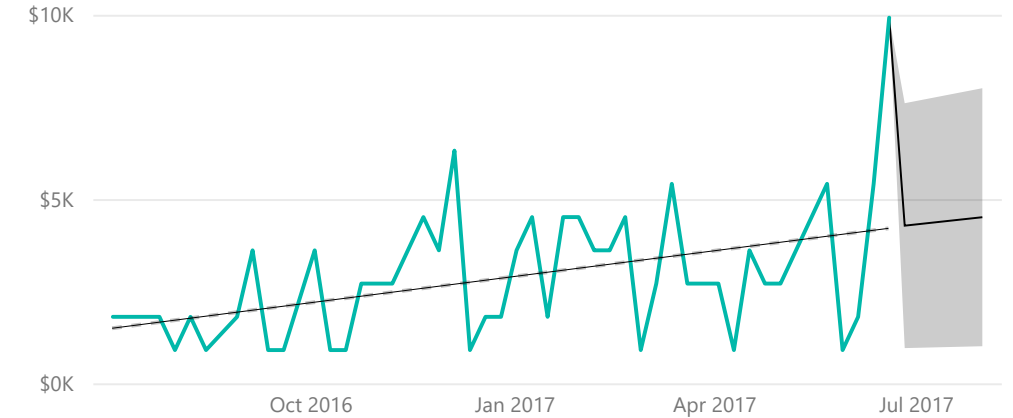
\$0K

Oct 2016

Jan 2017

Apr 2017

Jul 2017



Weekly Return Volume

2

1

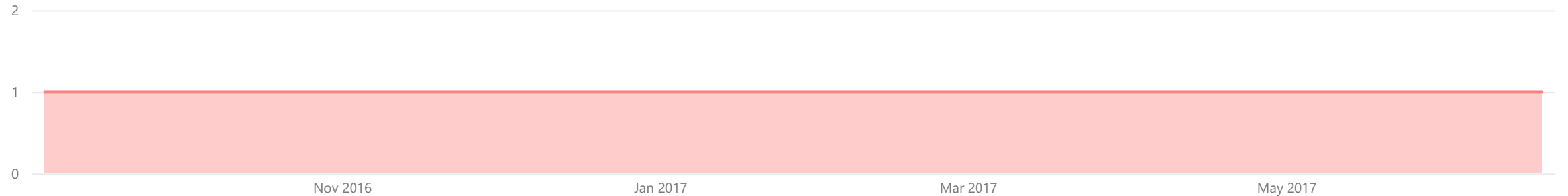
0

Nov 2016

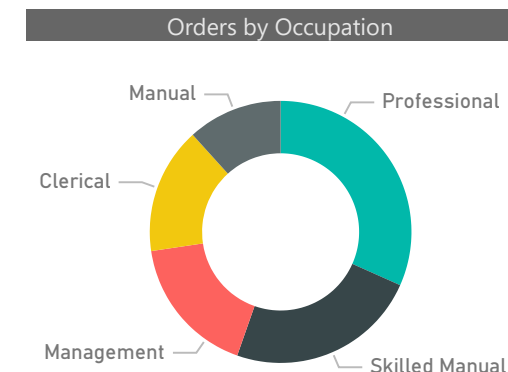
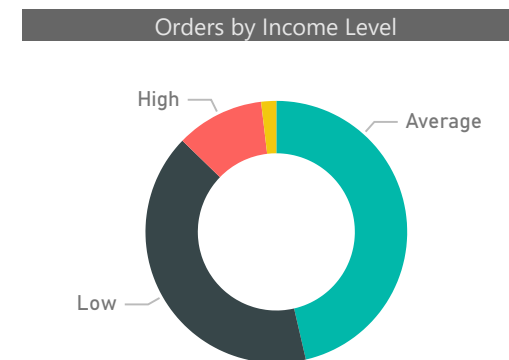
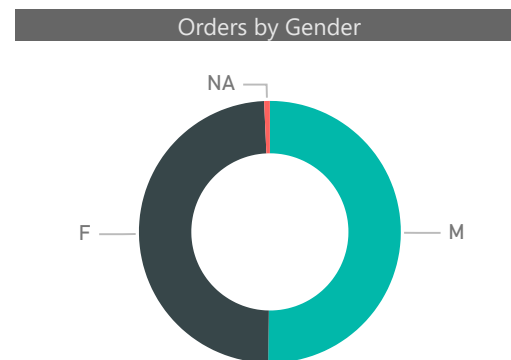
Jan 2017

Mar 2017

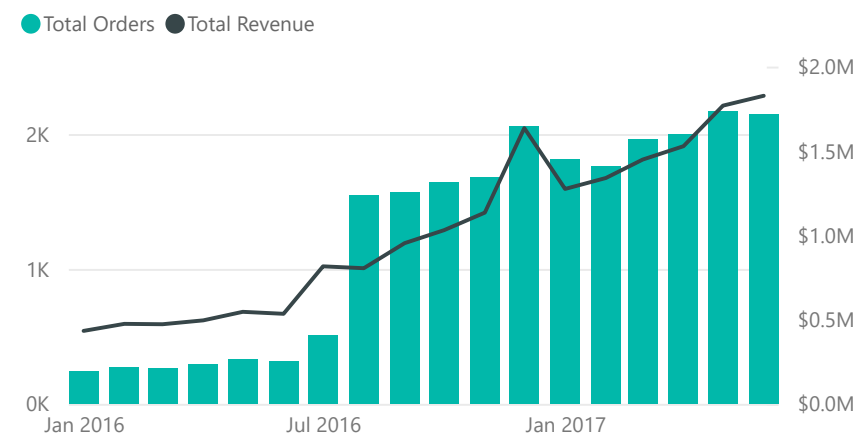
May 2017



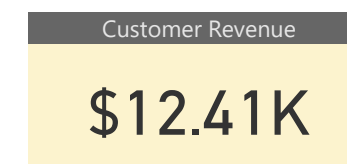
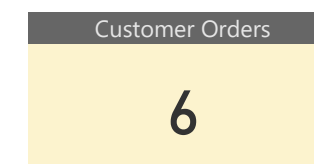
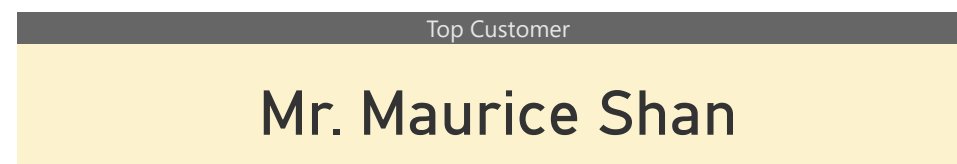
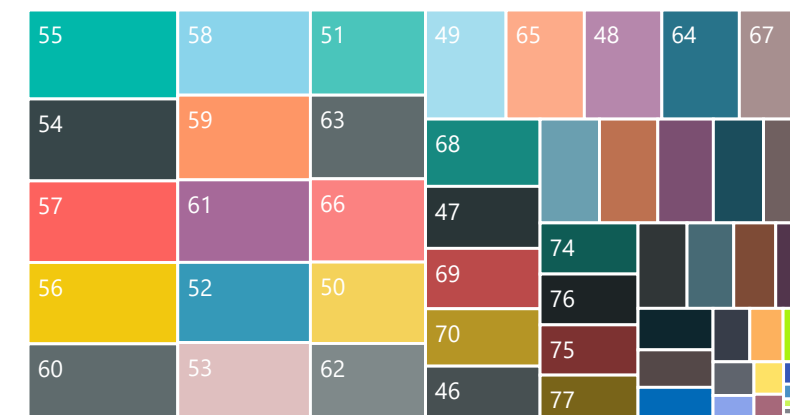
FullName	Total Orders	Total Revenue
Mr. Maurice Shan	6	\$12,407.95
Mrs. Janet Munoz	6	\$12,015.39
Mrs. Lisa Cai	7	\$11,330.44
Mrs. Lacey Zheng	7	\$11,085.74
Mr. Jordan Turner	7	\$11,022.38
Mr. Larry Munoz	7	\$10,852.04
Mrs. Ariana Gray	6	\$10,391.42
Mr. Marco Lopez	6	\$10,289.68
Mr. Franklin Xu	5	\$10,164.34
Mrs. Margaret He	4	\$9,266.74
Mrs. Kaitlyn Henderson	4	\$9,258.92
Mrs. Nichole Nara	4	\$9,234.66
Mr. Randall Dominguez	4	\$9,210.36
Mrs. Rosa Hu	4	\$9,201.20
Adriana Gonzalez	4	\$9,195.69
Mrs. Dominique Prasad	6	\$9,180.93
Mrs. Brandi Gill	4	\$9,166.18
Mr. Brad She	4	\$9,161.01
Mr. Francisco Sara	4	\$9,125.54
Mr. Kevin Coleman	4	\$7,750.53
Mr. Johnathan Suri	4	\$7,721.33
Mrs. Crystal Zeng	4	\$7,706.81
Mrs. Felicia Blanco	4	\$7,669.66
Mrs. Jill Suarez	4	\$7,652.61
Mr. Preston Raman	4	\$7,599.49
Mr. Willie Xu	4	\$7,353.55
Mrs. Abby Subram	4	\$7,308.39
Mr. Lance Blanco	4	\$7,207.07
Mrs. Audrey Blanco	4	\$7,139.17
Mr. Ricky Navarro	3	\$7,119.63
Mr. Eddie Dominguez	3	\$7,044.38
Mrs. Molly Madan	3	\$7,043.25
Mr. Jarrod Mehta	3	\$7,038.37
Ms. Susan Zhou	3	\$7,027.98
Mr. Brent Zhang	3	\$7,018.99
Ms. Alyssa Bradley	3	\$7,018.84
Mrs. Cheryl Jiménez	3	\$7,009.84
<b>Total</b>	<b>353</b>	<b>\$751,130.39</b>



Orders & Revenue by Month



Total Orders by Current Age



Executive Summary →