











**Filters**

region	All
market	All
division	All

Top 10 Products
 All values in USD

Products	2020	2021	21 vs 20
AQ Electron 4 3600 Desktop Processor	3.0M	19.4M	 641.3%
AQ GT 21	0.8M	4.4M	 561.1%
AQ Home Allin1	0.7M	5.2M	 769.0%
AQ LION x1	0.0M	0.8M	 1719.5%
AQ LION x2	0.1M	0.9M	 1768.9%
AQ LION x3	0.1M	1.2M	 1792.3%
AQ Mx NB	0.0M	1.4M	 5723.5%
AQ Pen Drive DRC	0.6M	3.8M	 587.7%
AQ Smash 2	0.4M	11.2M	 2589.5%
AQ Zion Saga	0.7M	3.6M	 528.5%
Grand Total	6.4M	52.0M	808.0%

