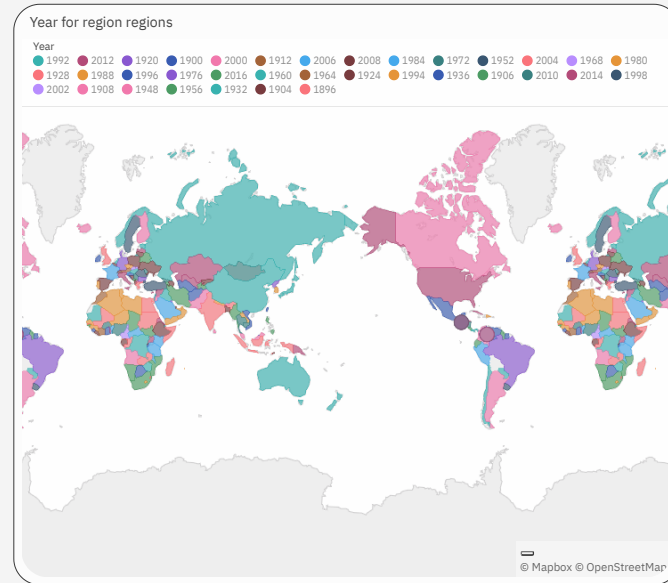


# **OLYMPIC SPORTS**

STORY

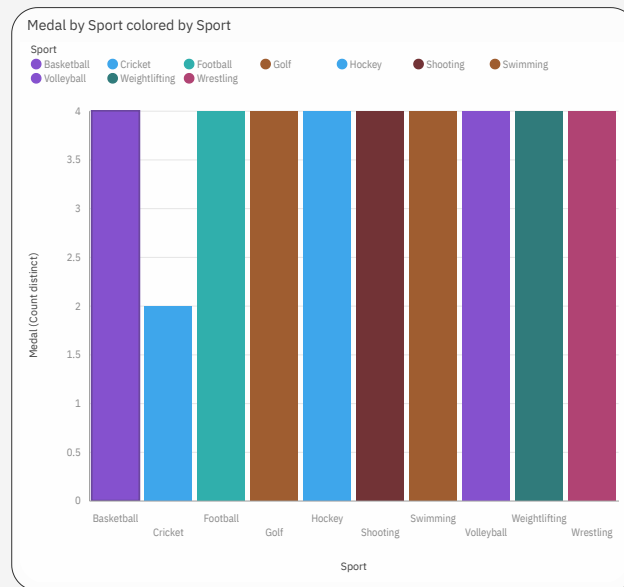
# MAP

- The total number of results for Year, across all regions, is almost 271 thousand.




# STACKED COLUMN CHART

- From 1904 to 1906, Football's Medal increased by 33%.
- Swimming is the most frequently occurring category of Sport with a count of 23,195 items with Medal values (35.1 % of the total).
- The overall number of results for Medal is over 66 thousand.



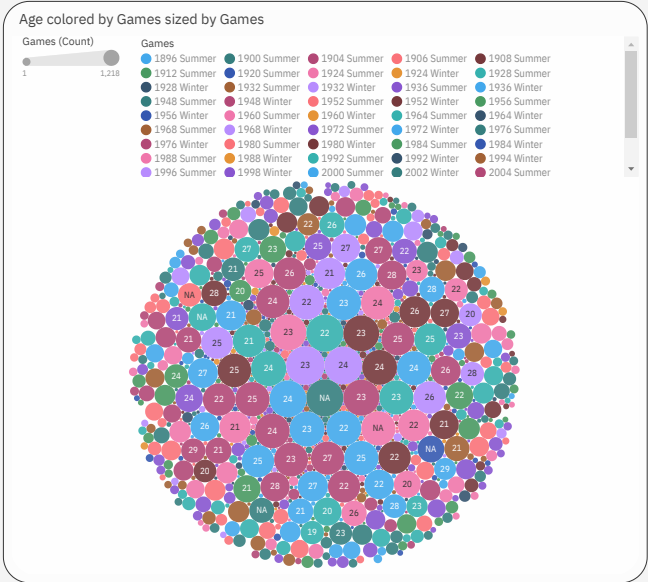
# WORD CLOUD

- Medal Bronze has the highest Team due to Age 26.
- Gold has a Team of 114 for Age 25.
- Age 25 has the highest Team at 330, out of which Medal Gold contributed the most at 114.
- From 1896 to 1900, NA's Team increased by 975%.
- From 1998 to 2000, Bronze's Team increased by 221%.
- Gold (33.6 %) and Bronze (33.4 %) are the most frequently occurring categories of Medal with a combined count of 26,667 items with Team values (67 % of the total).
- The overall number of results for Team is nearly 40 thousand.



## PACKED BUBBLE CHART

- 23 (8.1 %), 24 (8 %), 22 (7.7 %), 25 (7.3 %), and 21 (7.1 %) are the most frequently occurring categories of Age with a combined count of 103,280 items with Games values (38.1 % of the total)
- 2000 Summer (5.1 %), 1996 Summer (5.1 %), 2016 Summer (5 %), 2008 Summer (5 %), and 2004 Summer (5 %) are the most frequently occurring categories of Games with a combined count of 68,334 items with Games values (25.2 % of the total) .
- The total number of results for Games, across all ages, is over 271 thousand.



# LINE GRAPH

- Football Men's Football is the most frequently occurring category of Event with a count of 5733 items with Sex values (2.1 % of the total).
- M is the most frequently occurring category of Sex with a count of 196,594 items with Sex values (72.5 % of the total).
- The total number of results for Sex, across all events, is over 271 thousand.

