


Headcount by Job Title

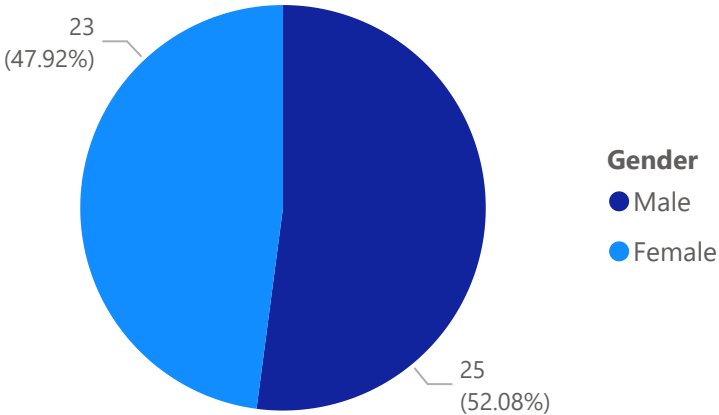
Job Title



0 5 10 15 20

Headcount

Headcount by Gender

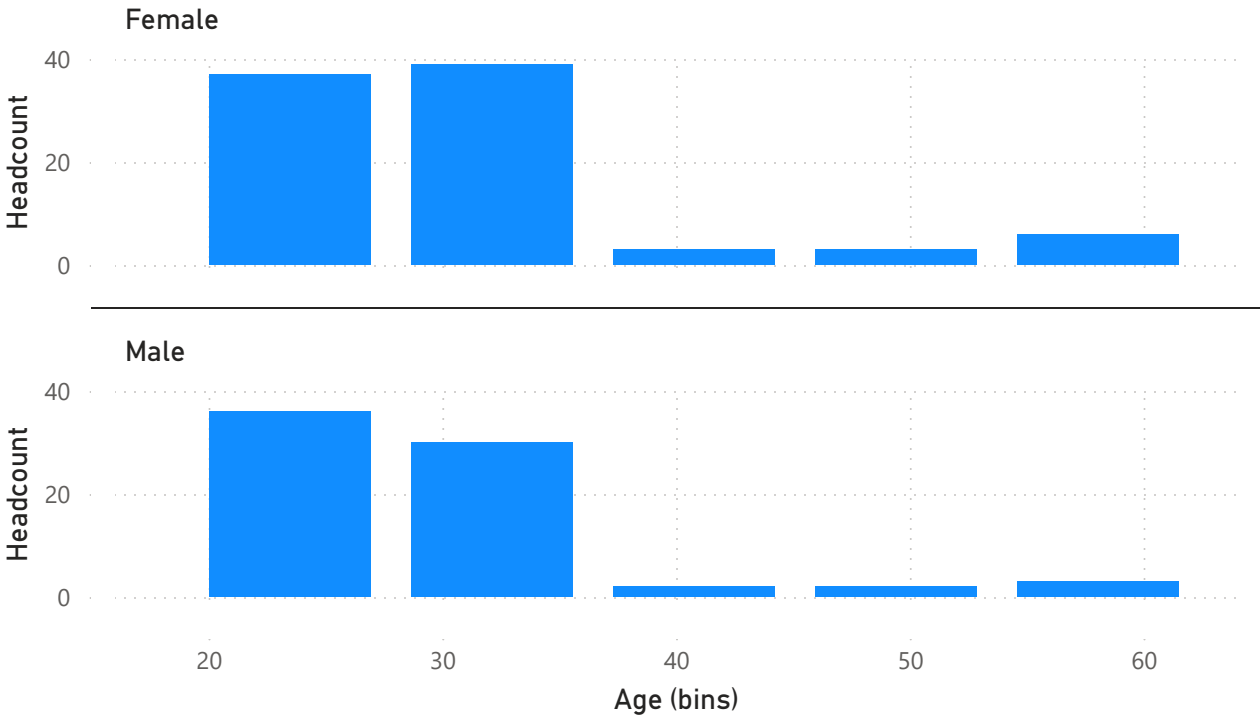


Job Title

- ☐ Chocolatier
- ☒ Marketing Manager
- ☐ Marketing Specialist
- ☒ Packaging Associate
- ☐ Product Manager
- ☐ Production Operator
- ☐ Quality Control
- ☒ Research Analyst
- ☐ Research Scientist
- ☐ Sales Representative

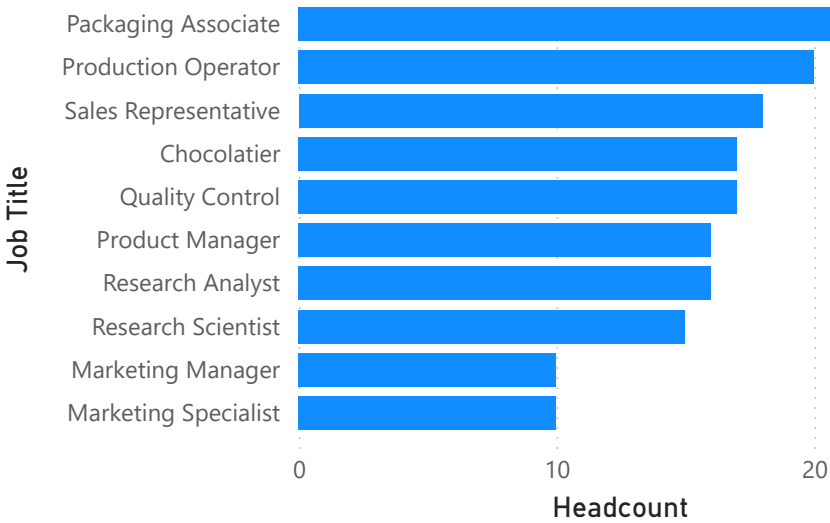


Headcount by Age (bins) and Gender



Job Title	Avg Salary	Headcount	Max_Sal	Min_Sal
Chocolatier	\$52,176.47	17	\$54,900	\$51,000
Marketing Manager	\$73,530.00	10	\$74,900	\$70,800
Marketing Specialist	\$62,170.00	10	\$63,600	\$60,700
Packaging Associate	\$33,409.09	22	\$36,200	\$28,900
Product Manager	\$82,825.00	16	\$85,000	\$80,700
Production Operator	\$37,500.00	20	\$39,800	\$33,000
Quality Control	\$43,135.29	17	\$45,000	\$41,500
Research Analyst	\$57,812.50	16	\$60,000	\$55,600
Research Scientist	\$77,566.67	15	\$79,300	\$76,100
Sales Representative	\$47,511.11	18	\$49,800	\$45,500
Total	\$54,231.06	161	\$85,000	\$28,900

Headcount by Job Title

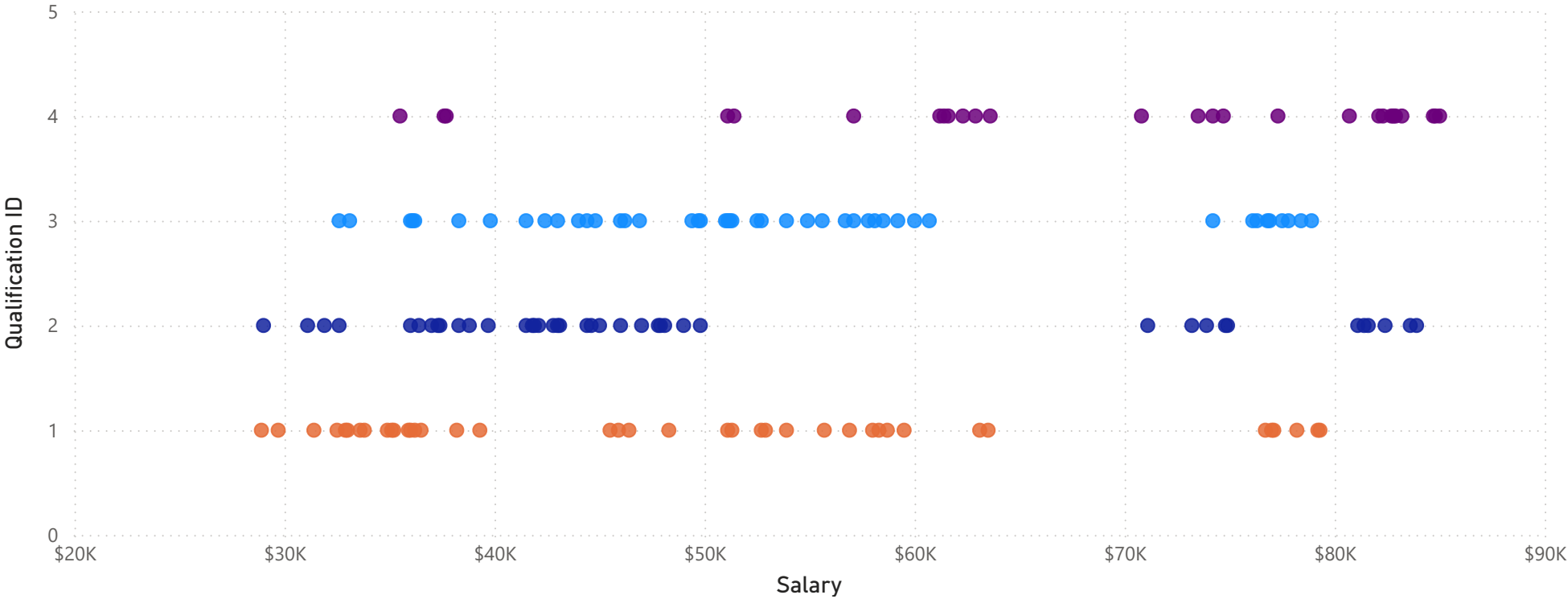


Emp ID	Name	Gender	Sum of Salary
AC0121	Aarav Verma	Male	\$85,000
AC0073	Shayne Stegel	Male	\$84,700
AC0052	Ambros Murthwaite	Female	\$84,800

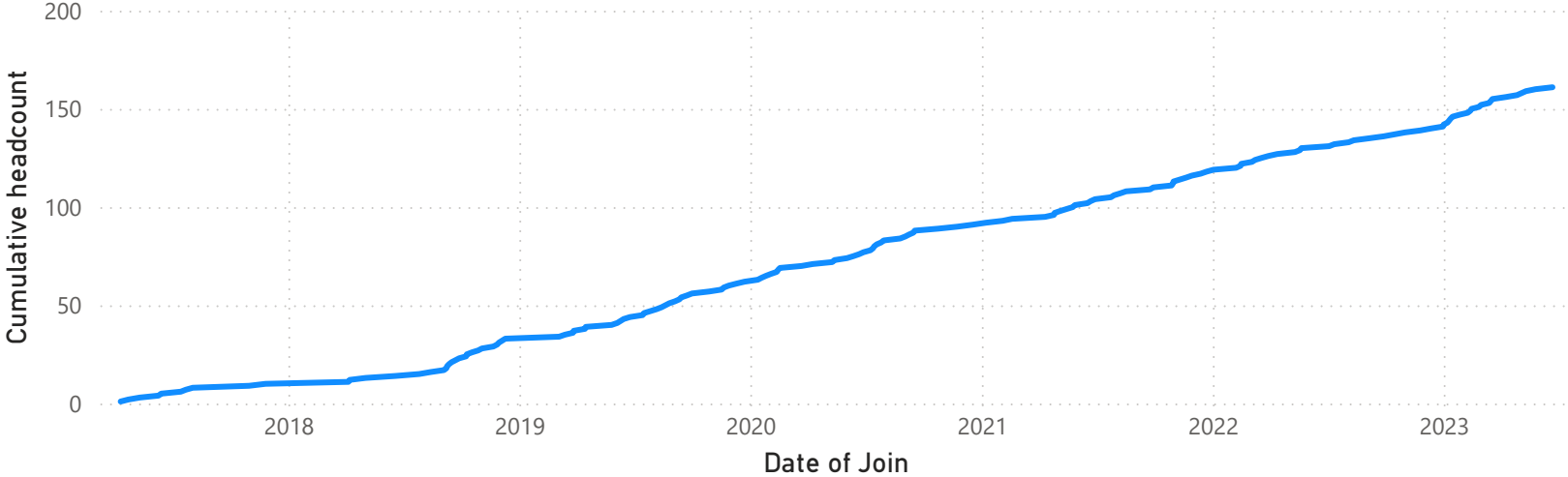
Emp ID	Name	Gender	Sum of Salary
AC0054	Allene Gobbet	Male	\$29,000
AC0044	Virginia McConville	Male	\$29,700
AC0011	Husein Augar	Male	\$28,900

Qualification, Salary and Qualification ID

Qualification ● Bachelor's Degree ● Diploma ● High School Diploma ● Master's Degree



Cumulative headcount by Date of Join



First Characters

- ☐ A
- ☐ B
- ☐ C
- ☐ D
- ☐ E
- ☐ F
- ☐ G
- ☐ H
- ☐ I

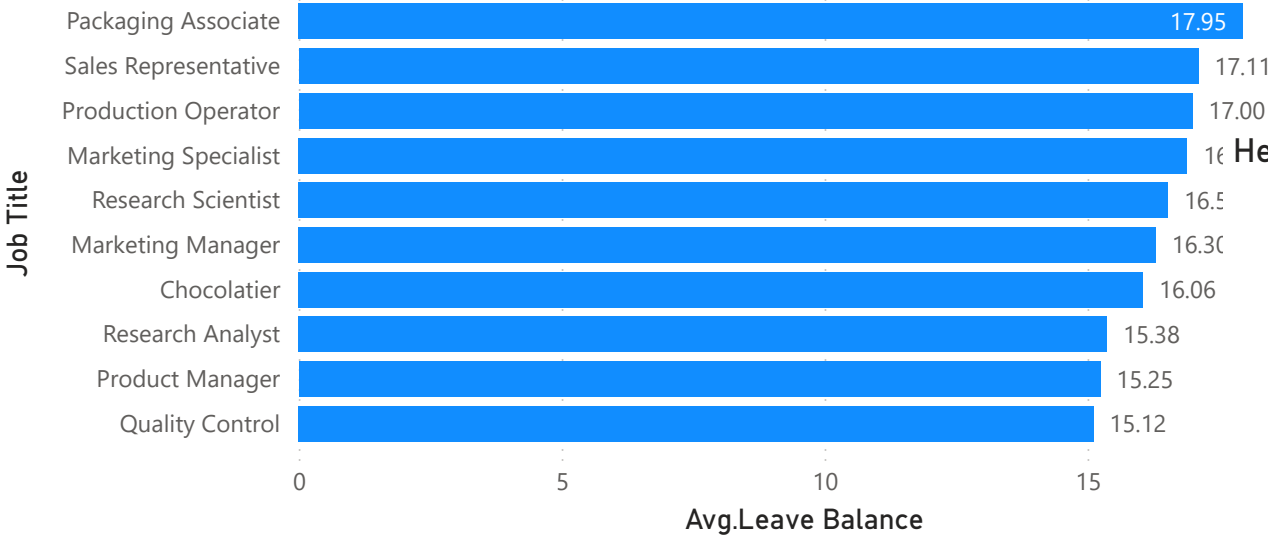


Emp ID	Name	Job Title	Sum of Salary	
AC0024	Roddy Speechley	Sales Representative		\$46,200
AC0126	Rhea Bhatia	Quality Control		\$45,000
AC0108	Rhea Saxena	Quality Control		\$44,600
AC0099	Reyansh Iyer	Quality Control		\$44,400
AC0153	Reyansh Rana	Quality Control		\$44,000
AC0117	Reyansh Malhotra	Quality Control		\$43,000
AC0135	Reyansh Rana	Quality Control		\$42,400
AC0144	Rhea Malhotra	Quality Control		\$41,800
AC0017	Rafaelita Blaksland	Quality Control		\$41,500
Total				\$392,900

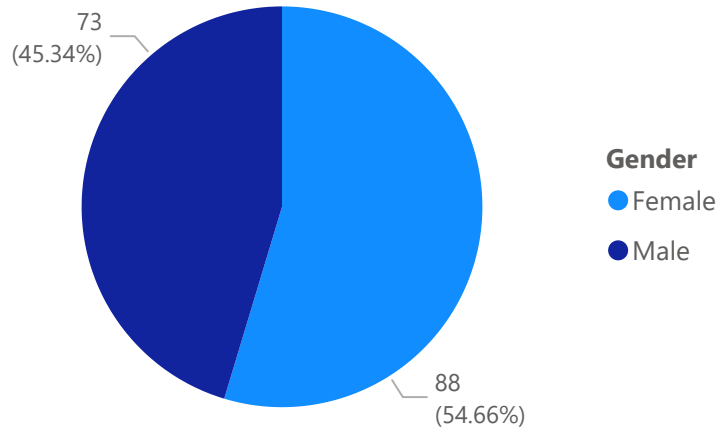
9

Headcount

Avg.Leave Balance and LBL over 20 days by Job Title



Headcount by Gender





Headcount

161

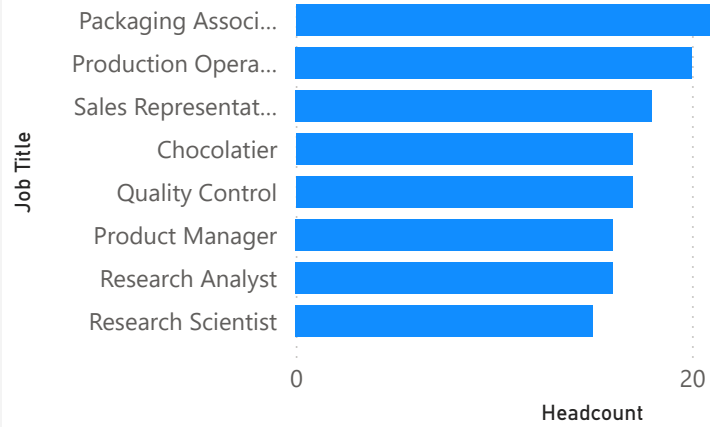
Avg Salary

\$5...

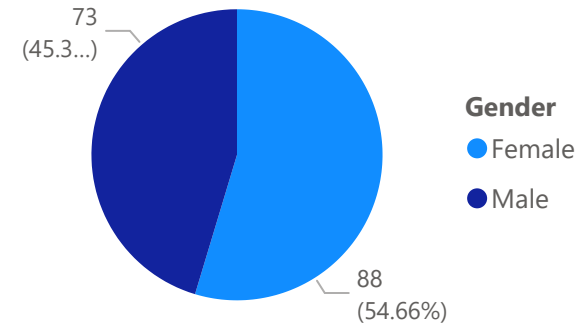
Avg.Leave...

16....

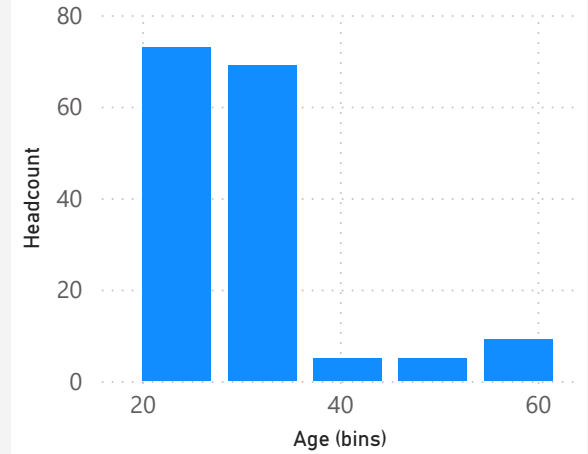
Designations



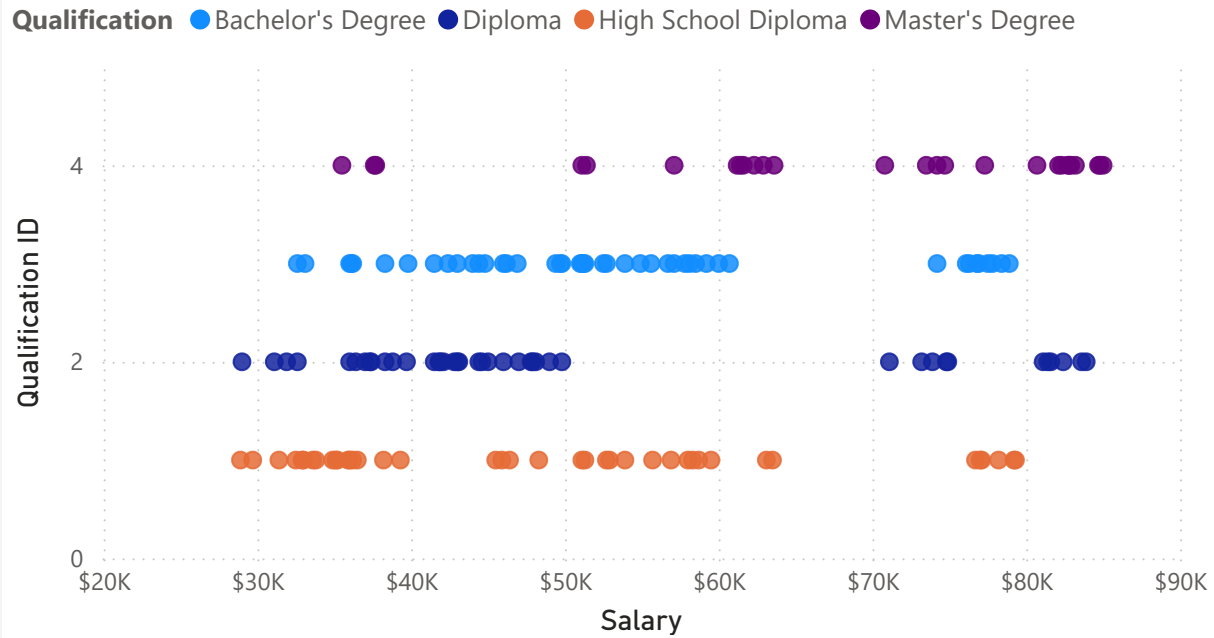
Gender



Age Distribution by Gender



Salary Vs Staff Qualification



Cumulative Headcount as per doj

