

Coffee Shop Sales

698.50K
Total Sales

149K
Total Footfall

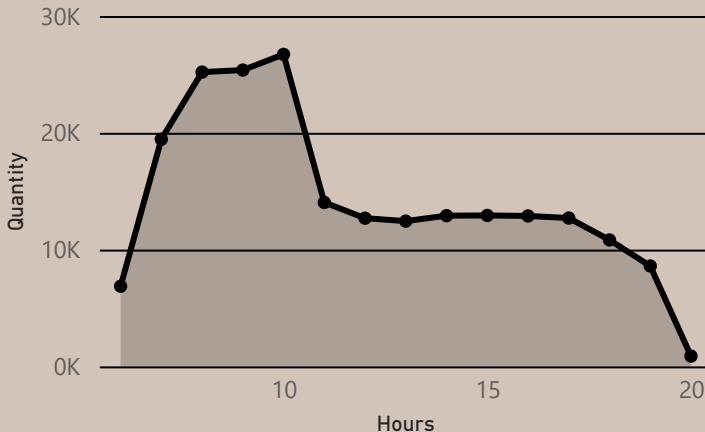
4.68
Avg Bill/Person

1.44
Avg Order/Person

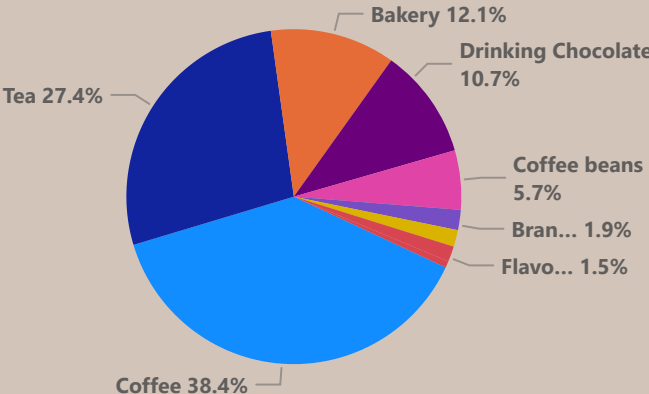
Months

- ☐ Select all
- ☐ January
- ☐ February
- ☐ March
- ☐ April
- ☐ May
- ☐ June

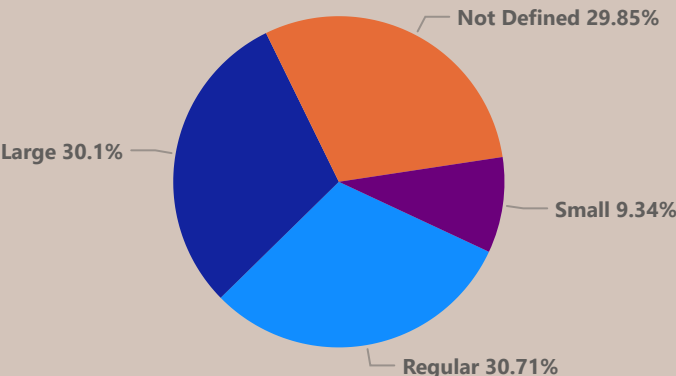
Quantity Ordered Based on Hours



Categories % Distribution Based on Sales



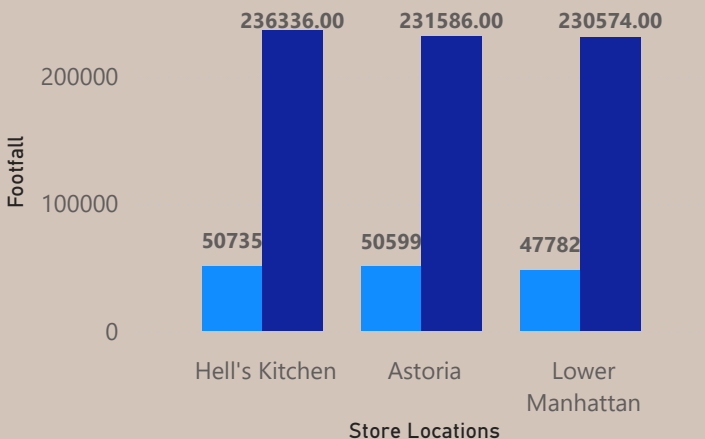
%Size Distribution Based on Orders



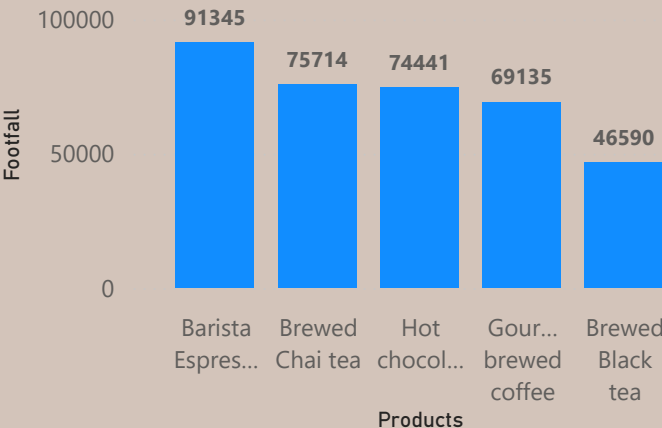
Days

- ☐ Select all
- ☐ Sunday
- ☐ Monday
- ☐ Tuesday
- ☐ Wednesday
- ☐ Thursday
- ☐ Friday

Footfall and Sales over various Store Locations



Top 5 Products Based on Sales



Order on Weekdays

