

Credit Card Transaction Report

Revenue

55M

Tital Interst

8M

T Amount

45M

T Count

656K

Q4

Q3

Q2

Q1

week_start_date

All

F

M

Silver

Blue

Gold

Platinum

Med

low

High

card_category	Sum of Revenue	Sum of total_trans_amt	Sum of interest_earned
---------------	----------------	------------------------	------------------------

Blue	46139398	36957875	6495888
------	----------	----------	---------

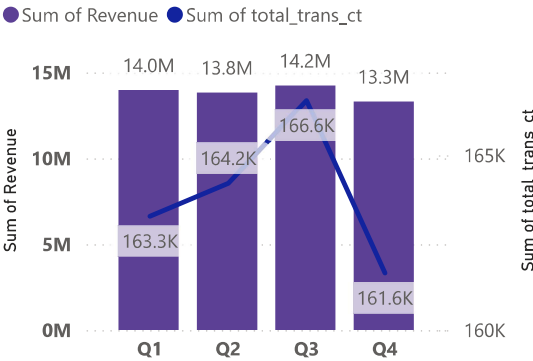
Gold	2454072	2024078	373784
------	---------	---------	--------

Platinum	1135608	953314	161629
----------	---------	--------	--------

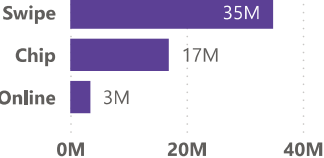
Silver	5586332	4586746	812081
--------	---------	---------	--------

Total	55315410	44522013	7843382
-------	----------	----------	---------

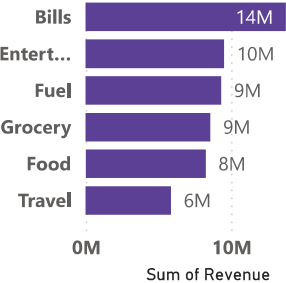
Sum of Revenue and Sum of total_trans_ct by qtr



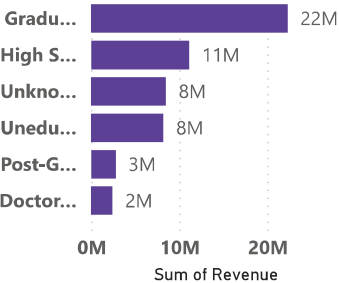
Revenue by use_chip



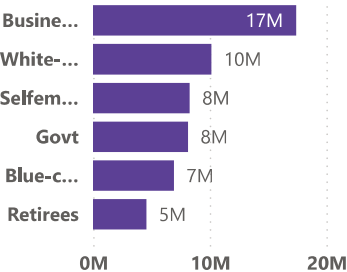
Revenue by exp_type



Revenue by education_level



Revenue by customer_job



Revenue by card_category

