

Year, Quarter, Month, Day

All

hotel

All

country

All

\$35.99M

Sum of Revenue

\$106.3...

Average of adr

331.94K

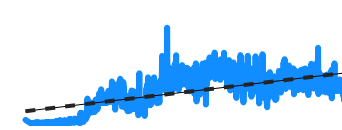
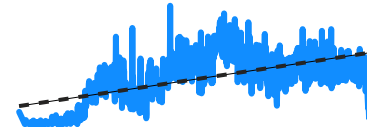
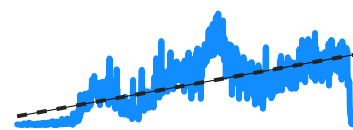
Total_Nights

25.94%


Average of Discount

7.53K

Sum of required_car_parking_spaces

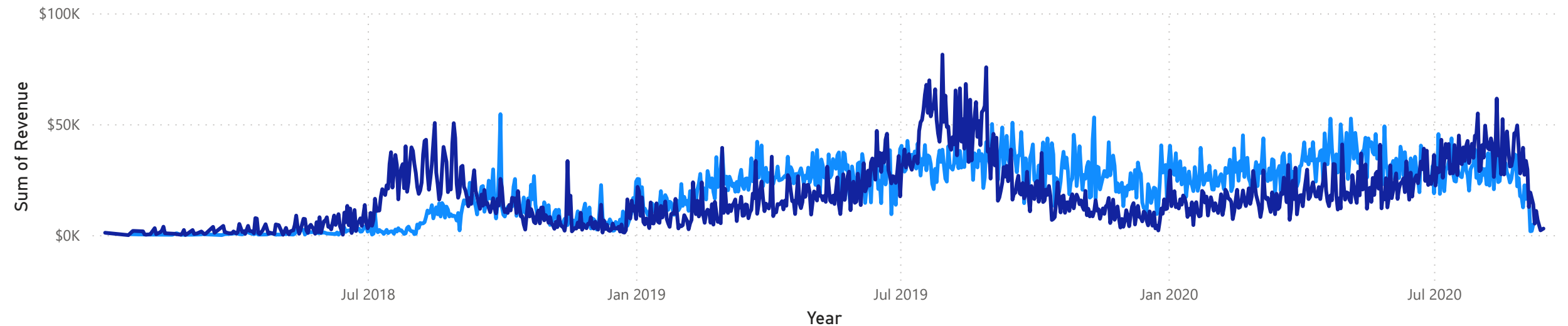


Sum of r...



Sum of Revenue by Year, Quarter, Month, Day and hotel

hotel ● City Hotel ● Resort Hotel



Year	Sum of Revenue	Sum of required_car_parking_spaces	Parking_percentage
2014	\$2,758.0000000000001	0.00	0.00%
2018	\$49,45,044.359999943	1,283.00	2.49%
2019	\$1,76,65,662.3100008	4,001.00	2.34%
2020	\$1,33,79,606.98000004	2,248.00	2.05%
Total	\$3,59,93,071.65000078	7,532.00	2.27%

Sum of Revenue by hotel

