



Avg Age

37

Attrition

0

Avg Salary

6.5K

Avg Years

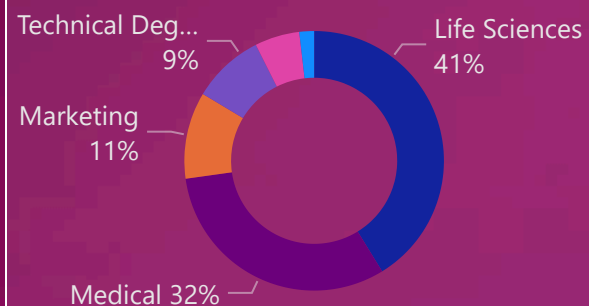
7.0

Gender

Count of AttritionCount by Gender



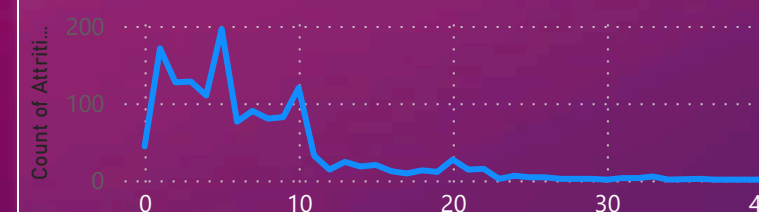
Attrition by Education



JobRole	1	2	3	4	Total
Healthcare Representative	26	19	43	43	131
Human Resources	10	16	13	13	52
Laboratory Technician	56	48	75	80	259
Manager	21	21	27	33	102
Manufacturing Director	26	32	49	38	145
Research Director	15	16	27	22	80
Research Scientist	54	53	90	95	292
Sales Executive	69	54	91	112	326
Total	289	280	442	459	1470

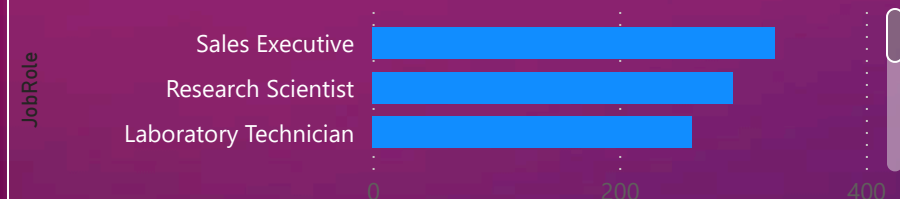
Attrition by Education

Count of AttritionCount by YearsAtCompany



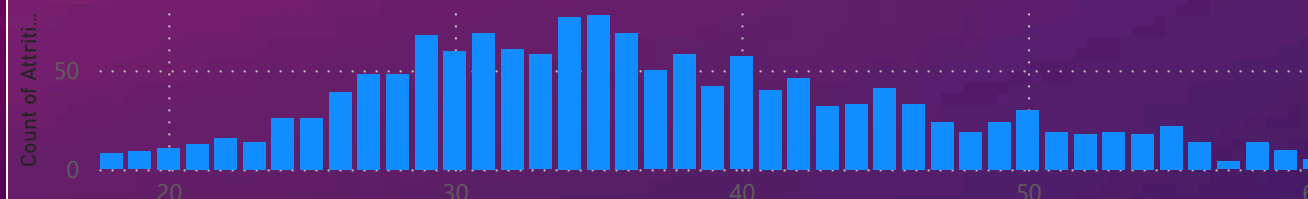
Sales

Count of AttritionCount by JobRole



AttritionCount

Count of AttritionCount by Age



Employee-Attrition