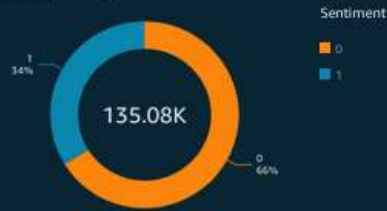


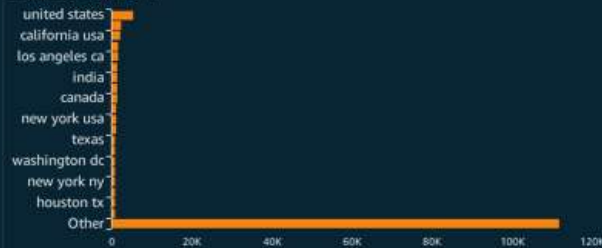
Count of Tweet by Sentiment

0 - Negative Sentiment
1 - Postive Sentiment



Count of Tweet by Location

SHOWING TOP 20 IN LOCATION



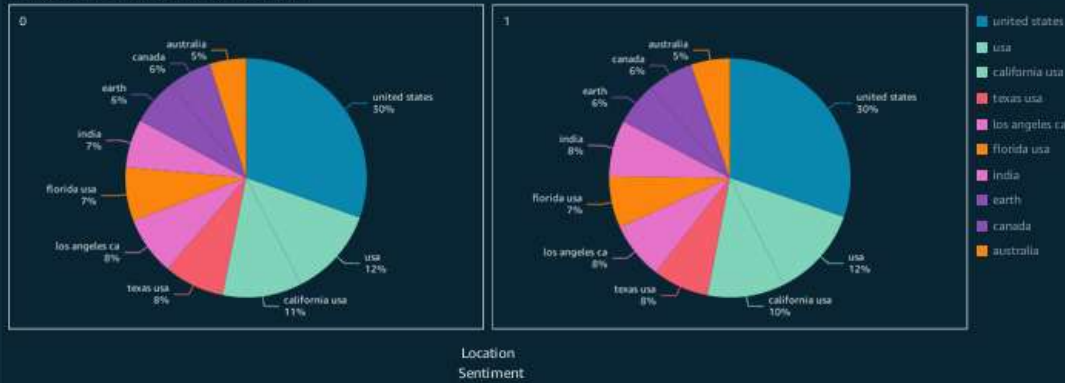
WordCloud of Twitter Screenshot by Followcount

SHOWING TOP 500 IN SCREENNAME



Distribution of Sentiment by Location

SHOWING BOTTOM 2 IN SENTIMENT AND TOP 10 IN LOCATION



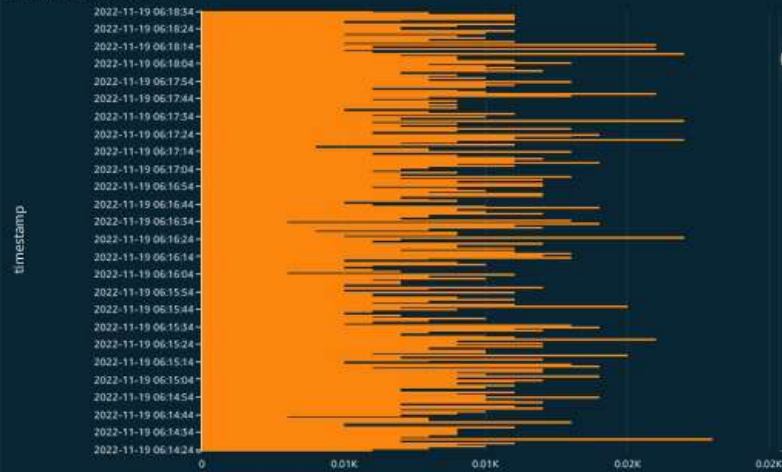
Wordcloud of Screenshot by Tweet (count)

SHOWING TOP 500 IN SCREENNAME



Count of Records by Timestamp

SHOWING TOP 3500 IN TIMESTAMP



Top 10 positive sentiment tweets



Top 10 negative sentiment tweets



Showing

sentiment

All