



Adobe Experience Platform Migration Accelerator

User Manual

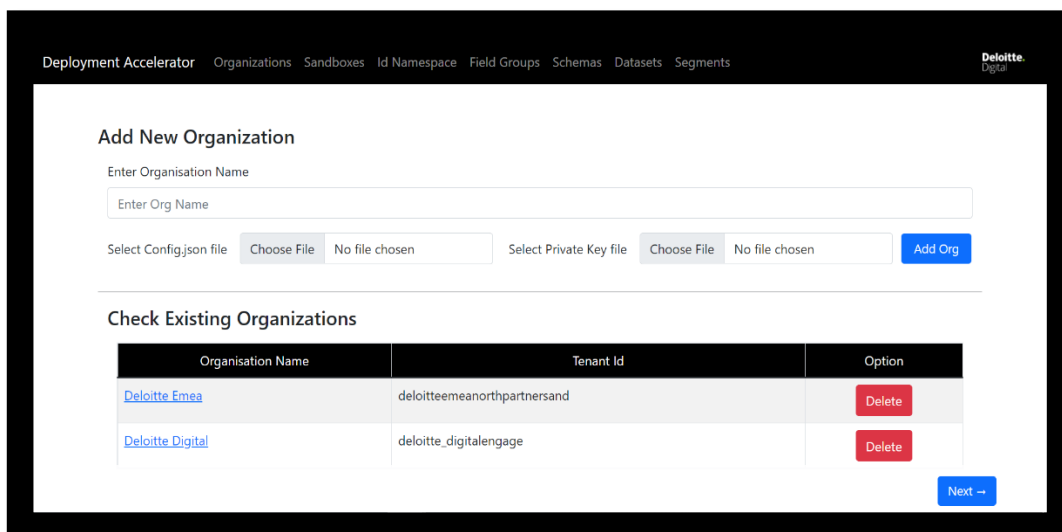
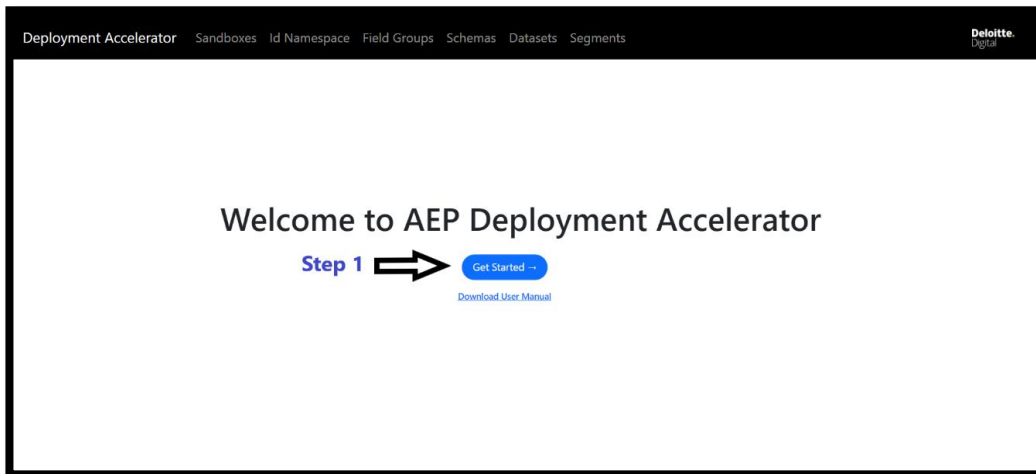


CONTENTS

Organization & Authentication.....	3
Migrating Sandboxes.....	8
Migrating Identity Namespaces.....	8
Migrating Field Groups.....	9
Migrating Schemas.....	9
Migrating Datasets.....	10
Migrating Segments.....	10

Organization

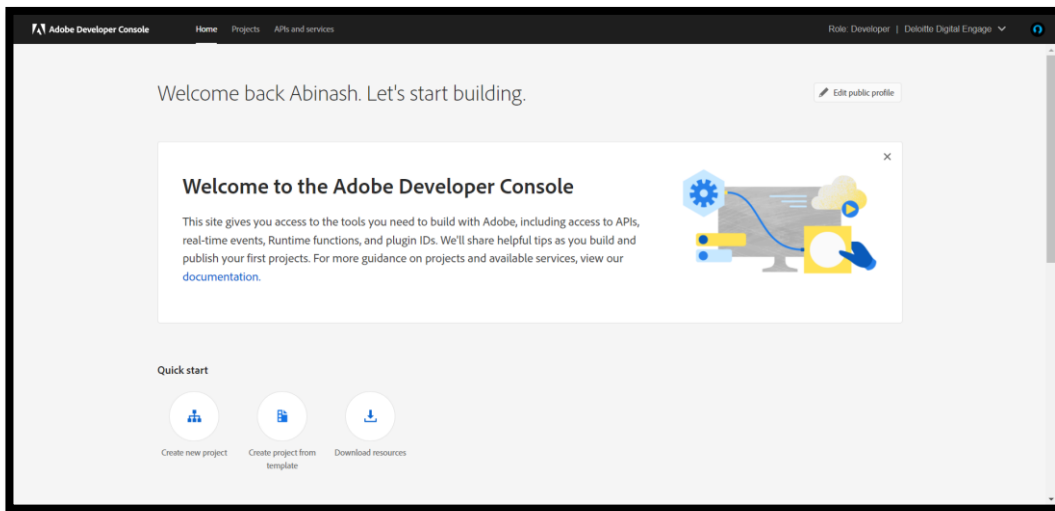
- After clicking on Get Started button in Homepage user is redirected to Organization page to add any new organization



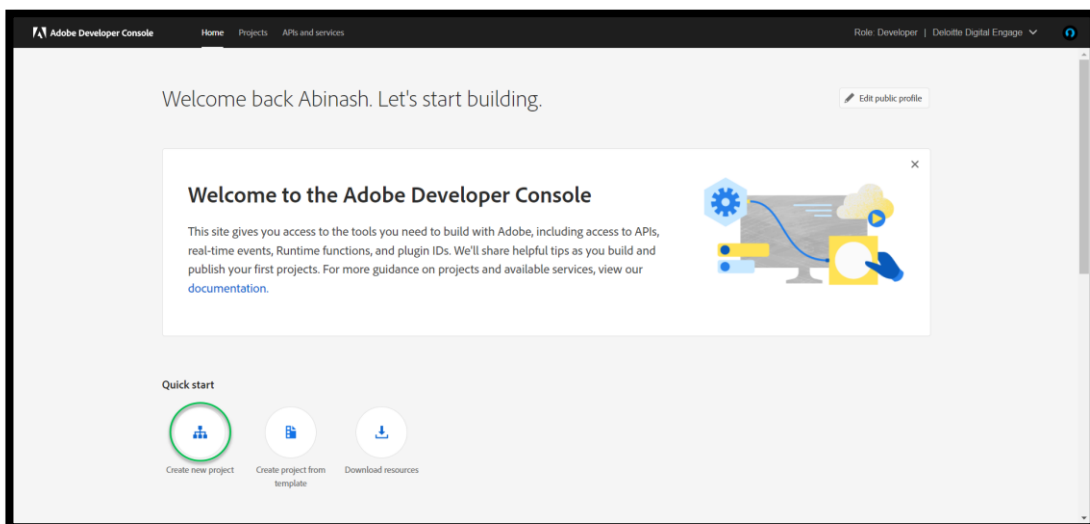
- Enter Organization Name
- For authentication, you will require the below 2 Files
 - Service Account (JWT) JSON File (e.g.: 675SapphireBison-27203-Service Account (JWT).json)
 - Private KEY File (e.g.: private.key)

Steps to get both the files:

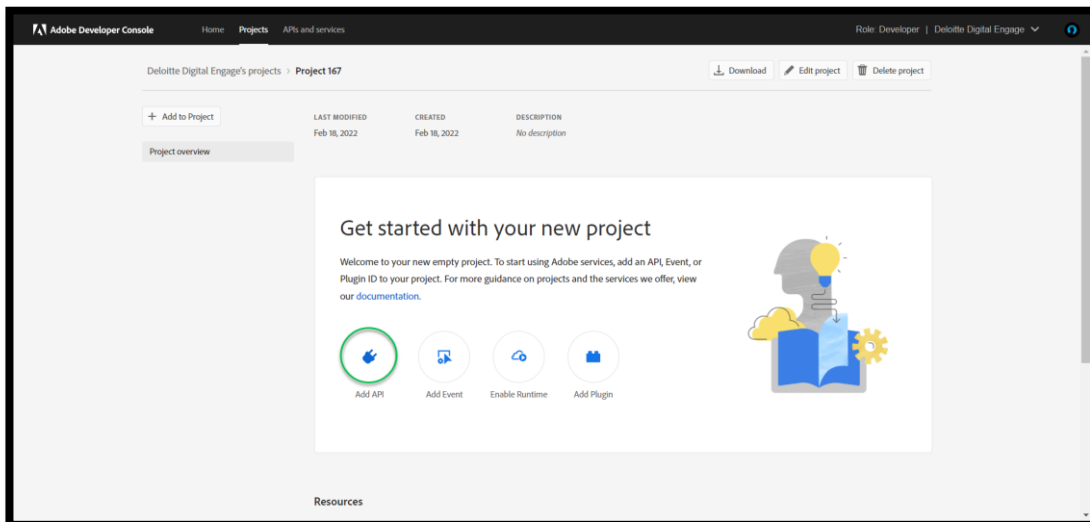
- Go to [Adobe Developer Console](#) and sign in with your Adobe ID. After signing in you'll be redirected to Developer Console Homepage. If you have already Project connected with AEP API then you can skip **Creating a new project** part.



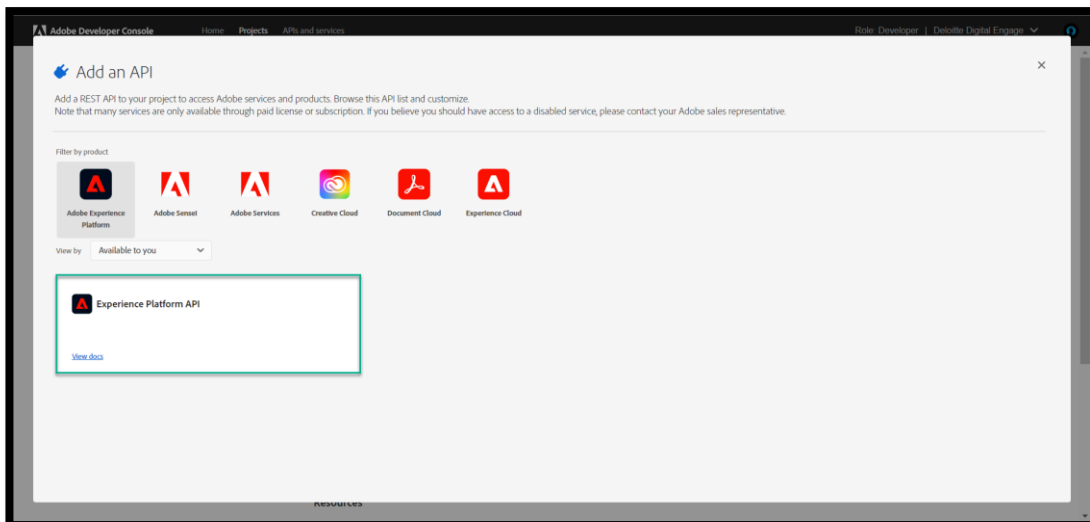
- Next, click on Create New Project.



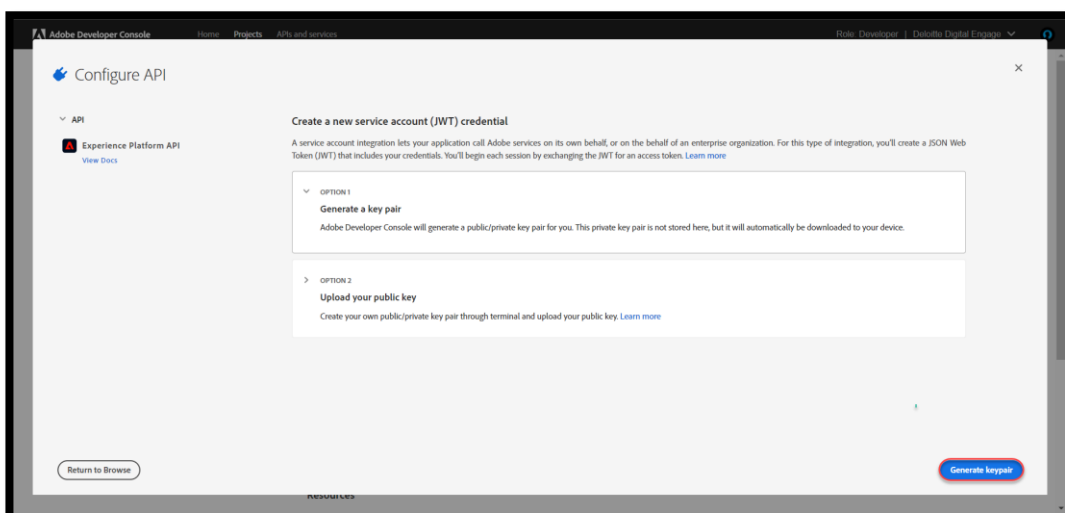
- Then, click on **Add API**.



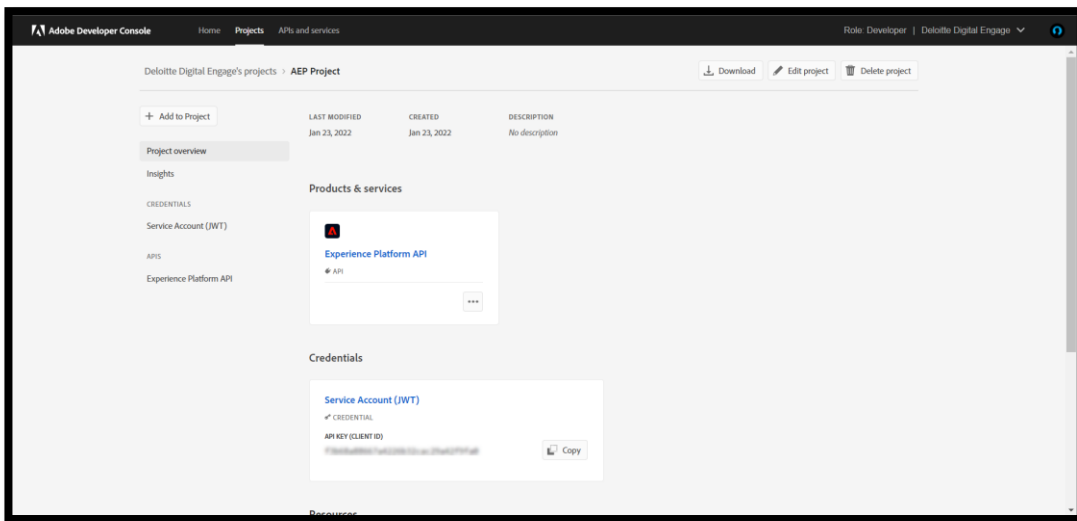
- Then Select **Adobe Experience Platform API**.



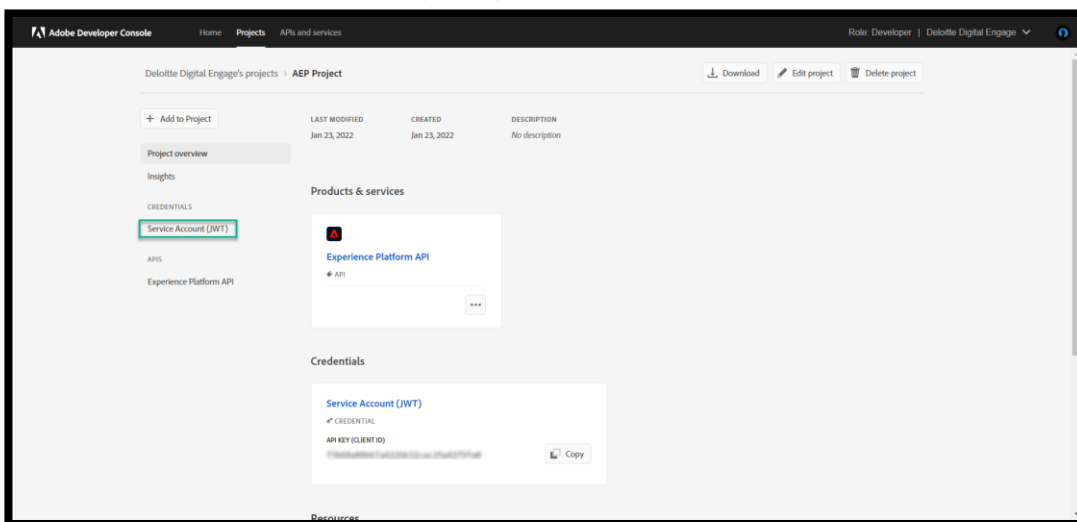
- Then **Generate a key pair**. After Clicking on Generate Keypair, it will automatically download a zip with the required **Private KEY**.



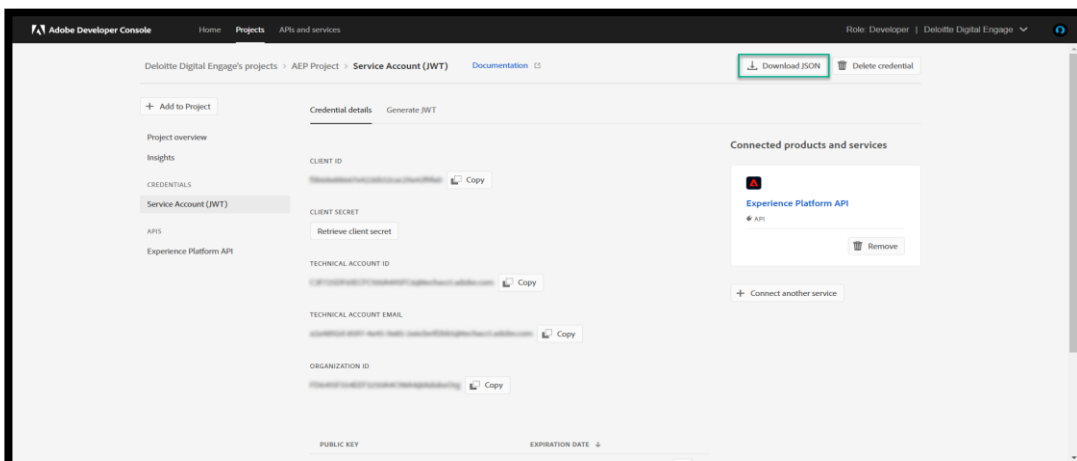
- Then it'll redirect to Project Home page.



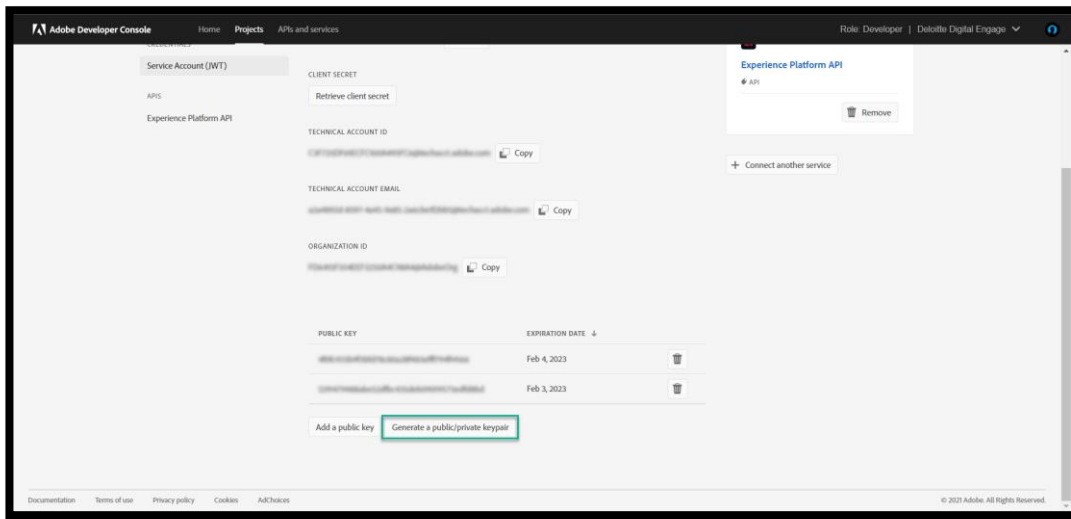
Then Click on **Service Account (JWT)**.



- Then Download the required **Service Account (JWT) JSON** File by clicking the **Download JSON** button.



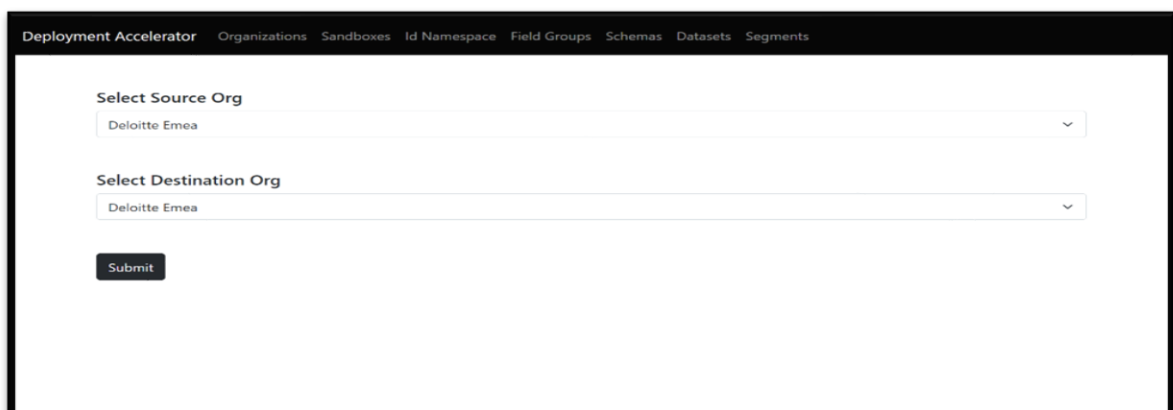
- **Note:** If want to generate a new Key Pair, then in the above screenshot scroll down and generate another pair of **Public/Private Key Pair**. You'll get the **Private KEY** from the downloaded ZIP.



- Go to Home page in the Accelerator
- Select Config.json file
- Select Private Key file
- Click on Add Org button to complete the authentication and add the organization.

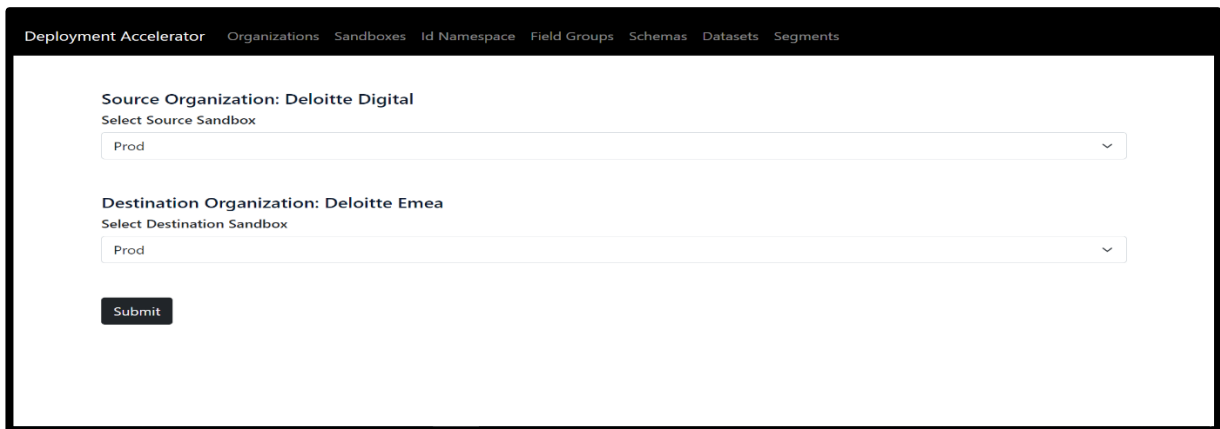
Selecting Source and Destination Organizations

- Go to Organization page and select the Source Organization by extending “Select Source Organization” dropdown and select the Source Organization from the dropdown list.
- Select the Destination Organization by extending “Select Organization Sandbox” dropdown and select the Destination Organization
- Click on submit to initiate the Migration



Migrating Sandboxes

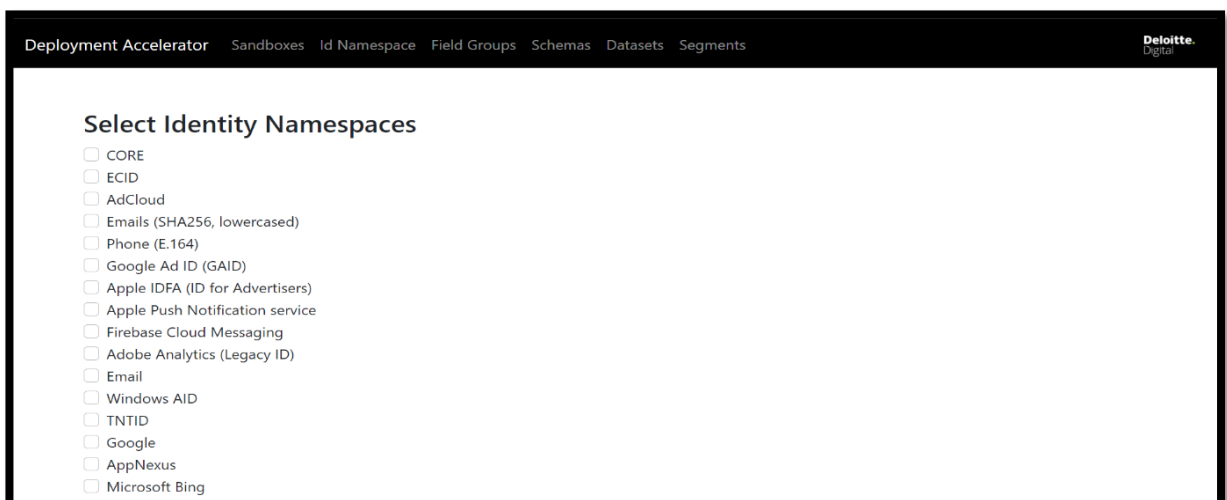
- Go to Sandbox page and select the Source Sandbox by extending “Select Source Sandbox” dropdown and select the Source sandbox from the dropdown list.
- Select the Destination Sandbox by extending “Select Destination Sandbox” dropdown and select the Destination sandbox
- Click on submit to initiate the Migration



The screenshot shows the 'Sandboxes' page in the 'Deployment Accelerator' application. The page has a dark header with navigation links: 'Organizations', 'Sandboxes', 'Id Namespace', 'Field Groups', 'Schemas', 'Datasets', and 'Segments'. The main content area is white and contains two sections. The first section is titled 'Source Organization: Deloitte Digital' and 'Select Source Sandbox', with a dropdown menu showing 'Prod'. The second section is titled 'Destination Organization: Deloitte Emea' and 'Select Destination Sandbox', also with a dropdown menu showing 'Prod'. At the bottom left of the form is a dark 'Submit' button.

Migrating Identity Namespaces

- Go to Id Namespace page (All the Identity Namespaces available in the Sandbox will be listed out)
- Select the Identity Namespaces to migrate by checking the associated checkboxes.
- Click on submit to migrate the Identity Namespaces.



The screenshot shows the 'Id Namespace' page in the 'Deployment Accelerator' application. The page has a dark header with navigation links: 'Sandboxes', 'Id Namespace', 'Field Groups', 'Schemas', 'Datasets', and 'Segments'. The 'Deloitte Digital' logo is in the top right corner. The main content area is white and contains a section titled 'Select Identity Namespaces'. Below the title is a list of 18 identity namespaces, each with an unchecked checkbox: CORE, ECID, AdCloud, Emails (SHA256, lowercased), Phone (E.164), Google Ad ID (GAID), Apple IDFA (ID for Advertisers), Apple Push Notification service, Firebase Cloud Messaging, Adobe Analytics (Legacy ID), Email, Windows AID, TNTID, Google, AppNexus, and Microsoft Bing.

Migrating Field Groups

- Go to Field Groups page (All the Field Groups available in the Sandbox will be listed out)
- Select all the Field Groups to migrate by checking the associated checkboxes.
- Click on submit to migrate the Field Groups

The screenshot shows the 'Select Field Groups' page within the 'Deployment Accelerator' application. The top navigation bar includes links for 'Sandboxes', 'Id Namespace', 'Field Groups', 'Schemas', 'Datasets', and 'Segments'. The 'Field Groups' link is highlighted. The main content area is titled 'Select Field Groups' and contains a list of 17 items, each with an unchecked checkbox. The items are: Demographic, Account Attributes, Lead Attributes, Lead Identities, Contact Identity, Contact Attributes, Account Identities, test_deployment_field_group, test_deployment_mixin_1, test_deployment_mixin_2, test_deployment_mixin_3, test_deployment_mixin_4, Person Details, test mixin, Vijay_test_1, and test1. The Deloitte Digital logo is in the top right corner.

Deployment Accelerator Sandboxes Id Namespace **Field Groups** Schemas Datasets Segments Deloitte Digital

Select Field Groups

- ☐ Demographic
- ☐ Account Attributes
- ☐ Lead Attributes
- ☐ Lead Identities
- ☐ Contact Identity
- ☐ Contact Attributes
- ☐ Account Identities
- ☐ test_deployment_field_group
- ☐ test_deployment_mixin_1
- ☐ test_deployment_mixin_2
- ☐ test_deployment_mixin_3
- ☐ test_deployment_mixin_4
- ☐ Person Details
- ☐ test mixin
- ☐ Vijay_test_1
- ☐ test1

Migrating Schemas

- Go to Schemas page (All the Schemas available in the Sandbox will be listed out)
- Select all the Schemas to migrate by checking the associated checkboxes.
- Click on submit to migrate the Schemas.

The screenshot shows the 'Select Schema' page within the 'Deployment Accelerator' application. The top navigation bar includes links for 'OAuth', 'Sandboxes', 'Id Namespace', 'Field Groups', 'Schemas', and 'Datasets'. The 'Schemas' link is highlighted. The main content area is titled 'Select Schema' and contains a list of 17 items, each with an unchecked checkbox. The items are: ODE DecisionEvents, Initial Profile schema for Journeys, Initial Experience Events schema for Journeys, Journey Step Profile Event schema for Journey Orchestration, Journey schema with Journey Fields for Journey Orchestration, Account, contact, Lead, Journey Step Event schema for Journey Orchestration, UPS segmentDefinition schema, Adhoc XDM Schema for dataset qsaccel.profile_agg.adwh_lkup_process_delta_log (with a random identifier), Adhoc XDM Schema for dataset qsaccel.profile_agg.adwh_dim_merge_policies (with a random identifier), Adhoc XDM Schema for dataset qsaccel.profile_agg.adwh_dim_namespaces (with a random identifier), Adhoc XDM Schema for dataset qsaccel.profile_agg.adwh_dim_segments (with a random identifier), Adhoc XDM Schema for dataset qsaccel.profile_agg.adwh_dim_overlap_namespaces (with a random identifier), and Adhoc XDM Schema for dataset qsaccel.profile_agg.adwh_dim_destination (with a random identifier). The Deloitte Digital logo is in the top right corner.

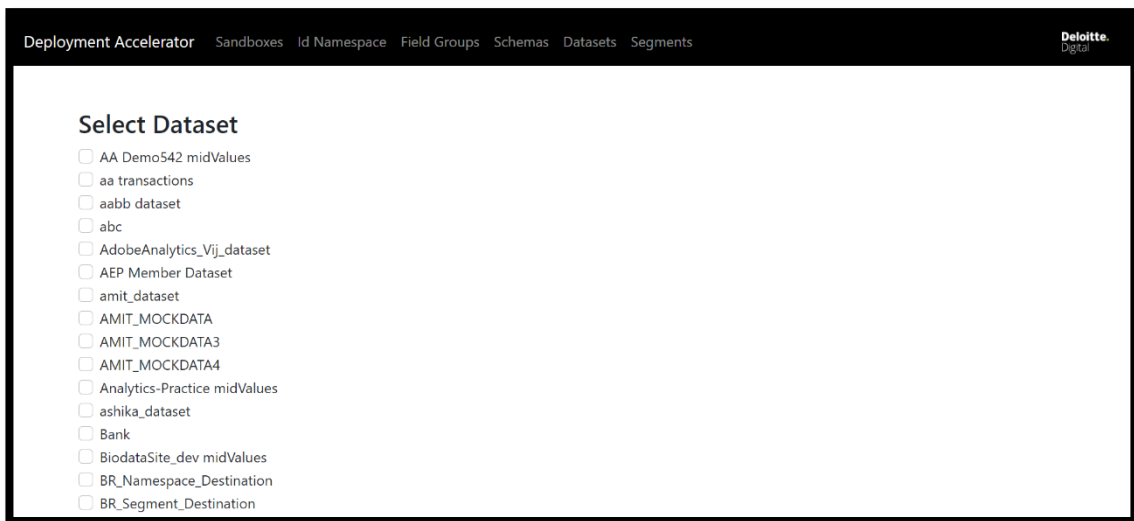
Deployment Accelerator OAuth Sandboxes Id Namespace Field Groups **Schemas** Datasets Deloitte Digital

Select Schema

- ☐ ODE DecisionEvents
- ☐ Initial Profile schema for Journeys
- ☐ Initial Experience Events schema for Journeys
- ☐ Journey Step Profile Event schema for Journey Orchestration
- ☐ Journey schema with Journey Fields for Journey Orchestration
- ☐ Account
- ☐ contact
- ☐ Lead
- ☐ Journey Step Event schema for Journey Orchestration
- ☐ UPS segmentDefinition schema
- ☐ Adhoc XDM Schema for dataset qsaccel.profile_agg.adwh_lkup_process_delta_log. Random identifier: ffb44f9e-2802-4a55-a735-ab72d736c357
- ☐ Adhoc XDM Schema for dataset qsaccel.profile_agg.adwh_dim_merge_policies. Random identifier: 6082a357-7aa8-4a08-8432-de1b0652231c
- ☐ Adhoc XDM Schema for dataset qsaccel.profile_agg.adwh_dim_namespaces. Random identifier: 31f55692-4a12-4156-8836-77743b3b19cd
- ☐ Adhoc XDM Schema for dataset qsaccel.profile_agg.adwh_dim_segments. Random identifier: 15be325b-f988-472c-af4d-2079962ba42c
- ☐ Adhoc XDM Schema for dataset qsaccel.profile_agg.adwh_dim_overlap_namespaces. Random identifier: c5da13bb-358a-4e19-b5be-e66f48ba4b35
- ☐ Adhoc XDM Schema for dataset qsaccel.profile_agg.adwh_dim_destination. Random identifier: a9b33854-0b92-4076-8199-c082de4e10e3

Migrating Datasets

- Go to Datasets page (All the Datasets available in the Sandbox will be listed out)
- Select all the Datasets to migrate by checking the associated checkboxes.
- Click on submit to migrate the Datasets.

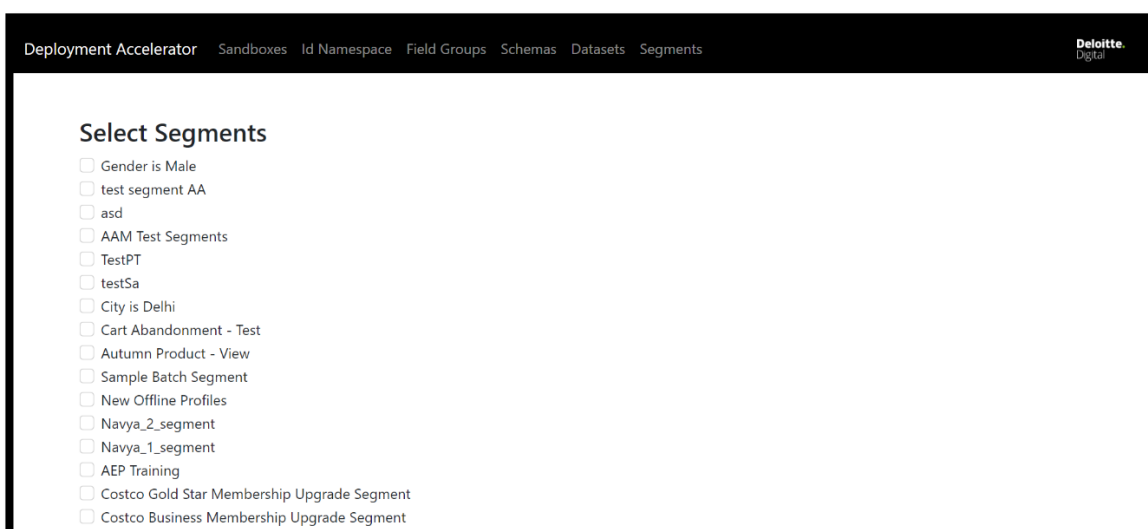


The screenshot shows the 'Deployment Accelerator' interface with a navigation bar containing 'Sandboxes', 'Id Namespace', 'Field Groups', 'Schemas', 'Datasets', and 'Segments'. The 'Datasets' tab is active. The main content area is titled 'Select Dataset' and contains a list of 20 datasets, each with an unchecked checkbox:

- ☐ AA Demo542 midValues
- ☐ aa transactions
- ☐ aabb dataset
- ☐ abc
- ☐ AdobeAnalytics_Vij_dataset
- ☐ AEP Member Dataset
- ☐ amit_dataset
- ☐ AMIT MOCKDATA
- ☐ AMIT MOCKDATA3
- ☐ AMIT MOCKDATA4
- ☐ Analytics-Practice midValues
- ☐ ashika_dataset
- ☐ Bank
- ☐ BiodataSite_dev midValues
- ☐ BR_Namespace_Destination
- ☐ BR_Segment_Destination

Migrating Segments

- Go to Segments page (All the Segments available in the Sandbox will be listed out)
- Select all the Datasets to migrate by checking the associated checkboxes.
- Click on submit to migrate the Datasets.



The screenshot shows the 'Deployment Accelerator' interface with a navigation bar containing 'Sandboxes', 'Id Namespace', 'Field Groups', 'Schemas', 'Datasets', and 'Segments'. The 'Segments' tab is active. The main content area is titled 'Select Segments' and contains a list of 20 segments, each with an unchecked checkbox:

- ☐ Gender is Male
- ☐ test segment AA
- ☐ asd
- ☐ AAM Test Segments
- ☐ TestPT
- ☐ testSa
- ☐ City is Delhi
- ☐ Cart Abandonment - Test
- ☐ Autumn Product - View
- ☐ Sample Batch Segment
- ☐ New Offline Profiles
- ☐ Navya_2_segment
- ☐ Navya_1_segment
- ☐ AEP Training
- ☐ Costco Gold Star Membership Upgrade Segment
- ☐ Costco Business Membership Upgrade Segment

