

Years, Quarter, Mo...

2019

2020

QTR 1

QTR 2

Fema...

First Gender

25

Min of Age

46

Max of Age

Region

Asia

U.K.

U.S.A.

Rank

Store 1

Store 3

Store 4

Store 5

15.01M

total revenue

39.09K

average revenue

15.01M

total revenue

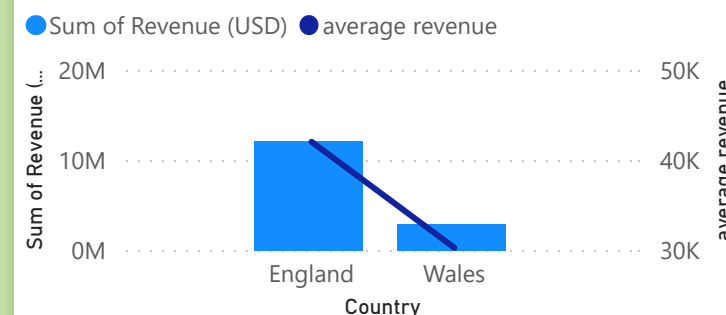
384

total transaction

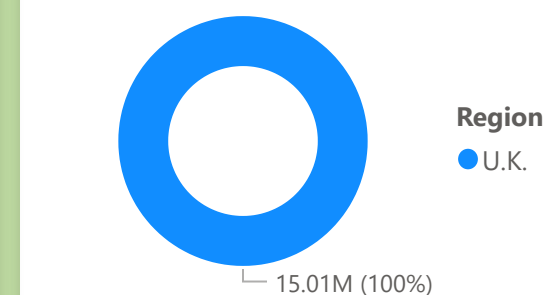
total revenue by Rank



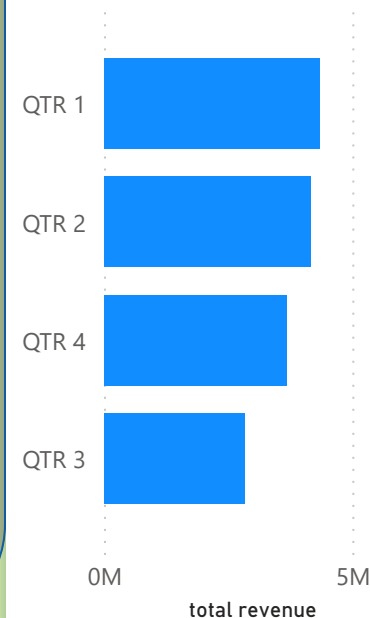
Sum of Revenue (USD) and average revenue by Country



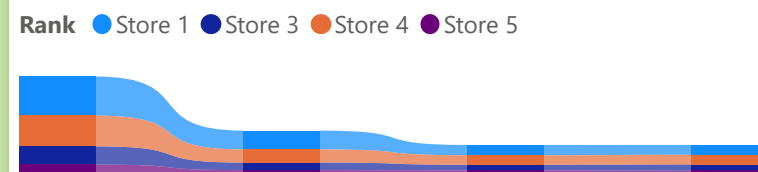
Sum of Revenue (USD) by Region



total revenue by Quarter



total revenue by Products and Rank



England

1,21,03,517.30
Sum of Revenue (USD)
42,026.10
average revenue

Wales

29,05,749.90
Sum of Revenue (USD)
30,268.23
average revenue

Sales Reps total transaction total revenue average revenue

Claire P.	96	48,59,125.41	50,615.89
Jansen B.	96	59,96,429.38	62,462.81
Simon W.	96	12,47,962.51	12,999.61
Trevor P.	96	29,05,749.90	30,268.23
Total	384	1,50,09,267.20	39,086.63