

MySQL Workbench

Local instance MySQL80

FileEditViewQueryDatabaseServerToolsScriptingHelp

Navigator

SCHEMAS

Filter objects

college

- Tables
- Views
- Stored Procedures
- Functions

players

- Tables
- Views
- Stored Procedures
- Functions

sys

Query 1

Limit to 1000 rows

```
22 (2,'Ramesh',19),
23 (3,'Murali',21),
24 (4,'Venkat',18),
25 (5,'Anil',21);
26 • select * from volleyball_players;
27 • select * from football_players;
28 -- UNION
29 • select*
30 from volleyball_players as v
31 right join football_players as f on v.player_name=f.player_name;
32
```

Result Grid

Filter Rows:

Export:

Wrap Cell Content:

	volleyball_id	player_name	age	football_id	player_name	age
▶	NULL	NULL	NULL	1	Balu	20
	2	Ramesh	19	2	Ramesh	19
	NULL	NULL	NULL	3	Murali	21
	4	Venkat	18	4	Venkat	18
	5	Anil	21	5	Anil	21

Result Grid

Form Editor

Result 4

Read OnlyContext HelpSnippets

Output

Action Output

#	Time	Action	Message	Duration / Fetch
✖	10 07:39:11	insert into volleyball_players(volleyball_id,player_name,age)values (1,'Suresh',21), (2,'Ramesh',19), (3,'Uday',20)...	Error Code: 1064. You have an error in your SQL syntax; check the manual that corresponds to your MySQL se...	0.000 sec
✔	11 07:39:28	insert into volleyball_players(volleyball_id,player_name,age)values (1,'Suresh',21), (2,'Ramesh',19), (3,'Uday',20)...	5 row(s) affected Records: 5 Duplicates: 0 Warnings: 0	0.016 sec
✔	12 07:41:09	insert into football_players(football_id,player_name,age)values (1,'Balu',20), (2,'Ramesh',19), (3,'Murali',21), (4,'V...	5 row(s) affected Records: 5 Duplicates: 0 Warnings: 0	0.000 sec
✔	13 07:41:56	select * from volleyball_players LIMIT 0, 1000	5 row(s) returned	0.000 sec / 0.000 sec
✔	14 07:42:18	select * from football_players LIMIT 0, 1000	5 row(s) returned	0.000 sec / 0.000 sec
✔	15 07:46:09	select * from volleyball_players as v right join football_players as f on v.player_name=f.player_name LIMIT 0, 1000	5 row(s) returned	0.000 sec / 0.000 sec

Object Info

Session

SQLAdditions

Automatic context help is disabled. Use the toolbar to manually get help for the current caret position or to toggle automatic help.

Type here to search

07:47 04-03-2024

MySQL Workbench

Local instance MySQL80

File Edit View Query Database Server Tools Scripting Help

Navigator

SCHEMAS

Filter objects

college

players

Tables

football\_players

volleyball\_players

Views

Stored Procedures

Functions

sys

Query 1

```
1 • use players;
2 • select *from volleyball_players;
3 • select*
4 from volleyball_players
5 inner join football_players on volleyball_players.player_name=football_players.player_name;
```

Limit to 1000 rows

Result Grid

	volleyball_id	player_name	age	football_id	player_name	age
▶	2	Ramesh	19	2	Ramesh	19
	4	Venkat	18	4	Venkat	18
	5	Anil	21	5	Anil	21

Administration Schemas

Information

No object selected

Output

Action Output

#	Time	Action	Message	Duration / Fetch
✗	5 12:54:39	select* from volleyba... inner join footba... on volleyba...player_name=footba...pla...	Error Code: 1054. Unknown column 'football_players.playename' in 'on clause'	0.000 sec
✓	6 12:55:07	select* from volleyba... LIMIT 0, 1000	5 row(s) returned	0.000 sec / 0.000 sec
✗	7 12:56:12	select* from volleyba... inner join footba... on volleyba...player_name=footba...pla...	Error Code: 1054. Unknown column 'football_players.playename' in 'on clause'	0.000 sec
✓	8 12:57:21	select* from volleyba... inner join footba... on volleyba...volleyball_id=footba...foot...	5 row(s) returned	0.000 sec / 0.000 sec
✓	9 12:57:34	select* from volleyba... LIMIT 0, 1000	5 row(s) returned	0.000 sec / 0.000 sec
✓	10 12:58:06	select* from volleyba... inner join footba... on volleyba...player_name=footba...pla...	3 row(s) returned	0.000 sec / 0.000 sec

Object Info Session

SQLAdditions

Automatic context help is disabled. Use the toolbar to manually get help for the current caret position or to toggle automatic help.

Read Only Context Help Snippets

Type here to search

13:02 04-03-2024

## Analytics

^ Pages

Sub-Category

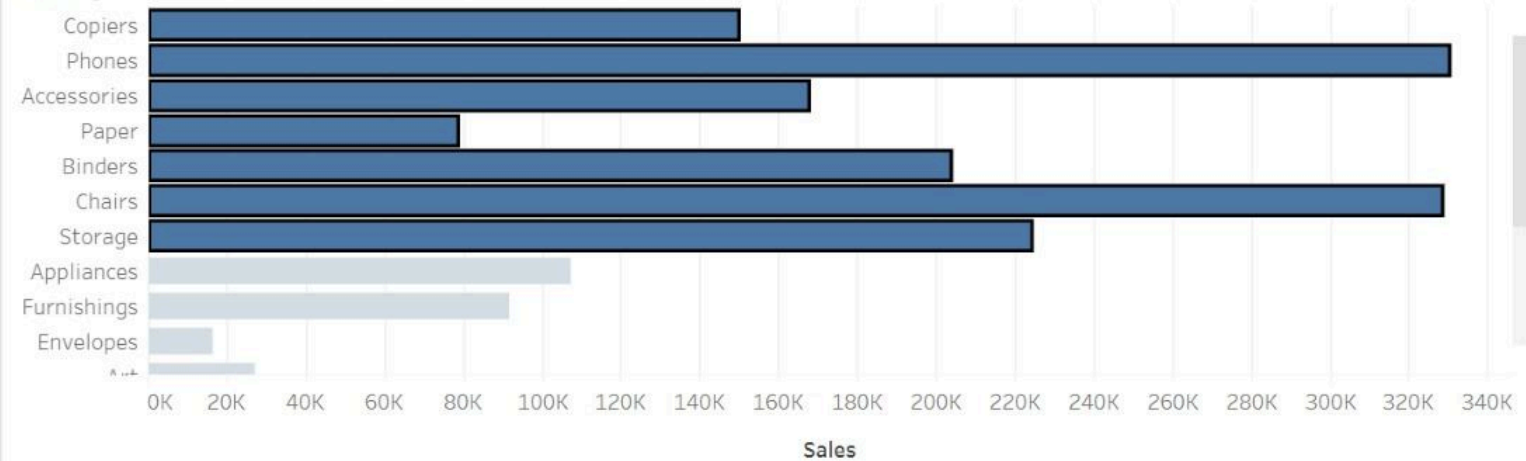
^ Filters

^ Marks

Colour      Size      Label

Detail      Tooltip

Sub-C...



Standard

Home Back Forward Refresh Save Print Export Data Export Image Copy Paste Undo Redo

Data Analytics

Sample - Superstore

Search

Tables

Orders

- Customer Name
- Location
  - Country/Region
  - Region
  - State/Province
  - City
  - Postal Code
- Order Date
- Order ID
- Product
  - Category
  - Sub-Category
  - Manufacturer
  - Product Name
- Profit (bin)
- Segment
- Ship Date
- Ship Mode
- Top Customers by Pr...
- Discount
- Profit
- Quantity
- Sales

Parameters

- Profit Bin Size
- Top Customers

Pages

Measure Names

Columns

Rows

YEAR(Order Date) QUARTER(Order ..

difference

Year of O..	Quarter ..	Difference in Pro..	Profit
2021	Q1		4,095
	Q2		11,685
	Q3		13,517
	Q4		22,387
2022	Q1	5,460	9,555
	Q2	515	12,200
	Q3	3,363	16,880
	Q4	999	23,386
2023	Q1	2,074	11,628
	Q2	4,394	16,595
	Q3	-633	16,247
	Q4	14,809	38,195
2024	Q1	12,230	23,859
	Q2	-1,091	15,504
	Q3	11,298	27,545
	Q4	-9,176	29,018

Marks

Automatic

Color Size Text

Detail Tooltip

Measure Values

Measure Values

SUM(Profit) SUM(Profit)

0 Data Source Sheet 1 Sheet 2 Sheet 3 Sheet 4 Sheet 5 Sheet 6 Sheet 7 Sheet 8 Sheet 9 Sheet 10 Sheet 11 Sheet 12 Sheet 13

32 marks 16 rows by 2 columns SUM of Measure Values: 336,539

20:20 03-03-2024



Tableau - Book1 - Tableau license expires in 14 days

FileDataWorksheetDashboardStoryAnalysisMapFormatServerWindowHelp

Home

Navigation

Standard

View

Share

Show Me

Data

Analytics

Sample - Superstore

Search

Tables

Orders

Customer Name

Location

Order Date

Order ID

Product

Category

Sub-Category

Manufacturer

Product Name

Profit (bin)

Segment

Ship Date

Ship Mode

Top Customers by Pr...

Calculation1

Calculation2

Discount

Profit

Quantity

Sales

Orders (Count)

People

Regional Manager

Parameters

Profit Bin Size

Top Customers

Pages

Filters

Measure Names

Marks

Automatic

Color

Size

Text

Detail

Tooltip

Measure Values

Measure Values

SUM(Calculation2)

SUM(Quantity)

SUM(Sales)

Columns

Rows

Measure Names

Sheet 2

Calculation2	11,616,128
Quantity	38,654
Sales	2,326,534

Data Source

Sheet 1

Sheet 2

3 marks

3 rows by 1 column

SUM of Measure Values: 13,981,317

33°C

Mostly cloudy

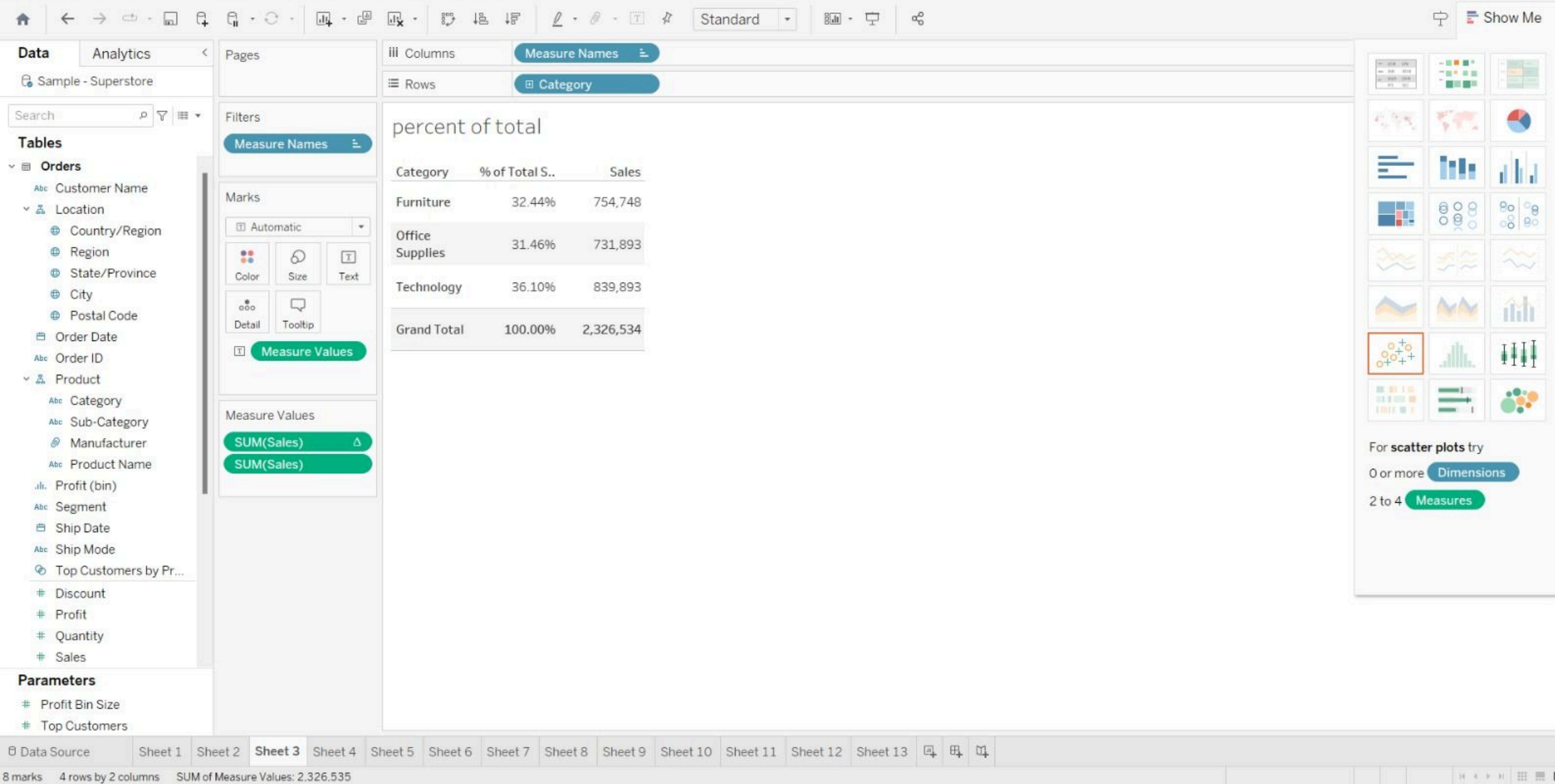
Search

Taskbar

ENG IN

18:40

03-03-2024



For scatter plots try

0 or more [Dimensions](#)

2 to 4 [Measures](#)

Tableau - Book1 - Tableau license expires in 14 days

FileDataWorksheetDashboardStoryAnalysisMapFormatServerWindowHelp

Home

Navigation

Tools

Standard

Show Me

Data

Analytics

Sample - Superstore

Search

Tables

Orders

Customer Name

Location

Order Date

Order ID

Product

Category

Sub-Category

Manufacturer

Product Name

Profit (bin)

Segment

Ship Date

Ship Mode

Top Customers by Pr...

Calculation1

Discount

Profit

Quantity

Sales

Orders (Count)

People

Regional Manager

Parameters

Profit Bin Size

Top Customers

Pages

Measure Names

Filters

Measure Names

Marks

Automatic

Color

Size

Text

Detail

Tooltip

Measure Values

Measure Values

SUM(Discount)

SUM(Profit)

SUM(Calculation1)

Columns

Measure Names

Rows

Category

Product Name

Sheet 1

Category	Product Name	Discount	Profit	Calculation1
Furniture	3M Hangers With Co..	1	36	35
	3M Polarizing Light ..	1	75	75
	3M Polarizing Task L..	0	570	570
	6" Cubicle Wall Cloc..	1	26	25
	9-3/4 Diameter Rou..	0	183	183
	12-1/2 Diameter Ro..	5	7	3
	24-Hour Round Wall ..	0	180	180
	36X48 HARDFLOOR ..	1	-40	-42
	Acrylic Self-Standin..	1	33	32
	Advantus Employee ..	0	312	312
	Advantus Panel Wall..	1	25	24
	Advantus Panel Wall..	0	108	108
	Aluminum Documen..	1	85	84
	Anderson Hickey Co..	1	-18	-18
	Artistic Insta-Plaue	0	61	61
	Atlantic Metals Mob..	2	-311	-313
	Atlantic Metals Mob..	1	780	779
	Atlantic Metals Mob..	2	-126	-128
	Atlantic Metals Mob..	3	15	13
	Balt Solid Wood Rec..	1	-216	-217
	Balt Solid Wood Rou..	1	-1,201	-1,202
	Balt Split Level Com..	2	-387	-389
	Barricks 18" x 48" N..	2	-105	-106
	Barricks Non-Foldin..	0	15	15
	Bestar Classic Bookc..	3	-613	-615
	Bevis 36 x 72 Confer..	1	448	447
	Bevis 44 x 96 Confer..	1	-165	-166
	Bevis Boat-Shaped C..	2	-446	-447
	Bevis Oval Conferen..	2	-856	-858
	Bevis Rectangular C..	2	-587	-589
	Bevis Round Bullnos..	1	-192	-193
	Bevis Round Confere..	1	-39	-40
	Bevis Round Confere..	1	101	100

Data Source

Sheet 1

Sheet 2

5547 marks

1849 rows by 3 columns

SUM of Measure Values: 584,594

33°C

Mostly cloudy

Search

ENG IN

18:33

03-03-2024

Tableau - Book1 - Tableau license expires in 14 days

FileDataWorksheetDashboardStoryAnalysisMapFormatServerWindowHelp

Home

Navigation

Tools

Standard

View

Share

Show Me

Data

Analytics

Sample - Superstore

Search

Tables

Profit (bin)

Segment

Ship Date

Ship Mode

Top Customers by Pr...

Calculation1

Discount

Profit

Quantity

Sales

Orders (Count)

People

Regional Manager

People (Count)

Returns

Returned

Returns (Count)

Measure Names

Profit Ratio

Latitude (generated)

Longitude (generated)

Measure Values

Parameters

Profit Bin Size

Top Customers

Pages

Filters

Measure Names

Marks

Automatic

Color

Size

Text

Detail

Tooltip

Measure Values

SUM(Discount)

SUM(Profit)

SUM(Calculation1)

CNT(Orders)

SUM(Quantity)

SUM(Sales)

Measure Values

Columns

Rows

Measure Names

Sheet 1

Discount	1,584
Profit	292,297
Calculation1	290,713
Count of Orders	10,194
Quantity	38,654
Sales	2,326,534

Data Source

Sheet 1

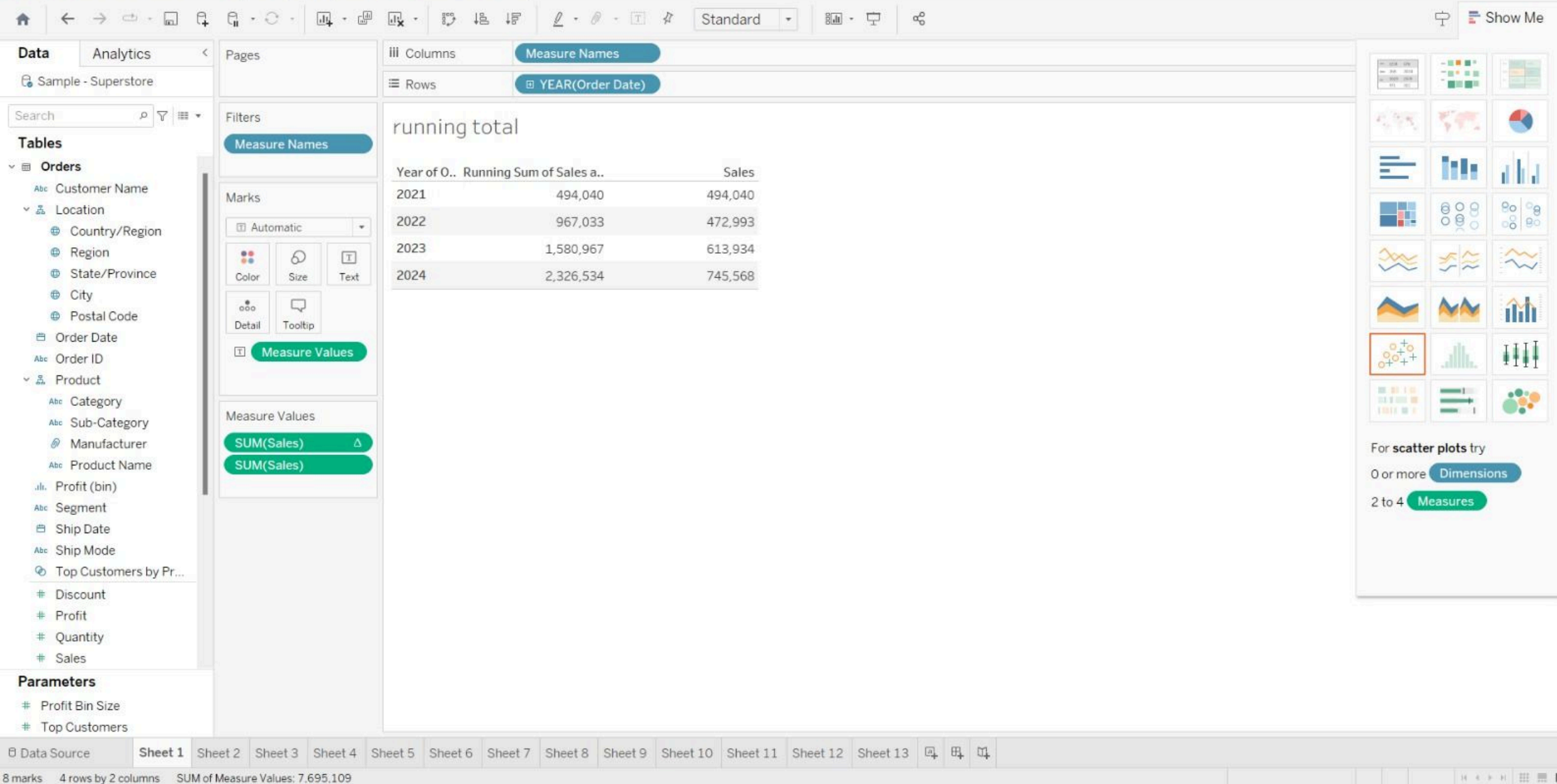
Sheet 2

6 marks

6 rows by 1 column

SUM of Measure Values: 2,959,976





For scatter plots try

0 or more Dimensions

2 to 4 Measures



Data

Sample - Superstore

Search

Tables

- Manufacturer
- Product Name
- Profit (bin)
- Segment
- Ship Date
- Ship Mode
- Top Customers by Pr...
- Calculation1
- Calculation2
- Discount
- Profit
- Quantity
- Sales
- Orders (Count)

People

- Regional Manager
- People (Count)

Returns

- Returned
- Returns (Count)

Measure Names

- Calculation6

Parameters

- Profit Bin Size
- Top Customers

Pages

Measure Names

Filters

Measure Names

Marks

Automatic

Color

Size

Text

Detail

Tooltip

Measure Values

AGG(Calculation6)

SUM(Profit)

Measure Values

Columns

Measure Names

Rows

Product Name

Calculation5

Calculation6

Profit

1.7 Cubic Foot Comp.. Profitable 96 579

1/4 Fold Party Desig.. Profitable 11 23

3-ring staple pack Profitable 3 17

3.6 Cubic Foot Non Profitable -460 -1,379

Counter Height Offic.. Profitable 253 507

3D Systems Cube Pri.. Profitable 1,859 3,718

3D Systems Cube Non Profitable -572 -572

Printer, 2nd Generat.. Profitable 104 104

3M Hangers With Non Profitable -1 -1

Command Adhesive Profitable 5 37

3M Office Air Cleaner Profitable 45 91

3M Organizer Strips Non Profitable -5 -14

Profitable 6 24

3M Polarizing Light Non Profitable -8 -8

Filter Sleeves Profitable 28 83

3M Polarizing Task L.. Profitable 142 570

3M Replacement Non Profitable -109 -109

Filter for Office Air C.. Profitable 29 88

6" Cubicle Wall Clock, Non Profitable -6 -6

Black Profitable 11 32

9-3/4 Diameter Rou.. Profitable 23 183

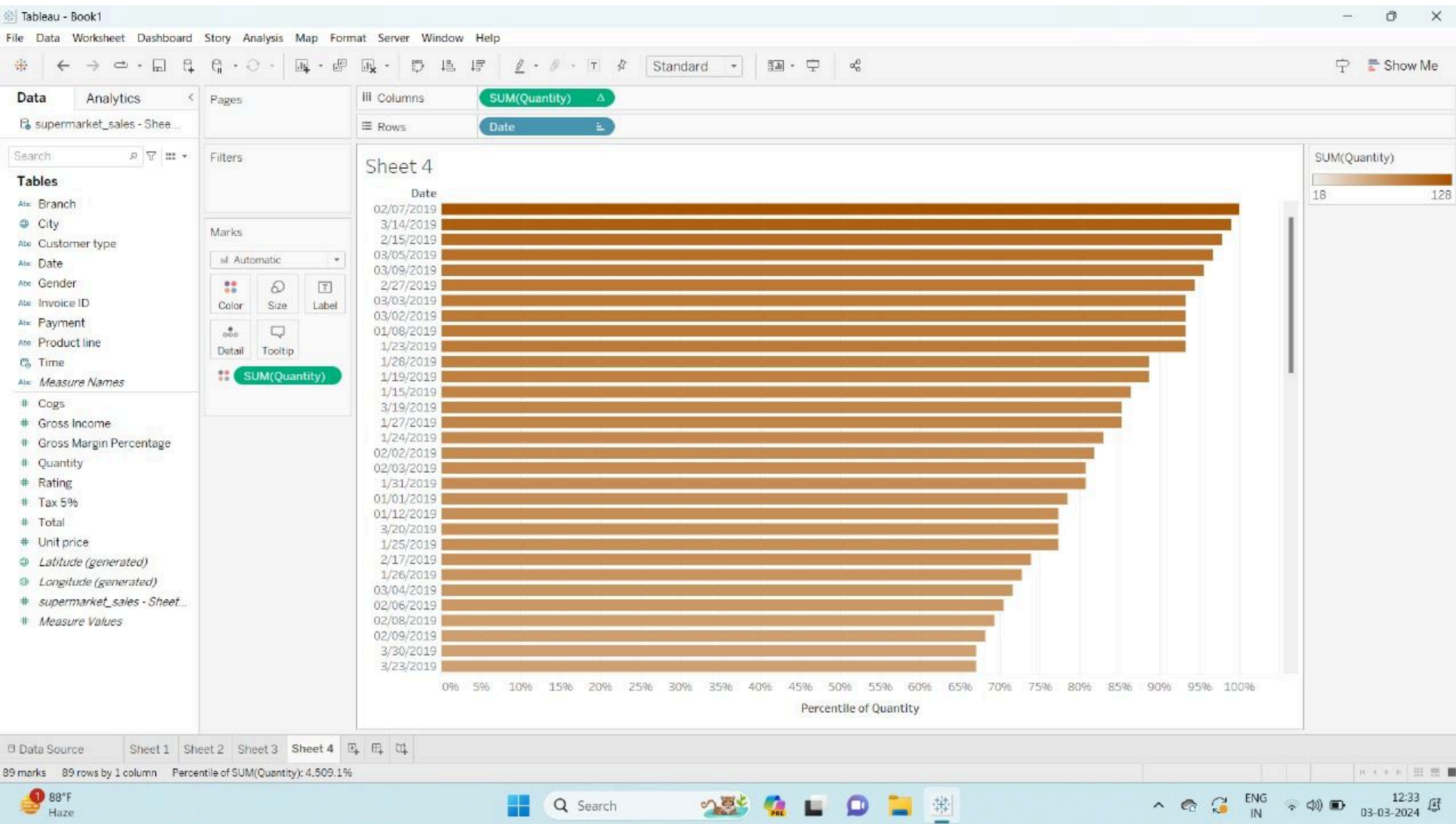
12 Colored Short Pe.. Profitable 1 3

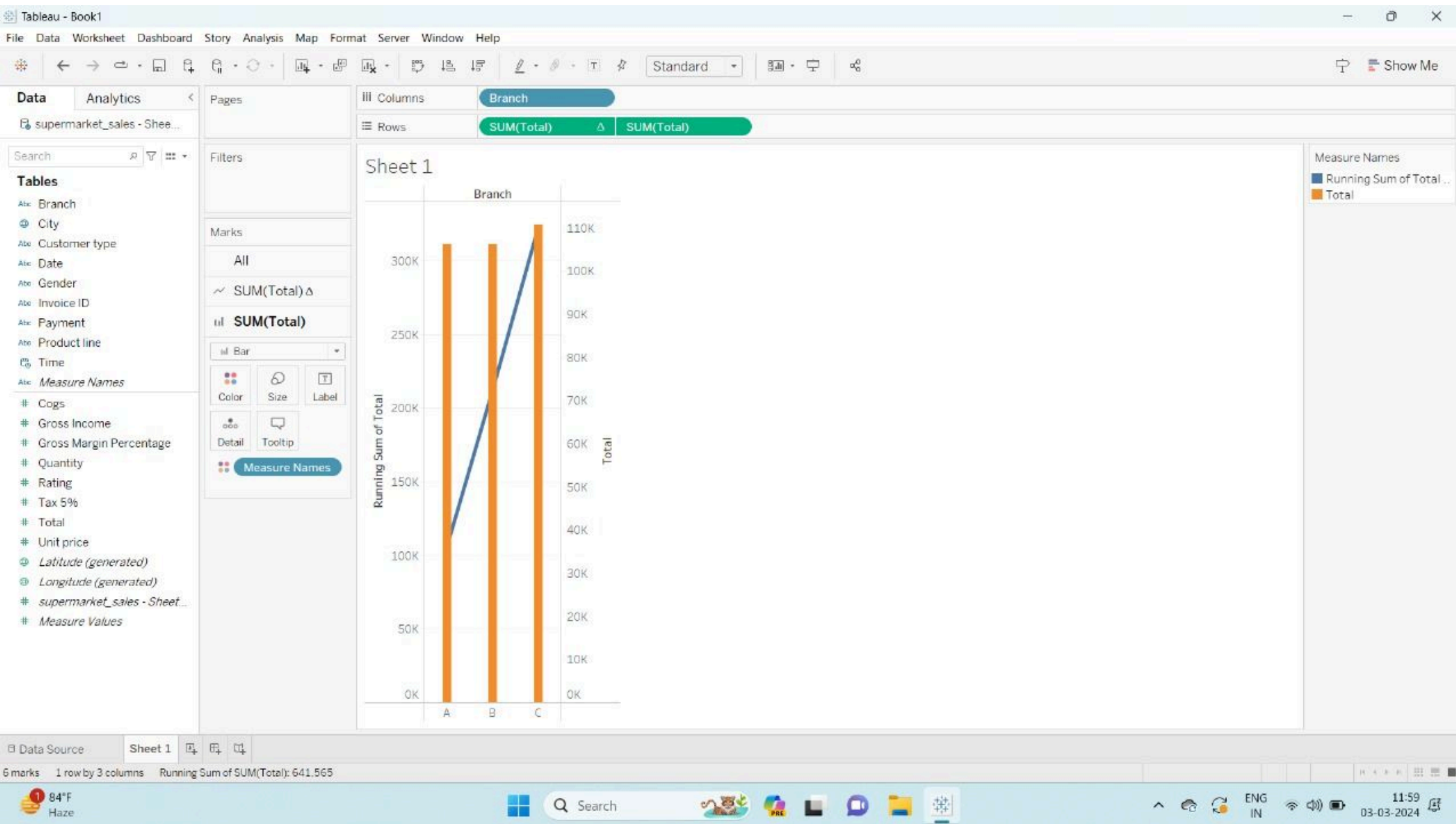
12-1/2 Diameter Non Profitable -20 -137

Round Wall Clock Profitable 29 144

14-7/8 x 11 Blue Bar .. Profitable 43 173

24 Capacity Maxi Da.. Profitable 134 537









- Branch
- City
- Customer type
- Date
- Gender
- Invoice ID
- Payment
- Product line
- Time
- Measure Names
- Cogs
- Gross Income
- Gross Margin Percentage
- Quantity
- Rating
- Tax 5%
- Total
- Unit price
- Latitude (generated)
- Longitude (generated)
- supermarket\_sales - Sheet...
- Measure Values

- Branch
- City
- Customer type
- Date
- Gender
- Invoice ID
- Payment
- Product line
- Time
- Measure Names
- Cogs
- Gross Income
- Gross Margin Percentage
- Quantity
- Rating
- Tax 5%
- Total
- Unit price
- Latitude (generated)
- Longitude (generated)
- supermarket\_sales - Sheet...
- Measure Values

