

# PRESENCE INSIGHTS

MONTH

Apr 22

May 22

Jun 22

91.83%

Presence %

10.00%

WFH %

1.10%

SL %

4369

Total Working Days

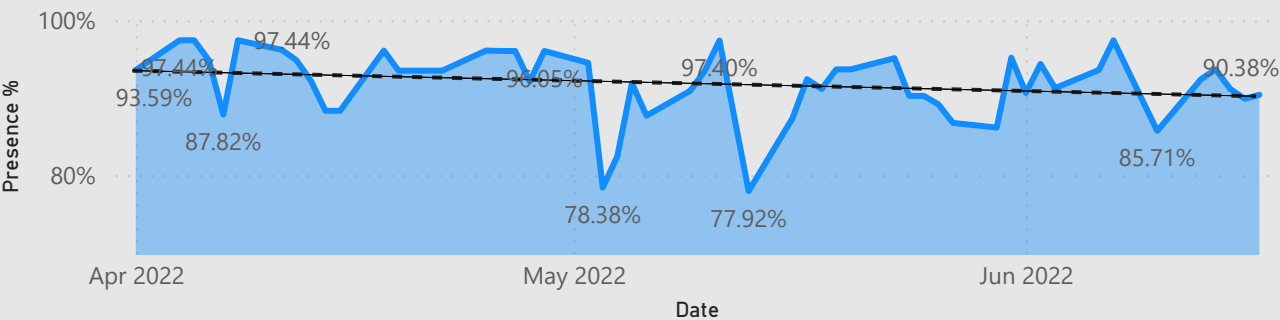
401

WFH Count

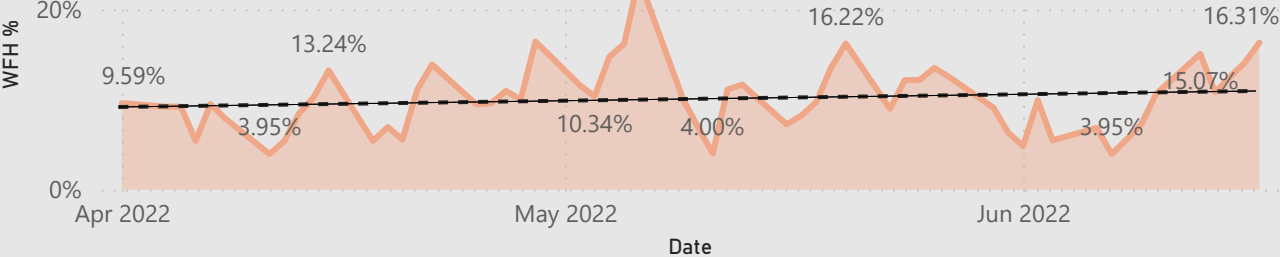
Name	Presence %	WFH %	SL %
Aditya Walls	93.33%	7.14%	0.00%
Adriel Pace	98.21%	5.45%	0.00%
Adyson Moyer	98.21%	10.91%	0.00%
Alexander Davenport	100.00%	100.00%	0.00%
Alyson Huber	100.00%	0.00%	0.00%
Ana Little	76.36%	0.00%	1.82%
Andrew Cummings	95.24%	40.00%	0.00%
April Ayers	96.43%	0.00%	1.79%
Athena Rios	90.00%	7.41%	0.00%
Ayanna Atkins	58.93%	9.09%	10.71%
Bo Cordova	83.93%	23.40%	1.79%
Boston Morse	96.43%	0.00%	0.00%
Total	91.83%	10.00%	1.10%

Name	01 April 2022	04 April 2022	05 April 2022	
Zaiden Wheeler				
Xiomara Ruiz	P	P	P	F
Will Mahoney	P	P	P	F
Weston Horton	P	P	P	F
Tucker Austin	P	P	P	F
Trystan Ortega	P	P	P	F
Tori Shannon	P	P	P	F
Titus Andersen	P	P	P	F
Thanos Thakur	P	P	P	F
Sofia Solis	P	P	P	F
Total	HML	HPL	HPL	F

Presence % by Date

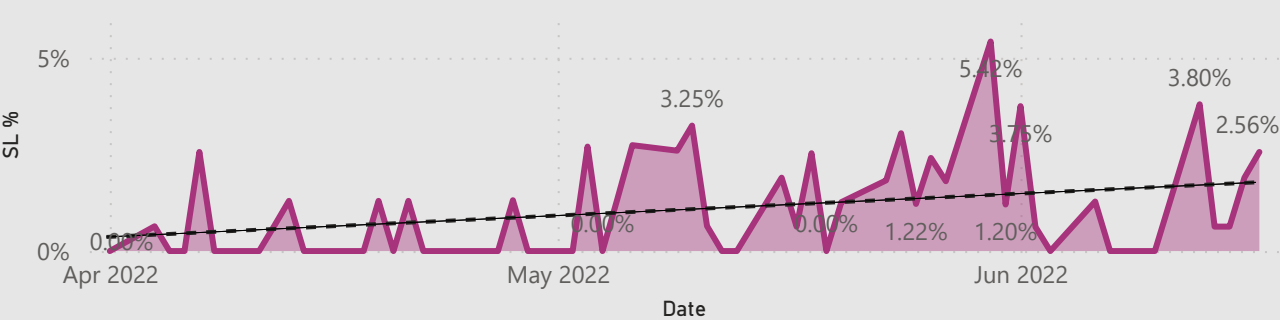


Day of week	Presence %
Fri	90.19%
Mon	93.21%
Thu	90.72%
Tue	93.03%
Wed	92.11%
Total	91.83%



Day of week	WFH %
Fri	13.01%
Thu	11.51%
Mon	8.77%
Wed	8.43%
Tue	8.11%
Total	10.00%

SL % by Date



Day of week	SL %
Fri	0.70%
Mon	1.62%
Thu	1.05%
Tue	1.22%
Wed	0.93%
Total	1.10%