

ROAD ACCIDENT ANALYSIS

Road_Surface

All

Weather_Conditions

All

Total CY casualties

195.7K

-11.9%

Total CY accidents

144.4K

-11.7%

CY Fatal casualties

2.9K

-33.3%

CY serious casualties

27.0K

-16.2%

CY slight casualties

165.8K

-10.6%

Casualties by vehical type



Car

155804



Van

15905



Bike

15610



Bus

6573



Other

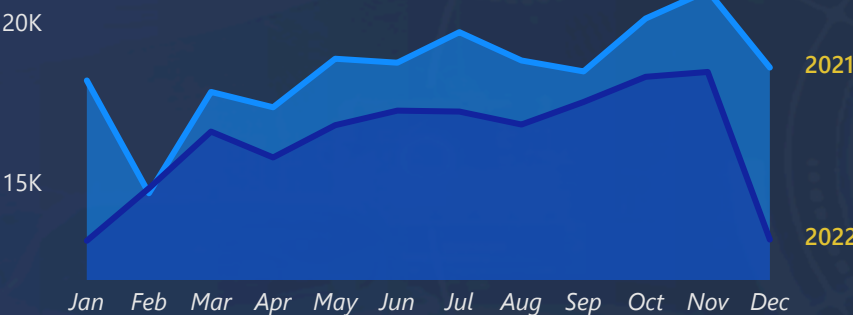
1446



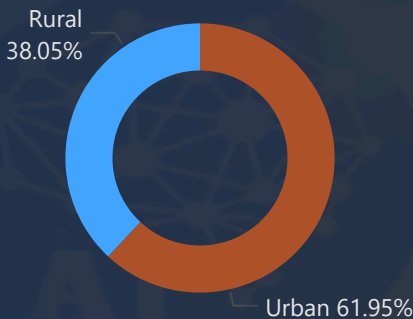
Agricultural

399

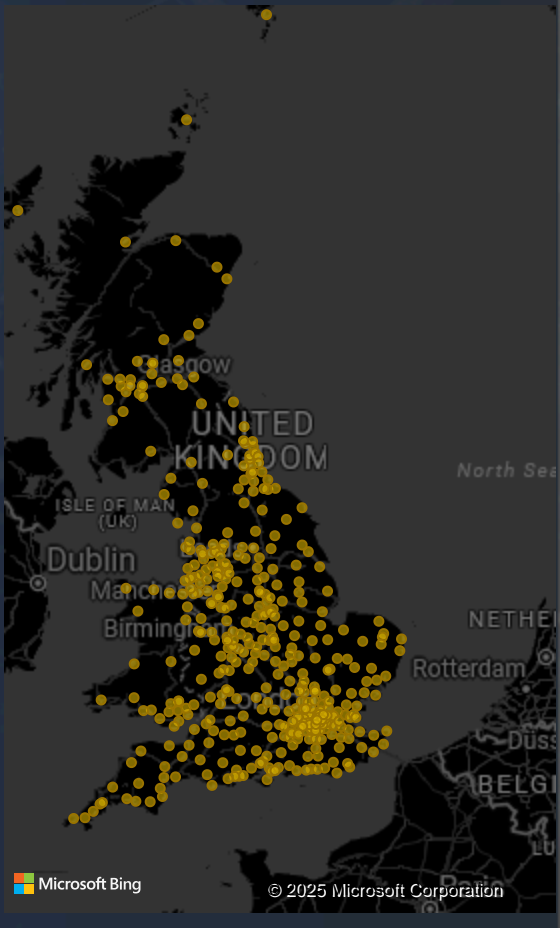
CY Casualties vs PY Casualties monthly trend



Casualties by Urban/Rural



Casualities by Location



Casualties by Road_Type



Casualties by Light condition

