

BANK LOAN REPORT | SUMMARY



VectorStock

VectorStock.com/28970053

Overview

Summary

Details

Select measure

Total Loan Applic...

States

All

Grade

All

Good vs Bad Loan

All

Total Loan Application

38.6K

MTD

4.31K

MTM

6.9%

Total Funded Amount

\$435.8M

MTD

\$54.0M

MOM

13.0%

Total Amount Recieved

\$473.1M

MTD

\$58.1M

MOM

15.8%

Avg Interest Rate

12.0%

MTD

12.4%

MOM

3.5%

Avg DTI

13.3%

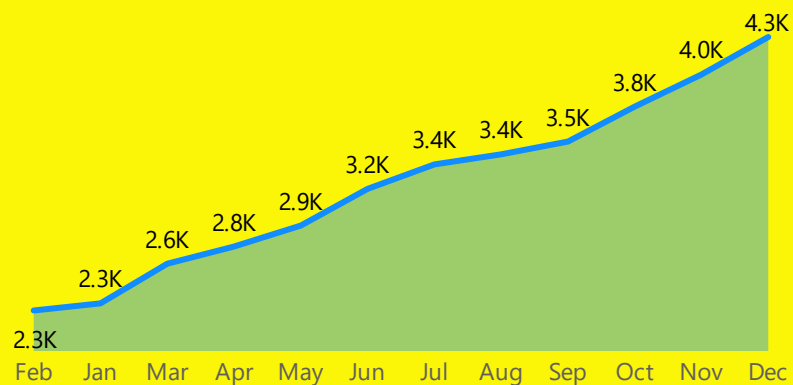
MTD

13.7%

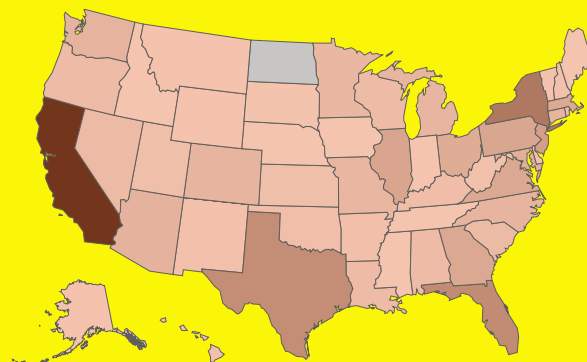
MOM

2.7%

Total Funded Amount by Month

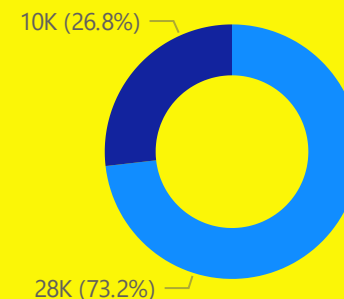


Total Funded Amount by State

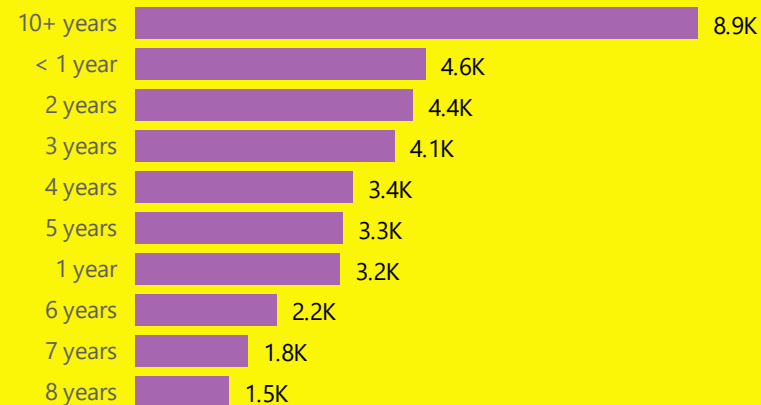


Total Funded Amount by Term

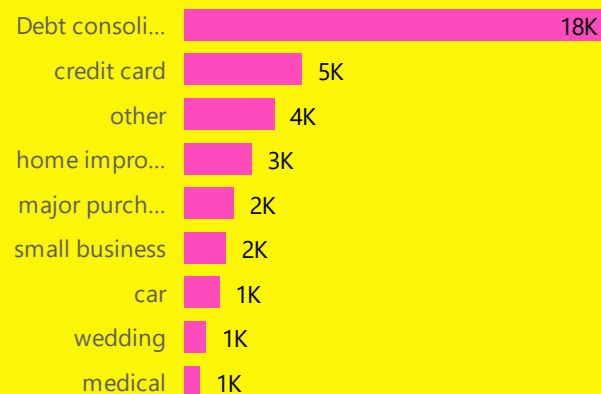
Term 36 months 60 months



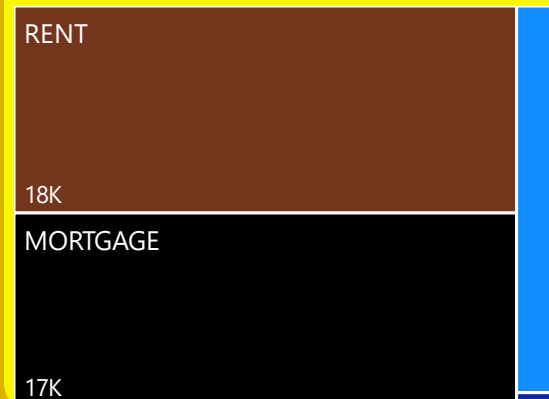
Total Loan Application by Employee Length



Total Loan Application by purpose



Total Loan Application by Home ownership





BANK LOAN REPORT | SUMMARY

Total Loan Application

38.6K

MTD

4.31K

MTM

6.9%

Total Funded Amount

\$435.8M

MTD

\$54.0M

MOM

13.0%

Total Amount Recieved

\$473.1M

MTD

\$58.1M

MOM

15.8%

Avg Interest Rate

12.0%

MTD

12.4%

MOM

3.5%

Avg DTI

13.3%

MTD

13.7%

MOM

2.7%

Overview

Summary

Details

States

All

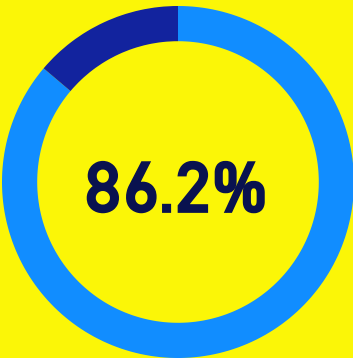
Grade

All

Purpose

All

Good Loan Issued



Good Loan Application

33.2K

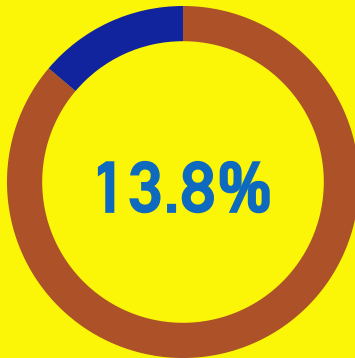
Good Loan Funded Amount

\$370.2M

Good Loan Recieved Amount

\$435.8M

Bad Loan



Bad Loan Application

5.3K

Bad Loan Funded Amount

\$65.5M

Bad Loan Recieved Amount

\$37.3M

Loan Status

Loan Status	Total Loan Application	Total funded Amount	Total Amount Recieved	MTD Funded Amount	MTD Total Amount Recieved	Avg Interest Rate	Avg DTI
Fully Paid	32145	\$351,358,350	\$411,586,256	\$41,302,025	\$47,815,851	11.64%	13.17%
Charged Off	5333	\$65,532,225	\$37,284,763	\$8,732,775	\$5,324,211	13.88%	14.00%
Current	1098	\$18,866,500	\$24,199,914	\$3,946,625	\$4,934,318	15.10%	14.72%
Total	38576	\$435,757,075	\$473,070,933	\$53,981,425	\$58,074,380	12.05%	13.33%



VectorStock

VectorStock.com/28970053

Overview

Summary

Details

Select measure

Total Loan Applic... ▼

States

All ▼

Grade

All ▼

Good vs Bad Loan

All ▼

BANK LOAN REPORT | SUMMARY

Total Loan Application

38.6K

MTD

4.31K

MTM

6.9%

Total Funded Amount

\$435.8M

MTD

\$54.0M

MOM

13.0%

Total Amount Recieved

\$473.1M

MTD

\$58.1M

MOM

15.8%

Avg Interest Rate

12.0%

MTD

12.4%

MOM

3.5%

Avg DTI

13.3%

MTD

13.7%

MOM

2.7%

Total Amount Recieved	Sum of installment	Sum of int_rate	Total funded Amount	Issue Date	Sub Grade	Grade	Home Ownership	Purpose	ID
\$704	32.55	0.11	\$1,000	Saturday, August 07, 2021	C2	C	MORTGAGE	wedding	113179
\$3,516	98.01	0.10	\$3,025	Thursday, October 07, 2021	C1	C	RENT	wedding	136316
\$5,395	149.87	0.08	\$4,800	Sunday, November 07, 2021	A3	A	RENT	wedding	152291
\$3,162	96.75	0.10	\$3,000	Sunday, November 07, 2021	B5	B	RENT	wedding	152663
\$11,290	315.30	0.11	\$9,600	Tuesday, December 07, 2021	C4	C	RENT	wedding	166437
\$10,479	290.24	0.10	\$9,000	Tuesday, December 07, 2021	B5	B	RENT	wedding	169525
\$932	93.23	0.12	\$2,800	Tuesday, December 07, 2021	D2	D	MORTGAGE	wedding	176062
\$14,581	405.03	0.13	\$12,000	Tuesday, December 07, 2021	D5	D	RENT	wedding	181590
\$11,344	315.12	0.08	\$10,000	Friday, January 08, 2021	A5	A	RENT	wedding	208827
\$4,302	124.89	0.08	\$4,000	Monday, February 08, 2021	A3	A	RENT	wedding	211586
\$17,460	485.00	0.10	\$15,000	Friday, January 08, 2021	B4	B	RENT	wedding	217723
\$4,699	130.54	0.11	\$4,000	Friday, January 08, 2021	C1	C	OWN	wedding	217987
\$1,518	70.17	0.11	\$2,150	Friday, January 08, 2021	C1	C	MORTGAGE	wedding	218343
\$7,831	217.52	0.07	\$7,000	Friday, January 08, 2021	A2	A	MORTGAGE	wedding	237776
\$8,689	241.41	0.10	\$7,500	Friday, January 08, 2021	B3	B	RENT	wedding	237880
\$3,384	94.01	0.08	\$3,000	Monday, February 08, 2021	A3	A	RENT	wedding	248108
\$18,593	856.63	0.14	\$25,000	Monday, March 08, 2021	E1	E	RENT	wedding	249955
\$18,521	514.48	0.10	\$16,000	Monday, March 08, 2021	B2	B	RENT	wedding	268516
\$12,081	338.10	0.13	\$10,000	Monday, March 08, 2021	D3	D	MORTGAGE	wedding	279242
\$14,606	405.72	0.13	\$12,000	Monday, March 08, 2021	D3	D	RENT	wedding	281651