

151

Total Hospital

2.65

Average LOS days

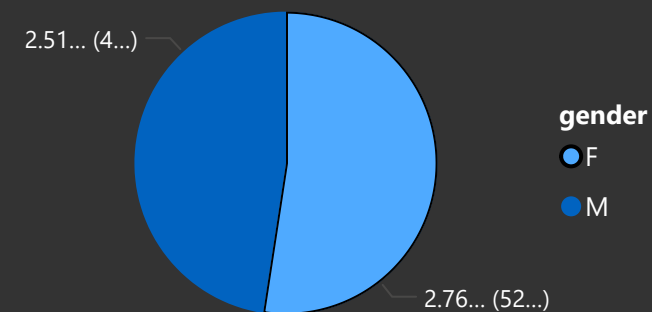
26.29K

Totalcharges

627

Total Surgeons

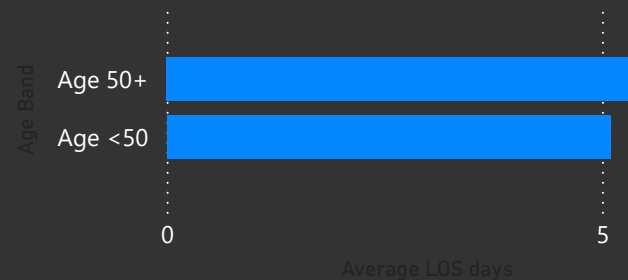
Average LOS days by gender



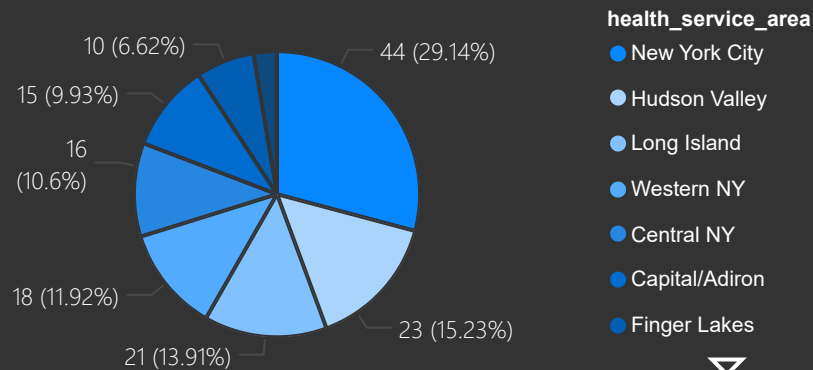
Average LOS days by Age Band and gender

gender

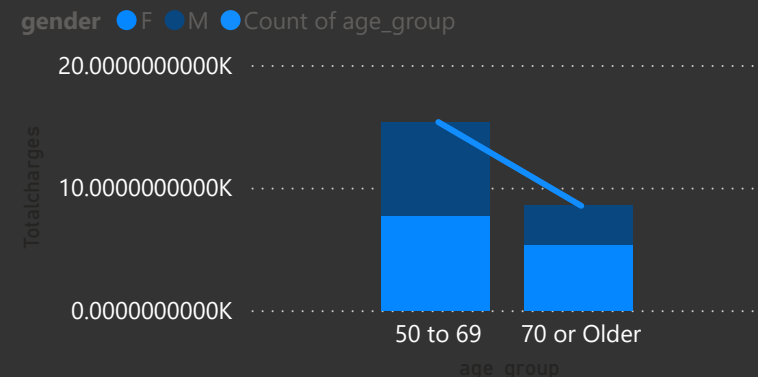
- F
- M



Total Hospital by health_service_area



Totalcharges and Count of age_group by age_group and gender





health_service_area

Long Island

Key influencers Top segments



What influences Average
LOS days to

Increase



No influencers found. Try adding some more
fields into 'Explain by'.

25.24K

average discharge cost

21

Total Hospital

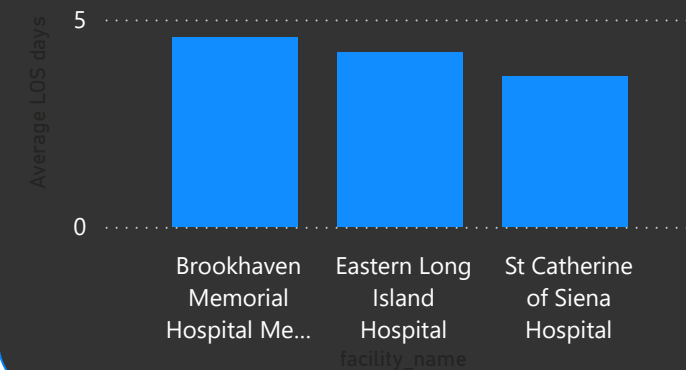
20.72%

% Var Average Cost per ...

4.72%

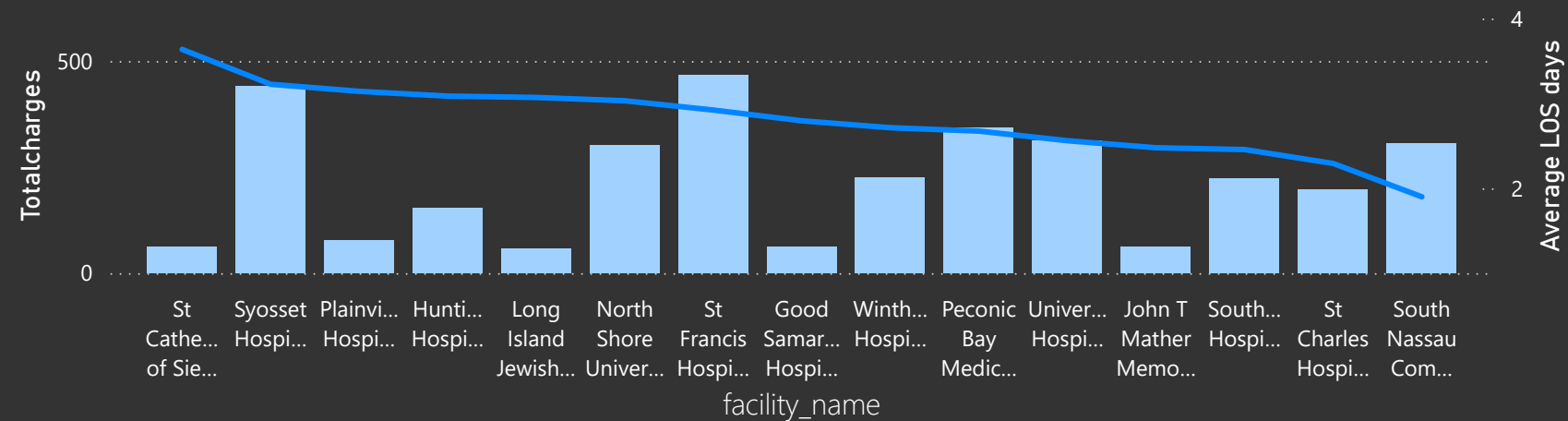
% Var Average LOS DAY

Top 3: Highest Avg LOS Days



Totalcharges, Average LOS days and Total Surgeons by facility_name

Totalcharges Average LOS days





health_service_area

Long Island

25.24K

average discharge cost

21

Total Hospital

Key influencers Top segments

What influences average discharge cost to

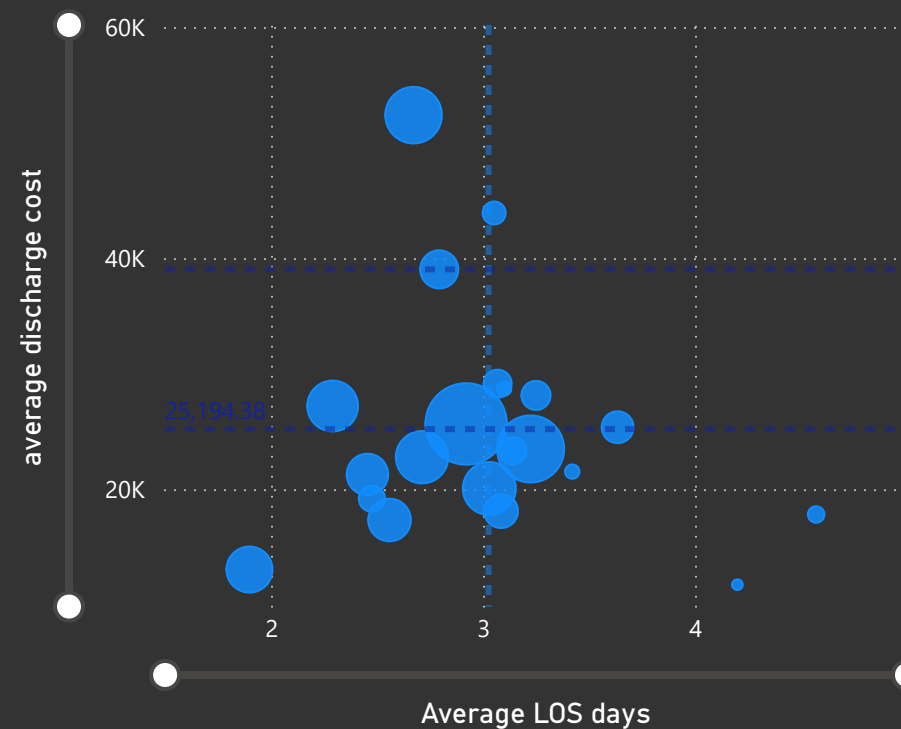
Increase



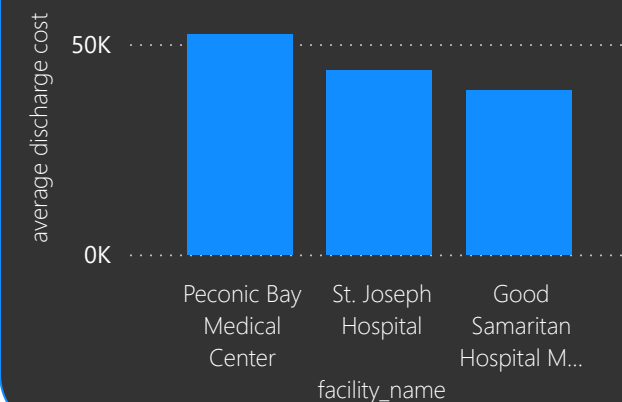
No influencers found. Try adding some more fields into 'Explain by'.

Average LOS vs Average Cost per Discharge by Hospital

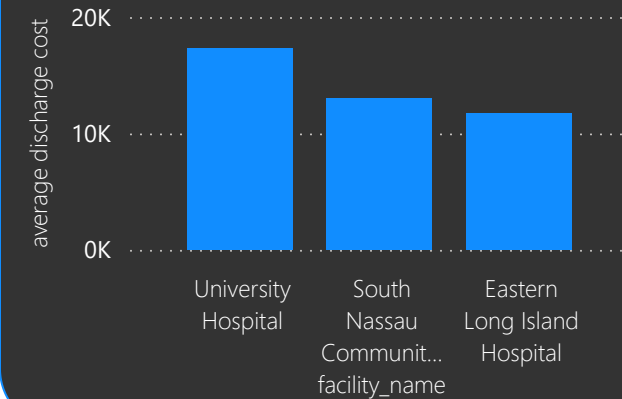
health_service_a... Long Island



Top 3: Highest Avg Cost per Discharge



Bottom 3: Lowest Avg Cost per Discharge

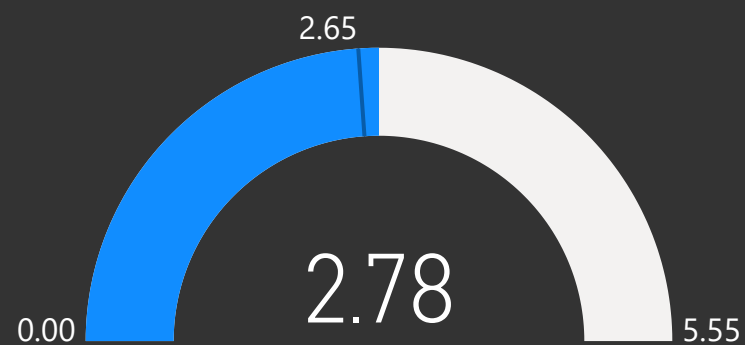




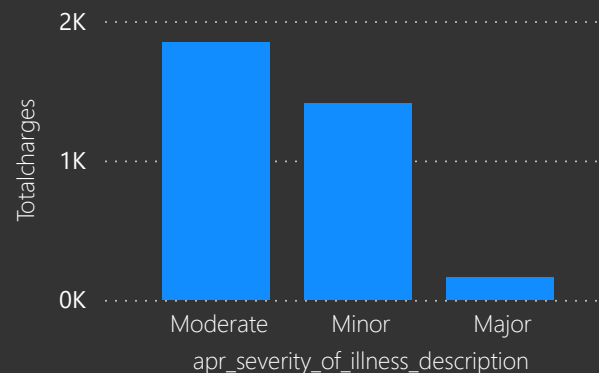
health_service_area

Long Island

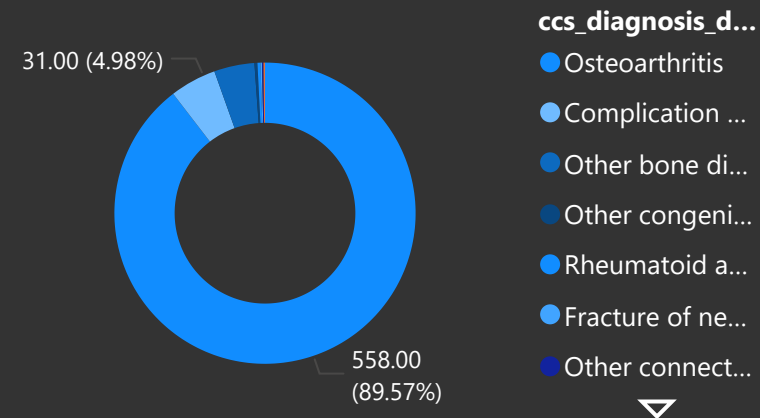
Average LOS Days and Average LOS Days ALL



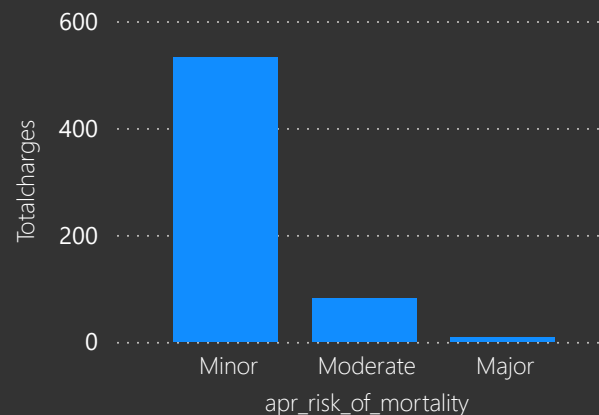
Total Discharges by apr_severity_of_illness_description



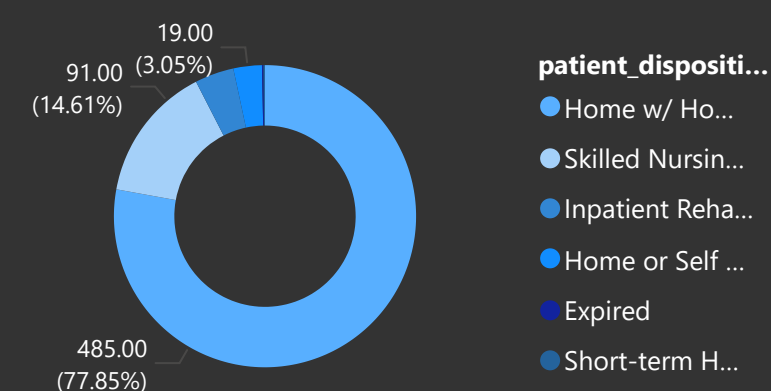
Total Discharges by ccs_diagnosis_description



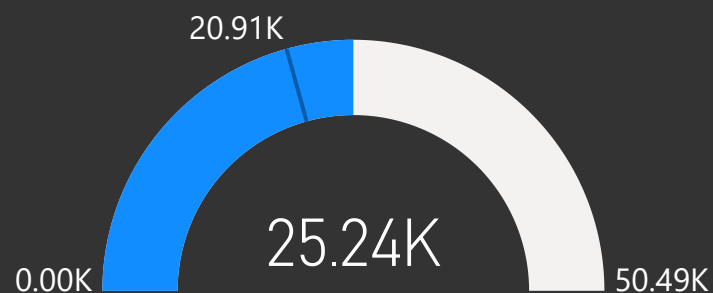
Bottom 3: Lowest Avg Cost per Discharge



Total Discharges by ccs_diagnosis_description



Average Cost per Discharge and Average Cost per Discharge ALL





health_service_area	facility_name	average discharge cost	Average LOS days	% Var Average LOS DAY	% Var Average Cost per Discharge
Capital/Adiron	Adirondack Medical Center-Saranac Lake Site	27,654.99	3.23	21.97%	32.26%
Capital/Adiron	Albany Medical Center Hospital	14,991.61	2.14	-19.28%	-28.31%
Capital/Adiron	Alice Hyde Medical Center	12,072.08	1.68	-36.57%	-42.27%
Capital/Adiron	Aurelia Osborn Fox Memorial Hospital	16,142.37	3.58	35.15%	-22.80%
Capital/Adiron	Columbia Memorial Hospital	13,104.06	2.67	0.58%	-37.33%
Capital/Adiron	Ellis Hospital	14,182.32	2.77	4.35%	-32.18%
Capital/Adiron	Glens Falls Hospital	15,824.77	3.46	30.68%	-24.32%
Capital/Adiron	Mary Imogene Bassett Hospital	18,506.68	3.03	14.30%	-11.50%
Capital/Adiron	Nathan Littauer Hospital	16,206.92	3.28	23.79%	-22.49%
Capital/Adiron	Samaritan Hospital	10,650.45	3.22	21.35%	-49.07%
Capital/Adiron	Saratoga Hospital	12,890.85	2.69	1.50%	-38.35%
Capital/Adiron	Seton Health System - St Marys Campus	11,866.90	3.00	13.15%	-43.25%
Capital/Adiron	St Peters Hospital	12,105.15	1.98	-25.44%	-42.11%
Capital/Adiron	St. Mary's Healthcare	8,493.72	2.28	-14.09%	-59.38%
Capital/Adiron	The University of Vermont Health Network - Champlain Valley Physicians	9,566.81	2.50	-5.71%	-54.25%
Central NY	Auburn Memorial Hospital	15,002.34	3.09	16.58%	-28.25%
Central NY	Cayuga Medical Center at Ithaca	21,662.05	4.26	60.74%	3.59%
Central NY	Claxton-Hepburn Medical Center	11,421.13	3.05	14.86%	-45.38%
Central NY	Community Memorial Hospital Inc	12,904.12	1.73	-34.67%	-38.29%
Central NY	Cortland Regional Medical Center Inc	26,743.64	4.00	50.86%	27.90%
Central NY	Crouse Hospital	13,773.17	2.60	-2.08%	-34.13%
Central NY	Faxton-St Lukes Healthcare St Lukes Division	25,947.25	2.41	-9.04%	24.09%
Central NY	Massena Memorial Hospital	16,942.66	3.50	32.01%	-18.97%
Central NY	Oneida Healthcare Center	15,598.12	3.55	33.72%	-25.40%
Central NY	Oswego Hospital	17,943.05	3.92	47.72%	-14.19%
Central NY	Rome Memorial Hospital, Inc	15,116.11	2.91	9.72%	-27.71%
Total		20,910.35	2.65	0.00%	0.00%