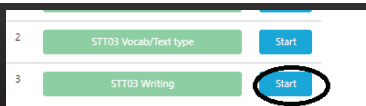


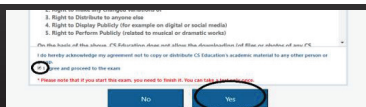
Writing Submission Guidelines

STEP 1



Click '**Start**' button.

STEP 2



Click '**Yes**' button.

STEP 3




Read the question.

STEP 4



Click the link to download the answer sheet.

STEP 5

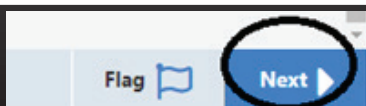


Print the test paper.

STEP 6

Write for a maximum of 20 minutes on the printed writing answer sheet.
Students have 10 minutes for preparation and 20 minutes for writing response.
The system will close automatically after 30 minutes.
Once the 'Next' button is clicked, Students will not be able to see the question again.

STEP 7



After completing the writing,
Click the '**Next**' button.

STEP 8



Click '**Confirm**' button.

STEP 9

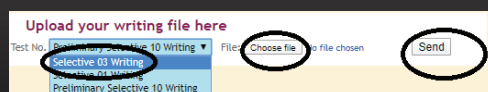
Scan writing answer sheet and save onto the computer.

STEP 10



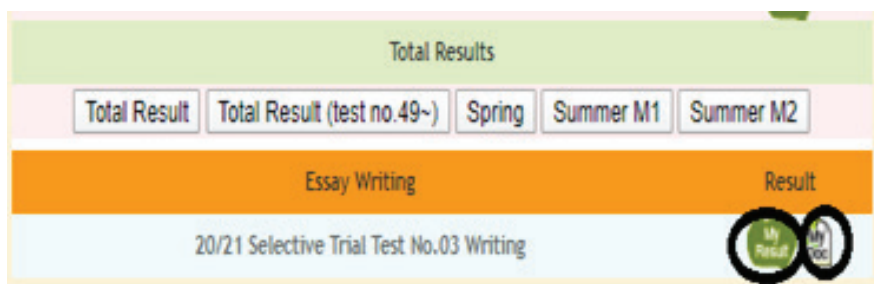
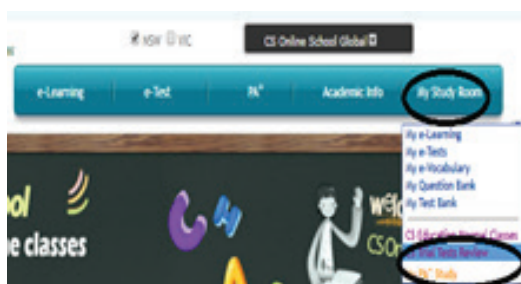
Go to csonlineschool.com.au >
Click '**My study room**' > Click '**CS Trial test review**'

STEP 11



Select the Test number, choose scanned file and click '**Send**' button.

► Online Review



CSONLINESCHOOL.COM.AU > MY STUDY ROOM > CS TRIALTESTS REVIEW