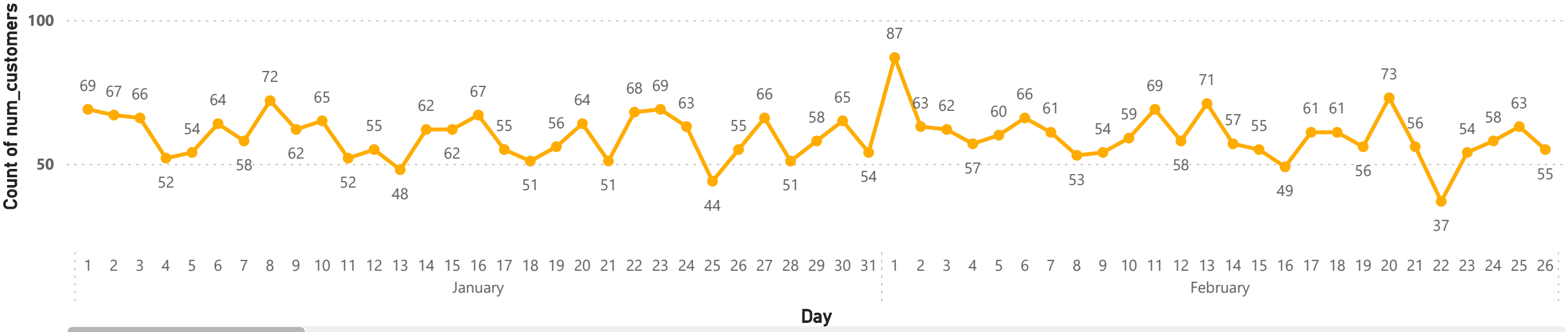
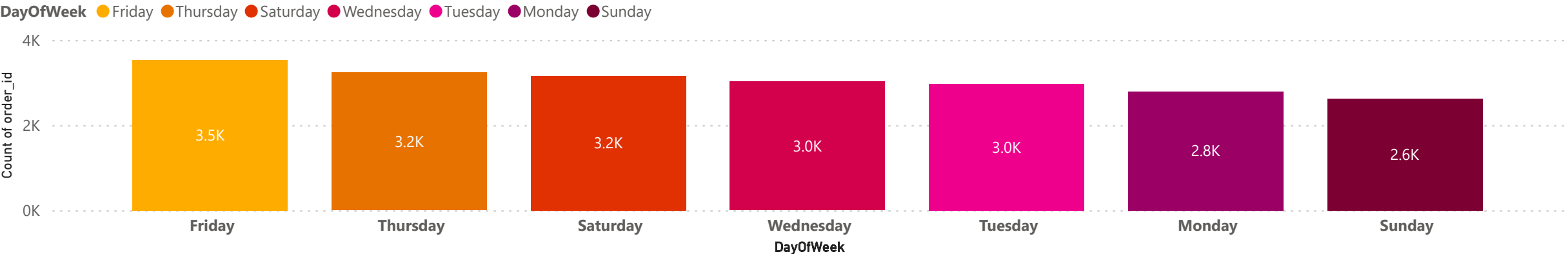


Pizza Sales Dashboard

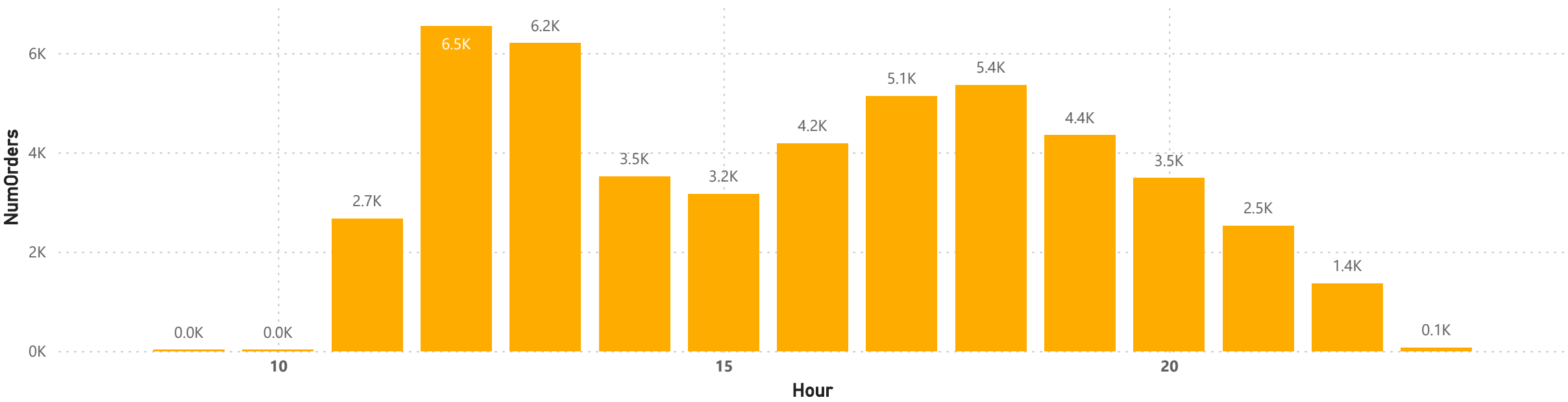
Number of Customers per Day



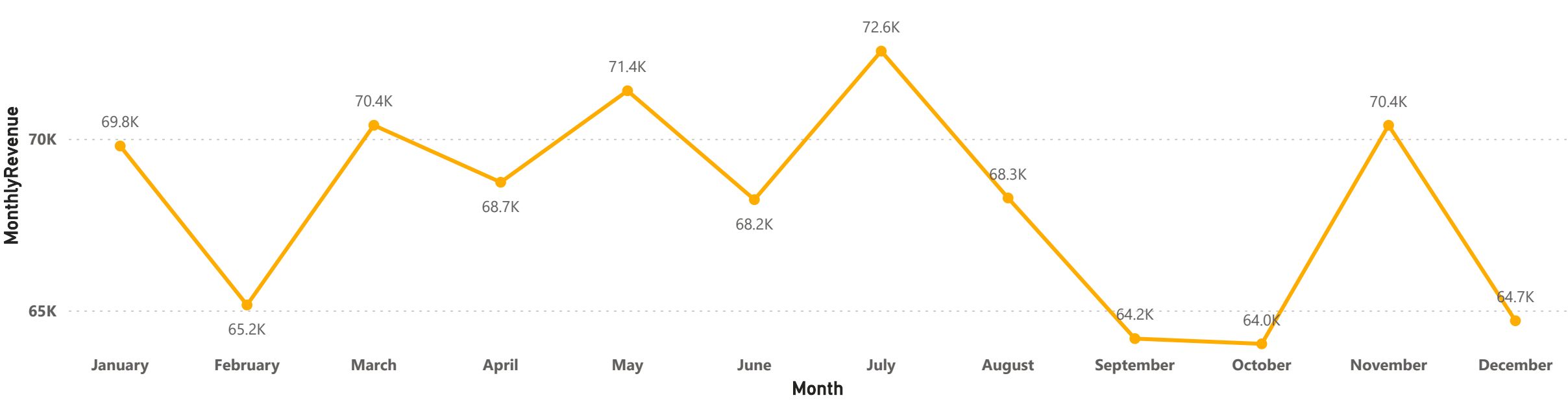
Number of Customers per Day



Number of Orders per Hour



Monthly Revenue



Date

1/1/2015 12/31/2015

Size

L S XXL

M XL

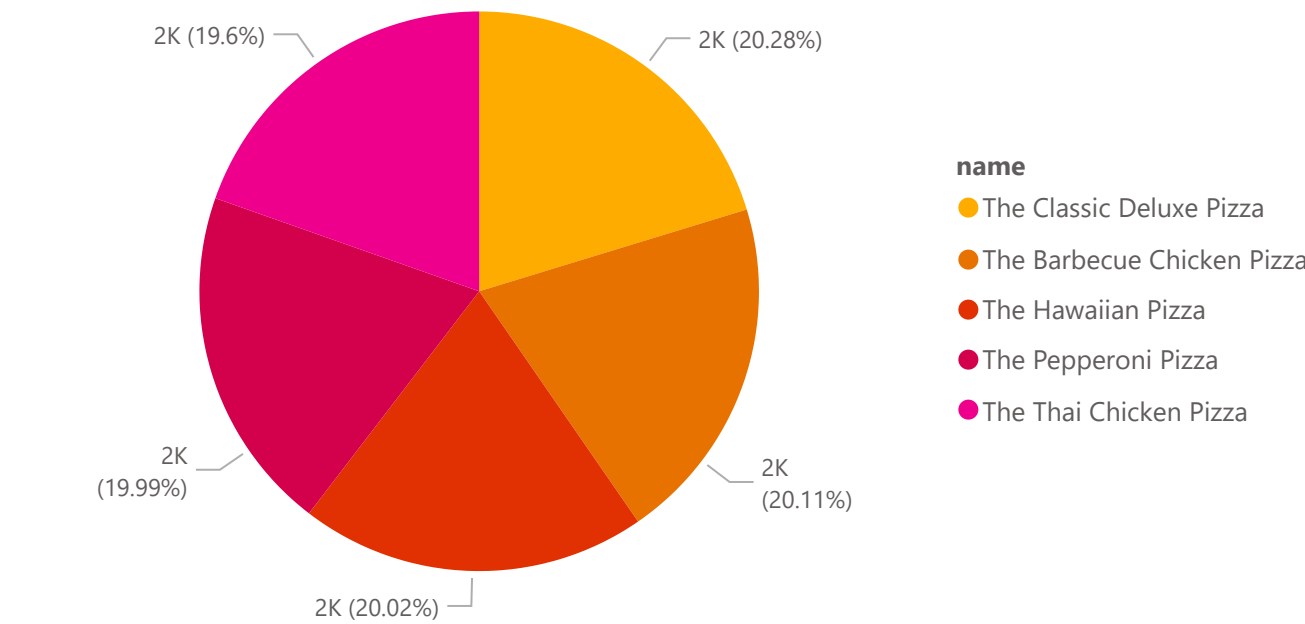
2.32

Average Pizzas Per Order

\$817.86K

Total Revenue

Top 5 Bestselling Pizzas



Name

Quantity

The Barbecue Chicken Pizza	2432
The Big Meat Pizza	1914
The Brie Carre Pizza	490
The Calabrese Pizza	937
The California Chicken Pizza	2370
The Chicken Alfredo Pizza	987
The Chicken Pesto Pizza	973
The Classic Deluxe Pizza	2453
The Five Cheese Pizza	1409
The Four Cheese Pizza	1902
The Greek Pizza	1420
The Green Garden Pizza	997
The Hawaiian Pizza	2422
The Italian Capocollo Pizza	1438
The Italian Supreme Pizza	1884
The Italian Vegetables Pizza	981

Name

The Barbecue Chicken Pizza	The Mexicana Pizza
The Big Meat Pizza	The Napolitana Pizza
The Brie Carre Pizza	The Pepper Salami Pizza
The Calabrese Pizza	The Pepperoni Pizza
The California Chicken Pizza	The Pepperoni, Mushroom, and ...
The Chicken Alfredo Pizza	The Prosciutto and Arugula Pizza
The Chicken Pesto Pizza	The Sicilian Pizza
The Classic Deluxe Pizza	The Soppresata Pizza
The Five Cheese Pizza	The Southwest Chicken Pizza
The Four Cheese Pizza	The Spicy Italian Pizza
The Greek Pizza	The Spinach and Feta Pizza
The Green Garden Pizza	The Spinach Pesto Pizza
The Hawaiian Pizza	The Spinach Supreme Pizza
The Italian Capocollo Pizza	The Thai Chicken Pizza
The Italian Supreme Pizza	The Vegetables + Vegetables Pizza
The Italian Vegetables Pizza	
The Mediterranean Pizza	