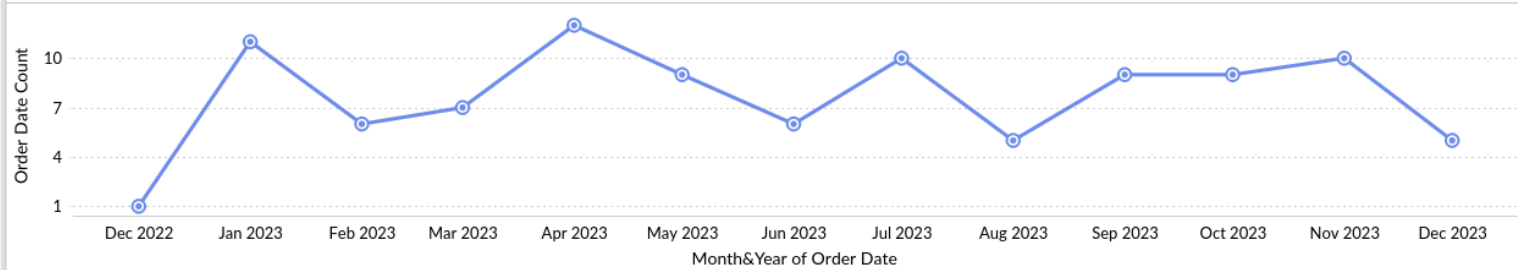
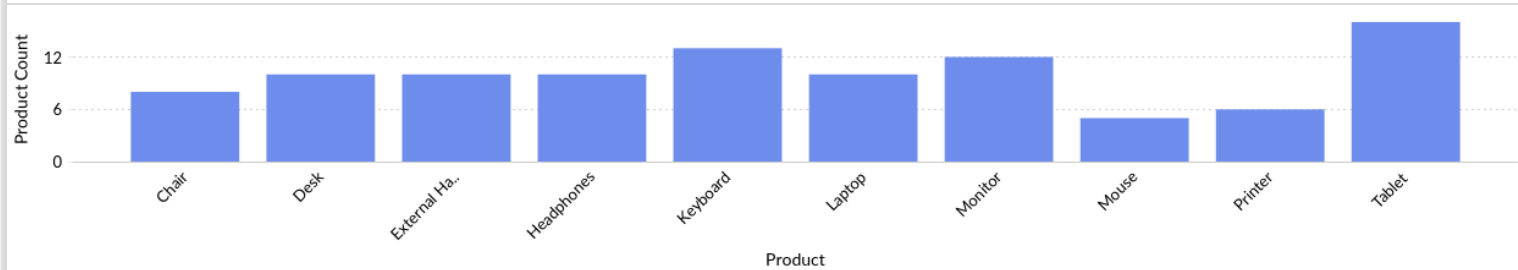


Coursera

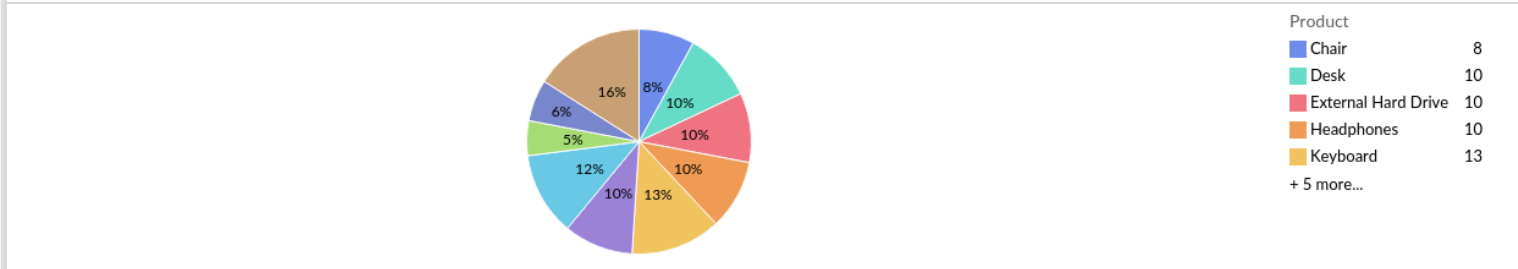
Ordered Quantity over the months



Top 10 Products



Contribution of each product to total sales



Total Quantity Ordered and Number of unique Product

Total Quantity Ordered	Product Distinct Count
523	10

electronics_dataset

Order ID	Product	Quantity Ordered	Price Each	Order Date
1	Monitor	1	150.89	2023-10-07
2	Keyboard	4	36.51	2023-01-03
3	Monitor	9	26.52	2023-08-31
4	Desk	1	15.66	2023-01-23
5	Keyboard	4	106.02	2023-05-26
6	Laptop	9	47.78	2023-02-14

[More](#)

Expanded Views

electronics_dataset

Order ID	Product	Quantity Ordered	Price Each	Order Date
1	Monitor	1	150.89	2023-10-07
2	Keyboard	4	36.51	2023-01-03
3	Monitor	9	26.52	2023-08-31
4	Desk	1	15.66	2023-01-23
5	Keyboard	4	106.02	2023-05-26
6	Laptop	9	47.78	2023-02-14
7	Tablet	7	51.88	2023-10-05
8	External Hard Drive	5	163.79	2023-07-29
9	Laptop	3	142.65	2023-01-06
10	Headphones	5	39.54	2023-07-24
11	Headphones	2	27.62	2023-06-02
12	Monitor	6	171.02	2023-11-07
13	External Hard Drive	5	163.35	2023-09-12
14	Chair	9	33.72	2023-01-15
15	Desk	2	114.89	2023-08-12
16	External Hard Drive	6	119.7	2023-08-10
17	Monitor	1	135.64	2023-11-08
18	Printer	2	172.51	2023-01-31
19	Monitor	7	62.81	2023-09-27
20	Headphones	3	80.33	2023-11-19
21	Keyboard	5	143.35	2023-04-29
22	Monitor	10	130.65	2023-06-28
23	Tablet	4	41.05	2023-11-03
24	Desk	5	198.01	2023-08-12
25	Tablet	4	140.08	2023-09-10
26	Laptop	4	166.14	2023-12-09
27	Headphones	7	60.87	2023-10-12
28	Keyboard	10	176.51	2023-07-07
29	Headphones	4	134.53	2023-06-05
30	Desk	8	37.15	2023-04-18
31	Mouse	4	151.55	2023-07-03
32	Tablet	5	151.93	2023-07-30
33	Desk	10	85.89	2023-07-02
34	Keyboard	3	106.81	2023-04-27
35	Monitor	1	173.61	2023-10-27
36	Mouse	3	160.5	2023-04-20
37	Desk	10	22.07	2023-03-12
38	Desk	10	199.26	2023-01-31
39	Tablet	5	194.5	2023-05-09
40	Laptop	2	139.52	2023-05-03
41	Tablet	5	156.03	2023-03-16
42	Headphones	2	65.77	2023-02-06
43	Mouse	8	10.62	2023-12-24
44	Printer	9	154.77	2023-05-16
45	Tablet	2	175.4	2023-08-22
46	Printer	9	125.7	2023-03-13
47	Mouse	6	154.88	2023-11-09
48	Tablet	9	184.51	2023-11-01
49	External Hard Drive	6	102.84	2023-03-31
50	Monitor	6	176.96	2023-05-19
51	Printer	4	21.01	2023-12-10
52	External Hard Drive	2	26.27	2023-06-24
53	Chair	2	195.82	2023-10-31

54	Tablet	3	34.39	2023-07-07
55	Chair	9	41.37	2023-02-16
56	Tablet	10	90.4	2023-12-09
57	Keyboard	9	153.5	2023-01-10
58	Keyboard	5	85.81	2023-04-14
59	Headphones	8	180.93	2023-09-03
60	Chair	2	57.1	2023-05-03
61	Monitor	6	14	2023-06-02
62	Tablet	4	121.8	2023-04-01
63	Laptop	2	144.49	2023-02-23
64	Laptop	4	22.81	2023-10-20
65	Laptop	6	23.46	2023-11-19
66	Keyboard	5	137.11	2023-03-28
67	Keyboard	9	35.14	2023-09-28
68	External Hard Drive	10	99.81	2023-09-01
69	Chair	7	46.18	2023-02-06
70	Monitor	7	77.32	2023-10-04
71	Desk	8	174.13	2023-04-02
72	Laptop	2	21.52	2023-10-20
73	Headphones	2	57.24	2023-07-22
74	Keyboard	9	95.24	2023-05-21
75	Desk	3	62.92	2023-01-15
76	Keyboard	2	94.19	2023-11-13
77	Tablet	2	19.61	2023-06-08
78	Tablet	1	194.11	2023-10-16
79	Keyboard	3	87.22	2023-03-04
80	Chair	4	174.28	2023-07-31
81	Laptop	3	82	2023-05-17
82	Desk	5	186.04	2023-04-03
83	Chair	5	90.37	2023-09-04
84	Tablet	8	39.41	2023-01-23
85	Printer	4	194.05	2023-01-12
86	External Hard Drive	9	21.58	2022-12-30
87	Headphones	1	19.53	2023-05-05
88	Chair	9	184.68	2023-03-25
89	Tablet	3	20.81	2023-04-19
90	Tablet	2	171.76	2023-04-04
91	Monitor	10	22.91	2023-11-04
92	Keyboard	7	32.78	2023-04-25
93	External Hard Drive	4	119.99	2023-09-07
94	Laptop	10	25.58	2023-07-24
95	External Hard Drive	10	109.33	2023-01-03
96	Printer	4	137.25	2023-04-23
97	Headphones	4	60.47	2023-11-01
98	Mouse	5	96.87	2023-12-11
99	Monitor	1	97.07	2023-02-24
100	External Hard Drive	2	23.92	2023-09-04