
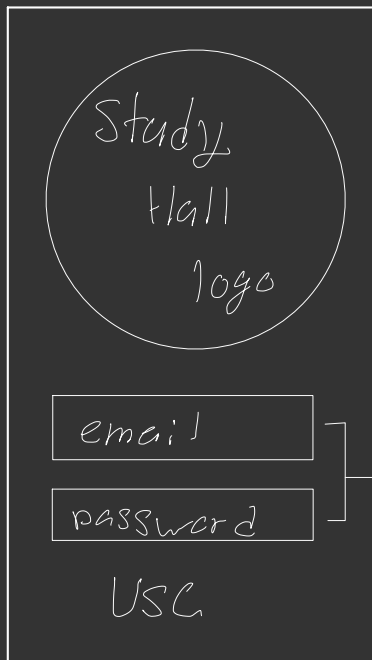


1.



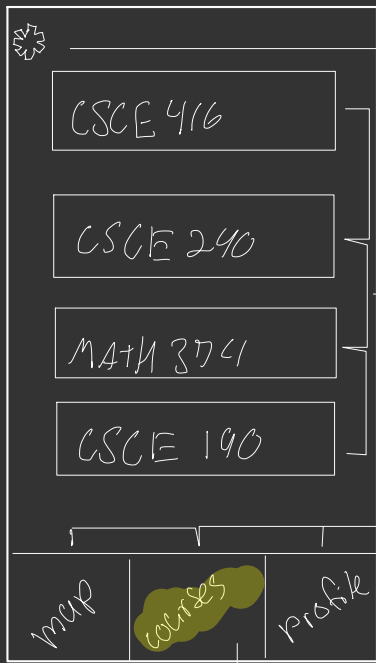
Shows schools based on
current gps location

2.



using
existing
school info
by connecting
to system

3.



settings menu

current enrolled
classes

navigation menu

opens to courses by default

view after picking a class

4.)

←

CSC E 140

- Latest Hw/
Announcement

- message if
a study session
is created or not

Create study
event

map

courses

profile

message can be customized
by prof.

scrollable list showing
scheduled events

view after clicking create event

5.)

←

CSC E 140

- Option to
set date/time

Box saying
what will be
studied

next

map


courses

profile

Description box for student

Button to take you to
room selection

6.)



- 3D top down map of campus similar to campus map

- Buildings are clickable

- Pan around to see other locations

After picking building

7.)



List study rooms in building

Room selected screen

8.)

←

Room 319


- list date/time
- list building
- list nearby accommodations

Schedule

info such as restrooms, vending machines, tables or amount of seats

sends notification to others in class about scheduled event

9.)



Leconte College

login

register


map

courses

profile

Shows campus map and accessible buildings

10.)



picture

- Name / ID

- Major

Friends

About Box

map

courses

profile

1st other students added
by ID

Student put in info
about them self

11.)

friends menu

←

+ ▢

- List friends
by name / profile
pic

- when clicked
it pulls up their
profile

add friend by ID

Settings menu

12.)

Settings

- Location 
- Notifications 
- Dark Mode 

Terms and
services

Link to tos

Log out

Log out button