



# Formação Power BI Analyst

Desafio de Projeto da DIO

## Sales Report

Selecione a data:

01/09/2013



01/12/2014



118,73 Mi

Total de Vendas

1,13 Mi

Unidades Vendidas

9,21 Mi

Soma de Descontos

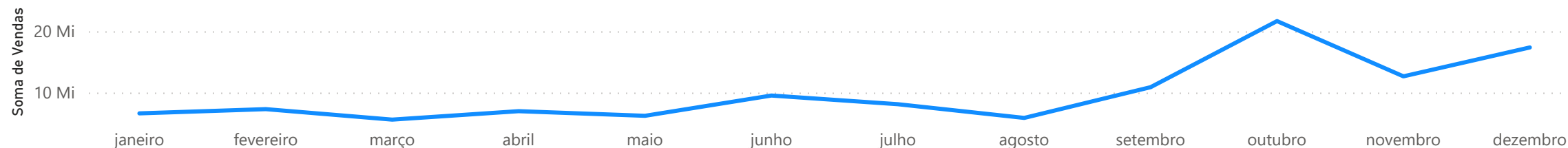
9,21 Mi

Soma de Descontos

101,83 Mi

Soma de COGS

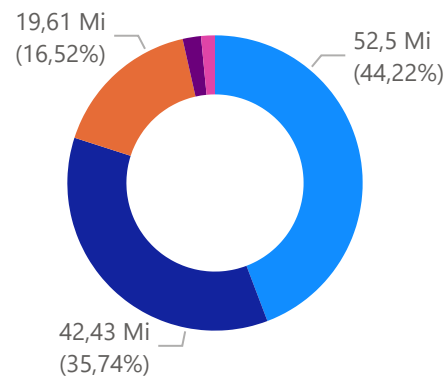
### Soma de Vendas por Mês



### Vendas x Segmento

Bar

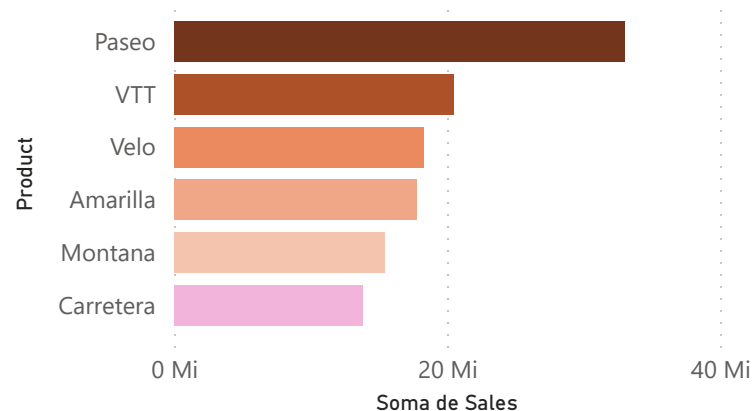
Pie



#### Segment

- Government
- Small Business
- Enterprise
- Midmarket
- Channel Part...


### Vendas x Produto



### Vendas x Pais

Treemap

Map

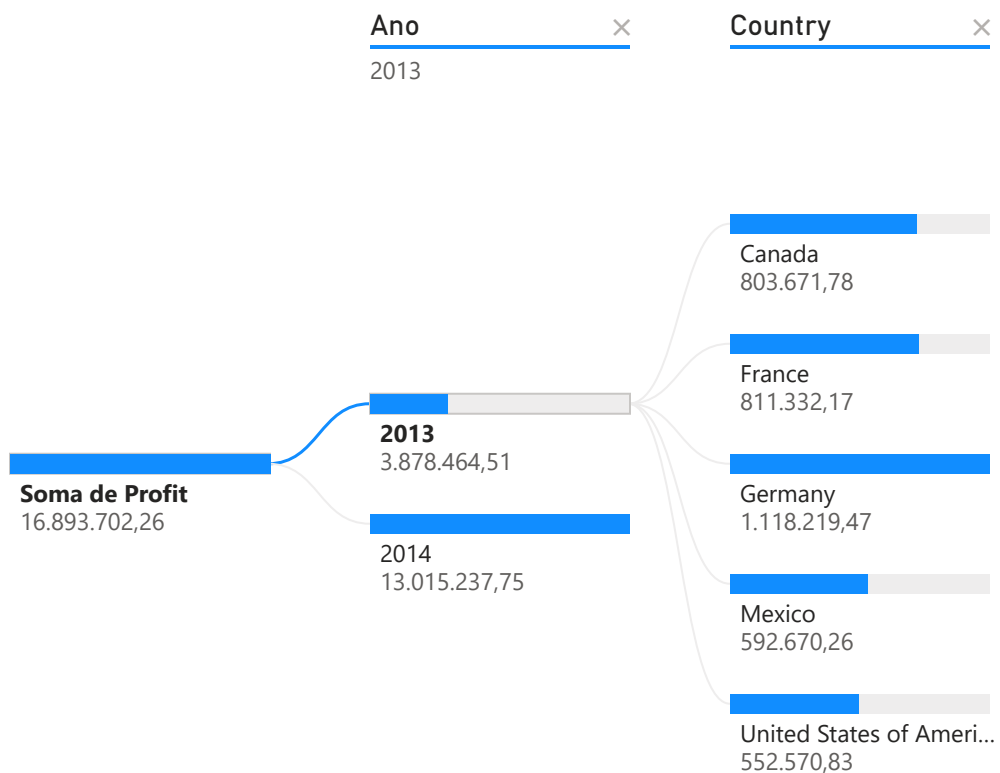




## Report de Lucro Detalhado

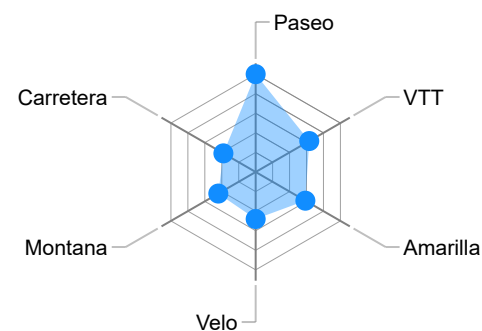
2013

2014




### Lucro x Produto

● Soma de Profit



### Lucro x Segmento



### Lucro x Trimestre

● Aumentar ● Diminuir ● Total

