

Credit card Transaction Report

Q4

Q3

Q2

Q1

week_start_date

All

Med

Low

High

F

M

Silver

Blue

Gold

Platinum

Revenue

55M

Total Interest

7.8M

Amount

7.84M

Count

656K

card_category	Sum of Revenue	Sum of total_trans_amt	Sum of interest_earned
---------------	----------------	------------------------	------------------------

Blue	46139398	36957875	64,95,887.74
------	----------	----------	--------------

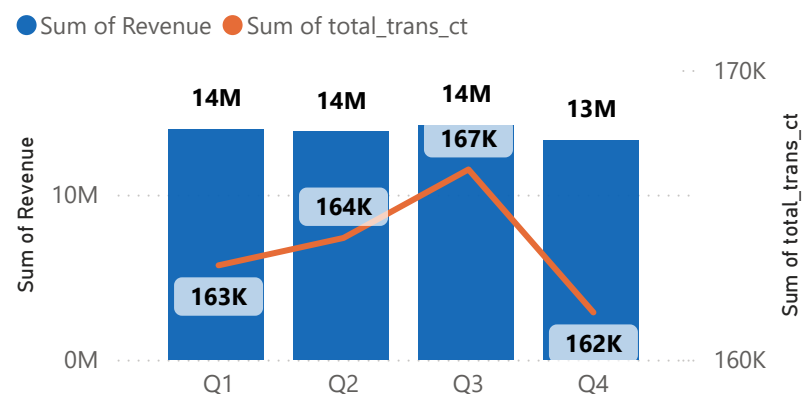
Gold	2454072	2024078	3,73,784.16
------	---------	---------	-------------

Platinum	1135608	953314	1,61,629.05
----------	---------	--------	-------------

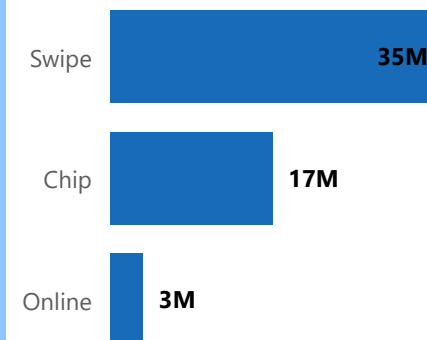
Silver	5586332	4586746	8,12,081.28
--------	---------	---------	-------------

Total	55315410	44522013	78,43,382.23
--------------	-----------------	-----------------	---------------------

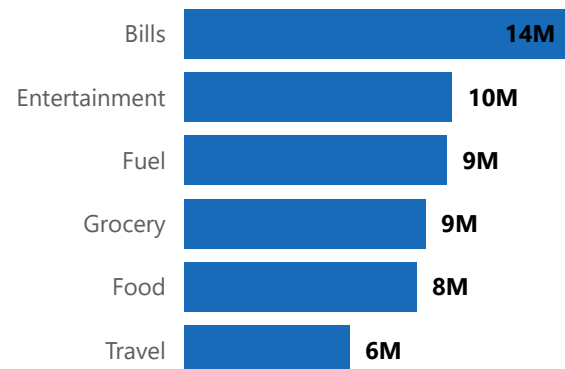
QTR Revenue and total trans count



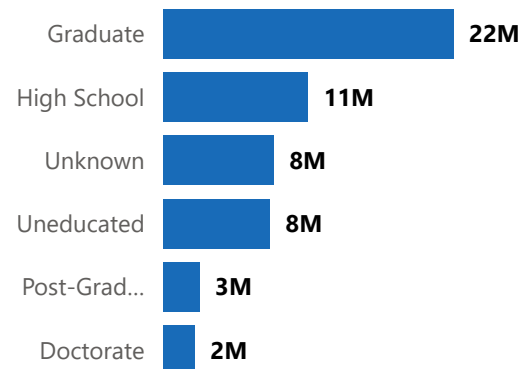
Revenue by Customer type



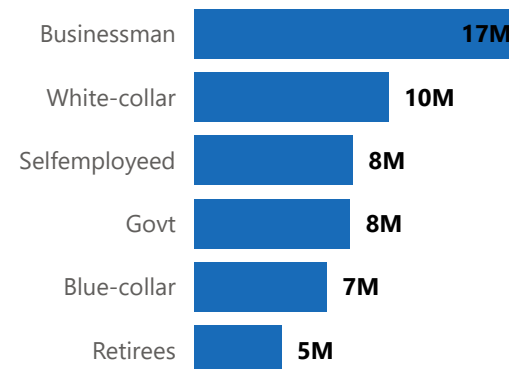
Revenue by Expenditure Type



Revenue by Education type



Revenue by Customer type



Revenue by Card category

