

Credit Card Transactions Report

Week_Num

All

\$56.52M

Total Revenue

\$45.53M

Total Interest

667K

Tranaction Count

\$45.53M

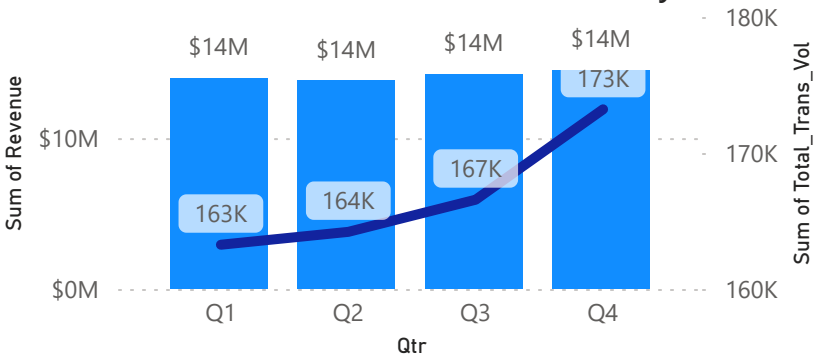
Total Tranaction Amt

F

M

Card_Category	Revenue	Total Transaction Amount	Sum of Interest_Earned
Blue	\$4,71,88,611.62	\$3,78,40,749	\$66,14,172.62
Gold	\$25,33,682.16	\$20,91,362	\$3,84,755.16
Platinum	\$11,35,608.05	\$9,53,314	\$1,61,629.05
Silver	\$56,59,108.98	\$46,47,596	\$8,21,922.98

Revenue and Transaction Count by Qtr



Q4

Q3

Q1

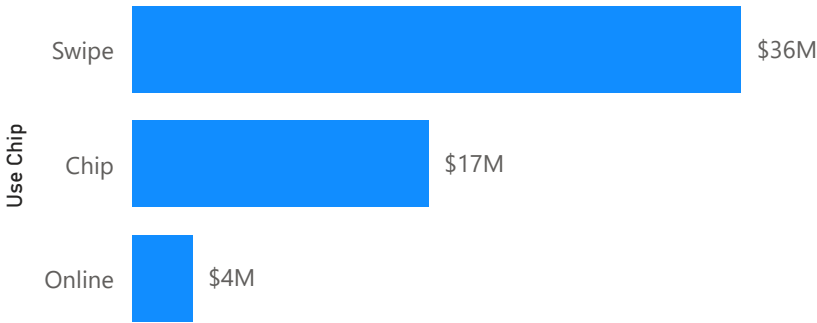
Q2

Chip

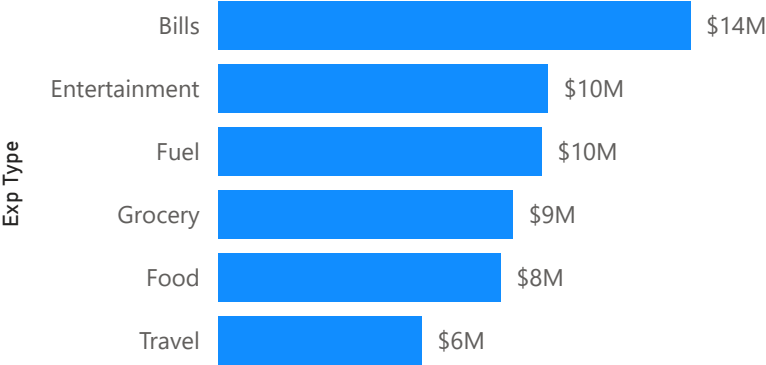
Online

Swipe

Revenue by Transaction Type



Revenue by Exp Type



Revenue by Card Category

