

1



Nro Terapia (delta giorno prec.)



205.463 (+1872)

dati-regione

1

2

4

7

8

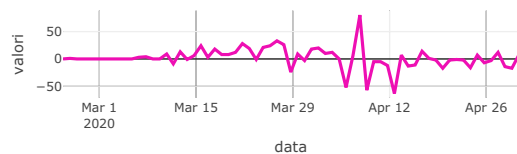
9

10

Data	Terapia	Ricoverati	Tot Ospedalizzati	Isolamento	Tot Positivi	Nuovi Positivi	Dimessi	Deceduti	Tot Casi	Tamponi
2020-04-30	13	126	139	663	802	11	1441	275	2518	41297
2020-04-29	14	119	133	712	845	9	1388	274	2507	40218
2020-04-28	15	136	151	759	910	2	1316	272	2498	39130
2020-04-27	16	150	166	774	940	15	1286	270	2496	38640

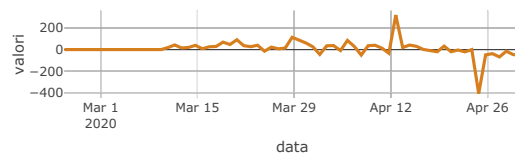
2

RICOVERATI



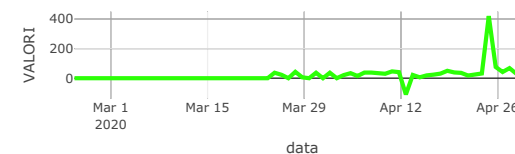
4

ISOLAMENTO



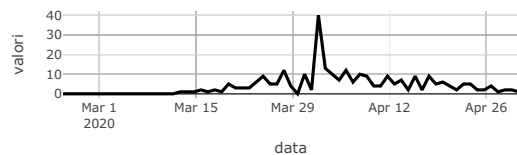
7

DIMESSI



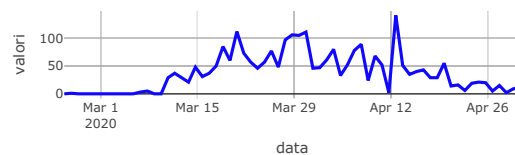
8

DECEDUTI



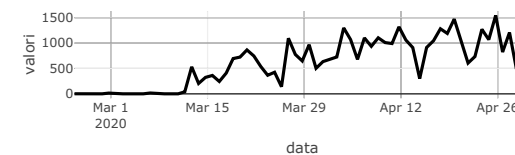
9

CASI TOTALI



10

TAMPONI



Pandemia COVID-19 ITALIA

- INCREMENTI GIORNALIERI -



1

INCREMENTO GIORNALIERO TERAPIA INTENSIVA

