

Shipping Cost & Delivery Performance Dashboard

Carrier

Amazon Logistics

DHL

FedEx

Ship_Month

1

3

5

2

4

6

Origin_Warehouse

☐ Warehouse ATL

☐ Warehouse B...

☐ Warehouse CHI

☐ Warehouse D...

☐ Warehouse H...

☐ Warehouse LA

☐ Warehouse M...

☐ Warehouse N...

153

Total Shipments

203.62

Avg Cost

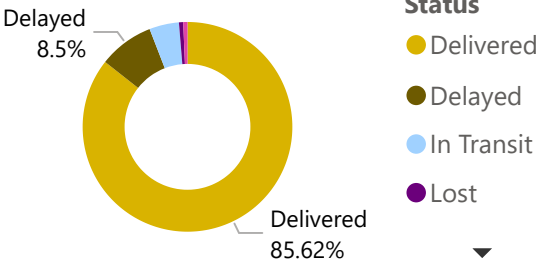
0.17

Avg Cost per Mile

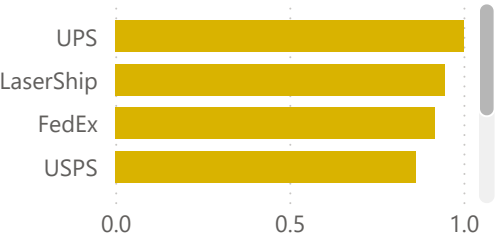
0.86

Delivery Rate (%)

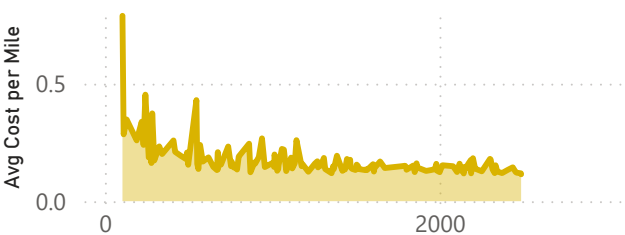
Shipment Status Distribution



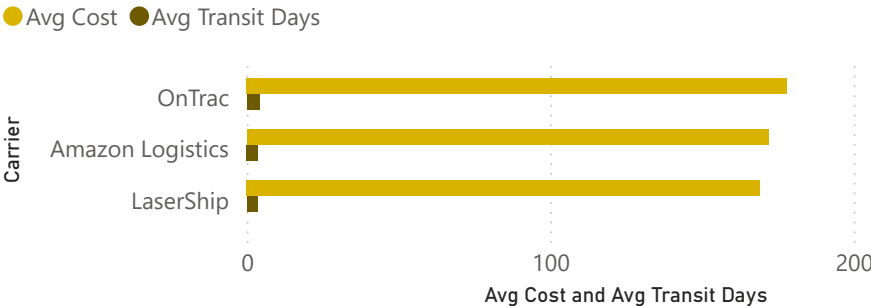
Delivery Rate (%) by Carrier



Avg Cost per Mile by Distance_miles



Carrier Cost vs Transit Time Comparison



Average Transit Time by Distance Range

