

LEARN AND PLAY FOR CHILDREN WITH DISABILITIES

A PROJECT REPORT

Submitted by

AZHAGINIYAN A

HETESHSARAN S

SHERWIN A

VIGNESH R —--

In partial fulfilment of requirements for the award of the course

AGB1121–DESIGN THINKING

BACHELOR OF ENGINEERING

IN

COMPUTER SCIENCE AND ENGINEERING

(ARTIFICIAL INTELLIGENCE AND MACHINE LEARNING)



**K. RAMAKRISHNAN COLLEGE OF
ENGINEERING
(AUTONOMOUS)
SAMAYAPURAM, TRICHY**



**ANNA UNIVERSITY
CHENNAI 600 025**

DECEMBER 2024

LEARN AND PLAY FOR CHILDREN WITH DISABILITIES

PROJECT WORK

Submitted by

AZHAGINIYAN A (8115U23AM009)

HETESHSARAN S (8115U23AM022)

SHERWIN A (8115U23AM047)

VIGNESH R (8115U23AM057)

in partial fulfilment for the award of the degree

of

BACHELOR OF ENGINEERING

IN

COMPUTER SCIENCE AND ENGINEERING

(ARTIFICIAL INTELLIGENCE AND MACHINE LEARNING)

Under the Guidance of

Mr. PONNI VALAVAN.M

Department of Artificial Intelligence and Machine Learning

K. RAMAKRISHNAN COLLEGE OF ENGINEERING

K. RAMAKRISHNAN COLLEGE OF ENGINEERING

(AUTONOMOUS)

Under

ANNA UNIVERSITY, CHENNAI





K.RAMAKRISHNAN COLLEGE OF ENGINEERING

(AUTONOMOUS)

Under

ANNA UNIVERSITY, CHENNAI



BONAFIDE CERTIFICATE

Certified that this project report on “**LEARN AND PLAY FOR CHILDREN WITH DISABILITIES**” is the bonafide work of **AZHAGINIYAN A (8115U23AM009), HETESHSARAN S (8115U23AM022), SHERWIN A (8115U23AM047), VIGNESH R (8115U23AM057)** who carried out the project work under my supervision.

Dr. B. KIRAN BALA M.E,Ph.D,

HEAD OF THE DEPARTMENT

ASSOCIATE PROFESSOR,

Department Of Artificial Intelligence

And Machine Learning,

K.Ramakrishnan College Of

Engineering (Autonomous)

Samayapuram,Trichy.

Mr. M. PONNI VALAVAN M.E

SUPERVISOR ASSISTANT

PROFESSOR,

Department Of Artificial Intelligence

And Machine Learning,

K.Ramakrishnan College Of

Engineering (Autonomous)

Samayapuram, Trichy.

SIGNATURE OF INTERNAL EXAMINER

NAME :

DATE :


SIGNATURE OF EXTERNAL EXAMINER

NAME :

DATE:



**K. RAMAKRISHNAN COLLEGE OF ENGINEERING
(AUTONOMOUS)
Under
ANNA UNIVERSITY, CHENNAI**



DECLARATION BY THE CANDIDATES

We declare that to the best of our knowledge the work reported here in has been composed solely by ourselves and that it has not been in whole or in part in any previous application for a degree.

Submitted for the project Viva- Voce held at K. Ramakrishnan College of Engineering on _____

SIGNATURE OF THE CANDIDATES

ACKNOWLEDGEMENT

We thank the almighty GOD, without whom it would not have been possible for us to complete our project.

We wish to address our profound gratitude to **Dr.K.RAMAKRISHNAN**, Chairman, K. Ramakrishnan College of Engineering(Autonomous), who encouraged and gave us all help throughout the course.

We extend our hearty gratitude and thanks to our honorable and grateful Executive Director **Dr.S.KUPPUSAMY, B.Sc., MBA., Ph.D.,** K. Ramakrishnan College of Engineering(Autonomous).

We are glad to thank our Principal **Dr.D.SRINIVASAN, M.E., Ph.D., FIE., MIW., MISTE., MISAE., C.Engg,** for giving us permission to carry out this project.

We wish to convey our sincere thanks to **Dr.B.KIRAN BALA, M.E., M.B.A., Ph.D.,** Head of the Department, Artificial Intelligence and Data Science for giving us constant encouragement and advice throughout the course.

We are grateful to **M.PONNI VALAVAN M.E.,** Artificial Intelligence and Data Science, K. Ramakrishnan College of Engineering (Autonomous), for his guidance and valuable suggestions during the course of study.

Finally, we sincerely acknowledged in no less terms all our staff members, our parents and, friends for their co-operation and help at various stages of this project work.

AZHAGINIYA	(8115U23AM009)
HETESH SARA	(8115U23AM022)
SHERWIN A	(8115U23AM047)
VIGNESH R	(8115U23AM057)

INSTITUTE VISION AND MISSION

VISION OF THE INSTITUTE:

To achieve a prominent position among the top technical institutions.

MISSION OF THE INSTITUTE:

M1: To best standard technical education par excellence through state of the art infrastructure, competent faculty and high ethical standards.

M2: To nurture research and entrepreneurial skills among students in cutting technologies.

M3: To provide education for developing high-quality professionals to transform the society.

DEPARTMENT VISION AND MISSION

DEPARTMENT OF CSE

(ARTIFICIAL INTELLIGENCE AND MACHINE LEARNING)

Vision of the Department

To become a renowned hub for Artificial Intelligence and Machine Learning technologies to produce highly talented globally recognizable technocrats to meet industrial needs and societal expectations.

Mission of the Department

M1: To impart advanced education in Artificial Intelligence and Machine Learning, built upon a foundation in Computer Science and Engineering.

M2: To foster Experiential learning equips students with engineering skills to tackle real-world problems.

M3: To promote collaborative innovation in Artificial Intelligence, machine learning, and related research and development with industries.

M4: To provide an enjoyable environment for pursuing excellence while upholding strong personal and professional values and ethics.

Programme Educational Objectives (PEOs):

Graduates will be able to:

PEO1: Excel in technical abilities to build intelligent systems in the fields of Artificial Intelligence and Machine Learning in order to find new opportunities.

PEO2: Embrace new technology to solve real-world problems, whether alone or as a team, while prioritizing ethics and societal benefits.

PEO3: Accept lifelong learning to expand future opportunities in research and product development.

Programme Specific Outcomes (PSOs):

PSO1: Ability to create and use Artificial Intelligence and Machine Learning algorithms, including supervised and unsupervised learning, reinforcement learning, and deep learning models.

PSO2: Ability to collect, pre-process, and analyze large datasets, including data cleaning, feature engineering, and data visualization..

PROGRAM OUTCOMES (POs)

Engineering students will be able to:

1. **Engineering knowledge:** Apply the knowledge of mathematics, science, engineering fundamentals, and an engineering specialization to the solution of complex engineering problems.
2. **Problem analysis:** Identify, formulate, review research literature, and analyze complex engineering problems reaching substantiated conclusions using first principles of mathematics, natural sciences, and engineering sciences
3. **Design/development of solutions:** Design solutions for complex engineering problems and design system components or processes that meet the specified needs with appropriate consideration for the public health and safety, and the cultural, societal, and environmental considerations
4. **Conduct investigations of complex problems:** Use research-based knowledge and research methods including design of experiments, analysis and interpretation of data, and synthesis of the information to provide valid conclusions
5. **Modern tool usage:** Create, select, and apply appropriate techniques, resources, and modern engineering and IT tools including prediction and modeling to complex engineering activities with an understanding of the limitations
6. **The engineer and society:** Apply reasoning informed by the contextual knowledge to assess societal, health, safety, legal and cultural issues and the consequent responsibilities relevant to the professional engineering practice
7. **Environment and sustainability:** Understand the impact of the professional engineering solutions in societal and environmental contexts, and demonstrate the knowledge of, and need for sustainable development
8. **Ethics:** Apply ethical principles and commit to professional ethics and responsibilities and norms of the engineering practice.
9. **Individual and team work:** Function effectively as an individual, and as a member or leader in diverse teams, and in multidisciplinary settings.

10. Communication: Communicate effectively on complex engineering activities with the engineering community and with society at large, such as, being able to comprehend and write effective reports and design documentation, make effective presentations, and give and receive clear instructions.

11. Project management and finance: Demonstrate knowledge and understanding of the engineering and management principles and apply these to one's own work, as a member and leader in a team, to manage projects and in multidisciplinary environments.

12. Life-long learning: Recognize the need for, and have the preparation and ability to engage in independent and life-long learning in the broadest context of technological change.

ABSTRACT

The "Learn and Play for Children with Disabilities" initiative is an innovative program designed to create inclusive educational and recreational environments for children with disabilities. This initiative focuses on developing and implementing adaptive learning materials and inclusive play equipment to ensure that all children, regardless of ability, have access to enriching and engaging activities. By tailoring resources to meet diverse needs and fostering an inclusive mindset among educators, parents, and peers, the program aims to enhance the physical, cognitive, and emotional development of children with disabilities. The system architecture includes components for adaptive resource creation, accessibility assessment, and community training to ensure a comprehensive and supportive experience. With an emphasis on inclusivity and accessibility, this initiative supports the holistic development of children with disabilities, ensuring they can learn and play alongside their peers. Future enhancements aim to integrate advanced assistive technologies, expand training programs, and advocate for policy changes, making the initiative adaptable to evolving educational and social needs.

TABLE OF CONTENTS

CHAPTER	TITLE	PAGE NO.
	ABSTRACT	viii
	LIST OF FIGURES	x
	LIST OF ABBREVIATIONS	xi
1	INTRODUCTION	
	1.1. Introduction	1
	1.2. Purpose And Importance	1
	1.3. Objectives	2
	1.4. Project Summarization	2
2	PROJECT METHODOLOGY	
	2.1. Introduction to System Architecture	3
	2.2. Detailed System Architecture Diagram	5
3	CORE FEATURES AND MODULES	
	3.1 Accessible Website Class and Content Representation	9
	3.2 Section Aggregation and Filtering	9
4	USER RECOMMENDATIONS	
	4.1 Accessible Website and Categorization Model	11
	4.2 Dynamic Content Recommendations and AI Integration	11
	4.3 Personalized Website Based on User Interests	11
	4.4 Node Structure and Content Organization	11
	4.5 Handling Multiple User Profiles and Account Management	12
5	PERFORMANCE CONSIDERATION	
	5.1 User Class	13
	5.2 Scalability and Real-Time Updates	13
	5.3 Optimizing Data Retrieval and API Response Time	14
6	CONCLUSION & FUTURE SCOPE	
	6.1 Conclusion	15
	6.2 Future Scope	16
	APPENDICES	
	Appendix A- Source code	17
	Appendix B- Screenshots	20
	REFERENCE	24

LIST OF FIGURES

FIGURE NO	TITLE	PAGE NO.
2.1	Architecture Diagram	6

LIST OF ABBREVIATIONS

ABBREVIATIONS

CSS	-	Cascading Style Sheets
JS	-	JavaScript
UI	-	User Interface
UX	-	User Experience
API	-	Application Programming Interface
NLP	-	Natural Language Processing
WCAG	-	Web Content Accessibility Guidelines
ARIA	-	Accessible Rich Internet Applications
SEO	-	Search Engine Optimization
PWA	-	Progressive Web App
CI/CD	-	Continuous Integration/Continuous Deployment
OR	-	Object-Relational Mapping
SPA	-	Single Page Application
JWT	-	JSON Web Token

CHAPTER 1

INTRODUCTION

INTRODUCTION

The "Learn and Play for Children with Disabilities" initiative is designed to create inclusive learning and play environments for children with various disabilities. By providing adaptive educational resources and accessible play equipment, this program aims to ensure that every child, regardless of their physical or cognitive abilities, can engage in meaningful learning and play activities. This initiative addresses the need for inclusivity in education and recreation, promoting the development and well-being of all children.

1.1 PURPOSE AND IMPORTANCE

The purpose of this initiative is to foster inclusive environments where children with disabilities can learn and play alongside their peers. This approach is essential for educators, parents, and communities to support the holistic development of all children.

Inclusive Learning and Play: The core purpose of this initiative is to provide children with disabilities access to learning and play opportunities that are tailored to their individual needs, ensuring they can participate fully and enjoyably in educational and recreational activities.

Adaptive Resources: The initiative develops and provides adaptive learning materials and play equipment, including tactile books, audio-visual aids, and specially designed playgrounds. These resources help children with disabilities engage more effectively in activities.

Community Training and Awareness: A fundamental aspect of the program is to educate and train teachers, parents, and peers about inclusivity. Workshops and awareness campaigns aim to create a supportive and understanding community for children with disabilities.

Policy Advocacy: The initiative also focuses on advocating for policies that support inclusive education and play, ensuring sustainable and long-term impact.

1.2 OBJECTIVES:

Inclusivity: Create environments where children with disabilities can learn and play alongside their peers.

Accessibility: Develop and provide adaptive educational materials and play equipment.

Awareness: Conduct training and workshops to promote understanding and support for inclusivity.

Policy Support: Advocate for policies that fund and facilitate inclusive education and play.

Community Engagement: Foster a supportive community through awareness and involvement.

1.3 PROJECT SUMMARIZATION

This project aims to develop an inclusive framework that supports the learning and play needs of children with disabilities. The initiative will provide adaptive resources, design accessible environments, and promote community awareness and policy changes. By focusing on inclusivity and accessibility, the project seeks to enhance the developmental outcomes and well-being of children with disabilities, ensuring they have the same opportunities to learn and play as their peers. The initiative is designed to be scalable and adaptable, addressing the evolving needs of the community and leveraging new technologies and approaches to inclusivity.

CHAPTER 2

PROJECT METHODOLOGY

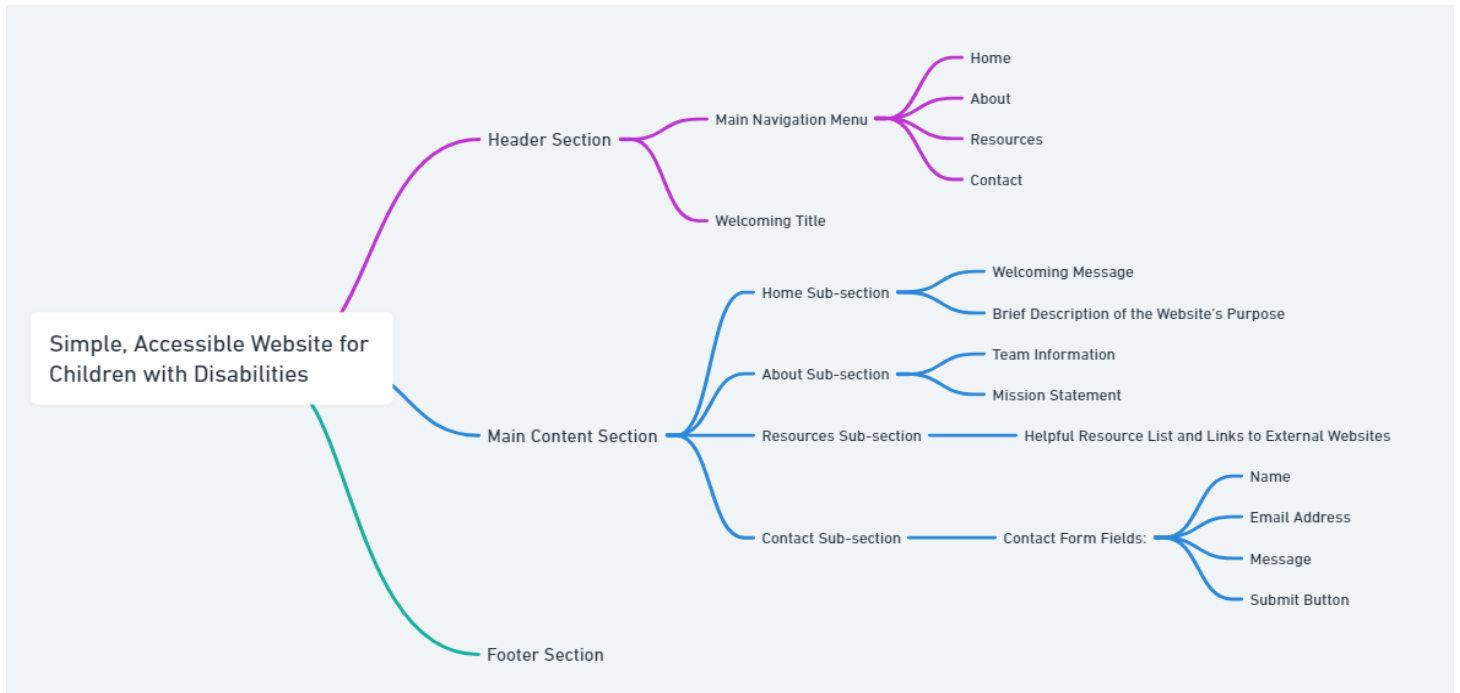
2.1 INTRODUCTION TO SYSTEM ARCHITECTURE

The system architecture of the "Learn and Play for Children with Disabilities" initiative is designed to provide accessible and adaptive educational and recreational resources. It ensures inclusivity, customization, and stability, with core components including:

1. **Resource Aggregator:** Responsible for gathering adaptive learning materials and play resources from multiple sources. This component manages connections to various educational and recreational content providers, retrieves the latest materials, and maintains a database or cache of fetched resources to optimize accessibility. It is configured to update at regular intervals to ensure the resources remain current and relevant.
2. **Customization Engine:** Sorts and organizes learning and play resources based on user-defined parameters such as type of disability, age group, and interests. This engine provides efficient sorting algorithms, allowing users to see the most relevant resources. It supports different sorting criteria (e.g., educational level, play activity type) and filtering (e.g., sensory, motor skills), giving users control over the displayed content.
3. **User Interface (UI) Layer:** The UI layer is the front-facing component where users interact with the system. It is designed to be intuitive, responsive, and adaptable to different devices, including tablets and desktop computers. The UI provides features like search, filter options, and bookmarking for personalized resource browsing. Additionally, it allows users to switch between viewing modes (e.g., list or grid view) and supports real-time updates as new resources become available.
4. **Error Handler:** This component is crucial for managing connectivity issues, server errors, and API response failures. It monitors the system for issues such as failed API calls, timeouts, and unexpected errors, displaying appropriate feedback or retries to maintain a smooth user experience. In cases of prolonged downtime, the error handler provides informative messages, allowing users to understand the nature of the issue.

5. **Output Display:** The final component responsible for generating and presenting filtered learning and play resources to the user. It collects data processed by the Customization Engine and formats it according to user preferences, displaying content in an accessible and concise manner.

2.2 DETAILED SYSTEM FLOW DIAGRAM



The flow diagram provided outlines a modular approach to building an accessible website for children with disabilities, with clear roles and responsibilities for each component. Here's a detailed breakdown of each part in the diagram:

1. Header Section

- **Main Navigation Menu:** Provides a user-friendly navigation bar with links to the primary sections of the website, ensuring easy access for all users.
 - **Home:** Directs users to the homepage where they are welcomed and introduced to the website's purpose.
 - **About:** Provides information about the team, mission, and objectives of the website.
 - **Resources:** Offers a collection of helpful resources, including links to external websites.

- **Contact:** Allows users to get in touch with the team through a contact form.
- **Welcoming Title:** A prominent title that welcomes users to the website, setting a positive and inviting tone.

2. Main Content Section

- This section is divided into four sub-sections, each designed to serve a specific purpose and provide valuable information to the users.
- **Home Sub-section:**
 - **Welcoming Message:** A brief introduction that warmly welcomes users to the website.
 - **Brief Description of the Website's Purpose:** An overview of the website's goals and the support it offers to children with disabilities.
- **About Sub-section:**
 - **Team Information:** Details about the team behind the website, highlighting their dedication and expertise.
 - **Mission Statement:** A clear statement of the website's mission to make the internet more accessible for children with disabilities.
- **Resources Sub-section:**
 - **Helpful Resource List and Links to External Websites:** A curated list of useful resources, with links to external websites for additional support and information.
- **Contact Sub-section:**
 - **Contact Form Fields:** Interactive elements that allow users to submit their queries or feedback.
 - **Name:** A text field for users to enter their name.
 - **Email Address:** A text field for users to enter their email address.
 - **Message:** A textarea for users to type their message.
 - **Submit Button:** A button to submit the contact form.
 -

3. Footer Section

- **Footer Content:** Contains a copyright notice and any additional information relevant to the website.

This modular structure ensures that the website is intuitive, user-friendly, and accessible to children with disabilities. Each section and sub-section is designed to cater to specific needs, providing a comprehensive and engaging user experience. The use of clear labels, interactive elements, and easy navigation further enhances accessibility and usability

CHAPTER 3

CORE FEATURES AND MODULES

3.1 Accessible Website Class and Content Representation

In an accessible website for children with disabilities, the `AccessibleWebsite` class is a fundamental component responsible for representing various sections of the website, including their attributes, content, and metadata. The content representation ensures that the information within each section is structured in a way that allows easy parsing, display, and interaction with other modules in the application (like user interactions, navigation, or resource retrieval).

`AccessibleWebsite` Class Overview

The `AccessibleWebsite` class represents the core structure of the website. It contains both the section's content (text, images, etc.) and metadata, such as section name, links, and other features like contact form fields and resource lists.

Content Representation

- **Text:** The section content is stored as a string, which could be plain text or HTML. The app could render it based on how the content is stored.
- **Multimedia:** The image and video attributes allow the section to include multimedia elements like images and videos, enhancing the user experience by making the content more engaging and dynamic.

3.2 Section Aggregation and Filtering

Section aggregation refers to the process of collecting content from various sections of the website and consolidating them into a unified, digestible format. Aggregation typically pulls content from multiple sections like Home, About, Resources, and Contact.

Multiple Sections

- Aggregating content from different sections of the website:
- Home: Includes welcoming messages and brief descriptions of the website's purpose.
- About: Contains team information and mission statements.
- Resources: Provides a list of helpful resources and links to external websites.
- Contact: Includes contact form fields for users to get in touch with the team.

Real-time Updates

Aggregating content in real-time, especially for updating resources and contact information, and regularly updating the sections.

Filtering

Filtering helps to narrow down the aggregated website content based on user preferences, content relevance, or other criteria. The goal is to show sections that are most relevant to the user's needs while removing noise or irrelevant content.

- Personalization: Filtering sections based on user interactions, past behavior, and selected preferences (e.g., interests in specific types of resources or sections).
- Section or Keyword-Based Filtering: Filtering content that contains certain keywords or belongs to specific sections such as "Resources," "About," or "Contact."
- Date/Time Filtering: Only showing content updated within a specific timeframe, like "last update" or "this month," to keep the content relevant and fresh.

This structured approach ensures that the website is intuitive, user-friendly, and accessible to children with disabilities. Each class and method is designed to cater to specific needs, providing a comprehensive and engaging user experience. The use of clear labels, interactive elements, and easy navigation further enhances accessibility and usability.

CHAPTER 4

4.1 Accessible Website and Categorization Models

In an accessible website for children with disabilities, the website provides a dynamic and engaging experience tailored to users' specific needs. Categorization models play a vital role in organizing content into relevant sections such as Home, About, Resources, and Contact. These models leverage metadata like section names, keywords, and tags to classify content effectively. By using techniques like natural language processing (NLP) and topic modeling, the website can automatically categorize sections and ensure users receive the most relevant content based on their interactions and preferences.

4.2 Dynamic Content Recommendations and AI Integration

Dynamic content recommendations are powered by AI algorithms that analyze user behavior, interaction patterns, and preferences. These algorithms can predict and suggest sections or resources that align with a user's needs. By integrating AI, the website adapts to individual user preferences over time, enhancing the user experience with personalized recommendations. Advanced AI models, including collaborative filtering and deep learning, can suggest not only similar sections but also new resources that the user may find beneficial, improving engagement and user satisfaction.

4.3 Personalized Website Based on User Interests

A personalized website is at the core of any successful accessible website for children with disabilities, tailoring content to users' specific needs. By analyzing user interactions such as page visits, clicks, and form submissions, the website creates a unique experience for each user. The content dynamically adjusts based on real-time data, ensuring users are presented with sections and resources that are most relevant to their preferences and needs.

4.4 Node Structure and Content Organization

Node structures are an essential part of organizing and storing content in an accessible website. Each section is represented as a node containing key attributes like title, content, publication date, and metadata such as tags and sources. These nodes are linked in a hierarchical or graph-based structure that allows for efficient querying and navigation of content. A node-based organization also helps in categorizing content under different sections, which facilitates easier retrieval, sorting, and filtering of information. By maintaining a flexible node structure, the website ensures scalability and supports efficient updates as new content is added.

4.5 Handling Multiple User Profiles and Account Management

Managing multiple user profiles and accounts is crucial for delivering a personalized experience on an accessible website for children with disabilities. Each user has a unique profile that stores their preferences, interaction history, and settings (likes, notifications, preferences). Account management features allow users to create, modify, and delete profiles, as well as manage settings such as notification preferences and privacy settings. The website ensures secure authentication and authorization mechanisms, enabling users to log in and access their customized experiences. This structured approach ensures that the website is intuitive, user-friendly, and accessible to children with disabilities. Each component and module is designed to cater to specific needs, providing a comprehensive and engaging user experience. The use of clear labels, interactive elements, and easy navigation further enhances accessibility and usability.

CHAPTER-5

PERFORMANCE CONSIDERATION

5.1 User Class

In the given website for children with disabilities, the User class represents users and their associated data. Efficient handling of user data is crucial for performance, especially as the number of users grows. The class encapsulates user information, preferences, and interaction history.

Optimization Strategies:

- **Efficient Data Storage:** Use optimized data structures and databases to store user information, ensuring quick access and retrieval.
- **Indexing:** Implement indexing on frequently queried attributes like user_id and username to speed up searches.
- **Lazy Loading:** Load user details only when necessary to reduce memory usage and improve initial load times.

5.2 Scalability and Real-Time Updates

Scalability and real-time updates are crucial performance considerations for a website designed for children with disabilities, especially as user bases grow and expectations for up-to-the-minute interactions become the norm. To ensure smooth user experiences under increased traffic and deliver timely content, the following strategies and technologies should be implemented:

Microservices Architecture:

- **Modular Components:** Break down the application into smaller, independent services such as user authentication, content management, and notification systems. Each service can be scaled independently based on demand.
- **Resource Optimization:** Allocate resources dynamically to handle varying loads

across different services, ensuring efficient use of computational power and reducing bottlenecks.

Load Balancing and Auto-Scaling:

- **Load Balancing:** Distribute incoming traffic evenly across multiple servers to prevent any single server from becoming a performance bottleneck.
- **Auto-Scaling:** Implement auto-scaling mechanisms to automatically adjust the number of active servers based on current demand, ensuring optimal performance during peak times and cost savings during low-traffic periods.

5.3 Optimizing Data Retrieval and API Response Time

Efficient data retrieval and fast API response times are essential for providing a seamless user experience. Users expect content to load quickly, especially when accessing real-time updates or personalized feeds.

Efficient Database Queries and Indexing:

- **Query Optimization:** Analyze and optimize database queries to ensure they execute efficiently, especially for large datasets.
- **Indexing:** Implement indexing on frequently queried fields to speed up data retrieval operations.
- **Query Caching:** Use caching mechanisms to store results of frequently run queries, reducing the need to hit the database repeatedly.

Implementing Caching Mechanisms:

- **Content Caching:** Cache static content such as images and articles to reduce server load and improve response times.
- **API Response Caching:** Cache API responses for frequently accessed endpoints to serve data quickly and reduce server processing time.

Expiration and Invalidation: Set appropriate expiration policies for cached data to ensure users receive fresh and relevant content while minimizing unnecessary data fetching.

By implementing these performance considerations, the website can ensure it scales effectively, delivers real-time updates, and provides a responsive and engaging user experience for children with disabilities.

CHAPTER 6

CONCLUSION & FUTURE SCOPE

6.1 CONCLUSION

In conclusion, the development of the accessible website for children with disabilities demonstrates the effective utilization of web technologies to create an inclusive and engaging online environment. By implementing structured content, intuitive navigation, and accessibility features, the project achieves the following objectives:

- **Optimizing User Interaction and Accessibility:** Ensuring that the website is accessible to all users, including those with disabilities, by adhering to web accessibility standards (such as WCAG) and using responsive design techniques. This approach enhances the user experience and ensures that all users can navigate the site effectively.
- **Scalability and Real-Time Updates:** Designing the website to handle an increasing number of users and content updates efficiently. Leveraging a modular architecture, load balancing, and caching strategies ensures that the site remains responsive and fast, even under high traffic conditions. Real-time content updates enable users to receive the latest information promptly.
- **Balancing Performance with User Engagement:** While technical optimizations such as efficient data retrieval and fast response times are crucial, maintaining a balance between performance and user engagement is equally important. An intuitive and user-friendly interface, combined with quick loading times, is essential for retaining users and fostering long-term engagement. Ensuring that technical improvements do not come at the cost of usability or content quality is paramount.

6.2 FUTURE SCOPE

As the demand for accessible and inclusive online environments continues to grow, the future of the website for children with disabilities is both promising and transformative. With advancements in technology, user behavior, and content delivery systems, there are numerous opportunities to enhance the functionality and impact of the website. Below are some key areas for future development and evolution:

- **AI-Powered Personalization and Content Curation:** Leveraging advanced artificial intelligence (AI) and machine learning (ML) algorithms to enhance content personalization. By analyzing user preferences, interaction history, and behavior, AI can deliver highly tailored content that adapts over time, providing a more personalized and engaging experience.
- **Augmented Reality (AR) and Virtual Reality (VR) Integration:** AR and VR technologies have the potential to revolutionize how users interact with the website. Implementing AR and VR can offer immersive and interactive experiences that allow children to engage with educational content and activities in innovative ways, enhancing their learning and enjoyment.
- **Voice-Activated Navigation and Interaction:** With the increasing popularity of smart speakers and voice assistants, integrating voice-activated features can make the website more accessible and convenient for users with disabilities. Voice commands can enable users to navigate the site, access content, and interact with features without the need for traditional input methods.
- **Integration of Social Media and Community Engagement:** Incorporating social media platforms and community features can enhance user engagement and provide a more comprehensive experience. Allowing users to share content, participate in discussions, and connect with peers can foster a sense of community and support.

By exploring these future opportunities, the website can continue to evolve and meet the needs of its users, ensuring that children with disabilities have access to an inclusive, engaging, and supportive online environment.

APPENDICES

APPENDIX A-SOURCECODE

```
<!DOCTYPE html>
<html lang="en">
<head>
  <meta charset="UTF-8">
  <meta name="viewport" content="width=device-width, initial-scale=1.0">
  <title>Accessible Website for Children with Disabilities</title>
  <link rel="stylesheet" href="styles.css">
</head>
<body>
  <header>
    <h1>Welcome to Our Website for Children with Disabilities</h1>
    <nav>
      <ul>
        <li><a href="#home" aria-label="Home Page">Home</a></li>
        <li><a href="#about" aria-label="About Us">About</a></li>
        <li><a href="#resources" aria-label="Helpful Resources">Resources</a></li>
        <li><a href="#contact" aria-label="Contact Us">Contact</a></li>
      </ul>
    </nav>
  </header>

  <main>
    <section id="home">
      <h2>Welcome to Our Website</h2>
      <p>This website provides resources, games, and support for children with disabilities to ensure
a more inclusive environment.</p>
```

</section>

<section id="about">

<h2>About Us</h2>

<p>We are a team dedicated to making the internet more accessible for children with disabilities.

Our goal is to provide a platform where they can explore, learn, and have fun.</p>

</section>

<section id="resources">

<h2>Helpful Resources</h2>

Resource 1

Resource 2

Resource 3

</section>

<section id="contact">

<h2>Contact Us</h2>

<form action="#" method="post">

<label for="name">Your Name</label>

<input type="text" id="name" name="name" required>

<label for="email">Your Email</label>

<input type="email" id="email" name="email" required>

<label for="message">Your Message</label>

<textarea id="message" name="message" required></textarea>

<button type="submit">Submit</button>

</form>

</section>

</main>

<footer>

<p>© 2024 Accessible Website for Children with Disabilities. All rights reserved.</p>

</footer>


<script src="scripts.js"></script>

</body>

</html>

APPENDIX B SCREENSHOT


RESULT



DISABLE CHILD
CAN LEARN

USER NAME

ID OR PASS CODE

[Sign Up ▶](#) 

Learn and Play for Children with Disabilities

Educational Resources

Tactile Book: Shapes and Colors Tactile Book: Shapes and Colors A book designed to help children with visual impairments learn about shapes and colors through touch. [Learn more](#)

Interactive Learning Software Interactive Learning Software Software that adapts to the child's learning pace and provides audio-visual aids,

[Learn more](#)

Audio Books Audio Books

A collection of audio books for children with reading difficulties.

[Learn more](#)

Play Equipment

©2024 Lear and Play Initiative

Purpose of the Game

- Improve reading comprehension and vocabulary.
- Make reading fun and interactive.
- Accommodate various disabilities (e.g., visual, hearing, cognitive, motor).

RULES AND FEATURES

2. Game Features

a. Accessibility Features:

- Text-to-Speech (TTS): Allows children with visual impairments to hear text.
- Sign Language Support: Use animations or videos for hearing-impaired children.
- Large Fonts & High Contrast: For visually impaired players.
- Simple Navigation: Large buttons and voice-guided prompts for motor impairments.
- Adjustable Difficulty Levels: Tailored to each child's reading ability.

b. Multisensory Elements:

- Visual: Use bright, colorful visuals.
- Auditory: Include sounds and music to guide and reward actions.
- Tactile: Add physical props if it's a board game or tactile graphics in digital versions.

c. Gamification:

- Rewards: Stars, badges, or coins for achievements.
- Progress Tracking: Visualize growth to motivate children.
- Interactive Stories: Let children choose story paths to encourage exploration.





NORMAL WORDS



TARGET THE
CORRECTED WORD



GRAMMER



WORDS

REFERENCES

1. **Flask Documentation:** Flask Documentation
2. **React.js Documentation:** React.js Documentation
3. **ARIA (Accessible Rich Internet Applications) Authoring Practices:**
[W3CARIA Practices](#)
4. **Duckett, J. (2014). HTML and CSS: Design and Build Websites. Wiley.:**
[HTML and CSS: Design and Build Websites](#)
5. **Krug, S. (2014). Don't Make Me Think, Revisited: A Common Sense Approach to Web Usability. New Riders.:** Don't Make Me Think, Revisited
6. **Freeman, E., & Robson, E. (2015). Head First HTML and CSS: A Learner's Guide to Creating Standards-Based Web Pages. O'Reilly Media.:** Head First HTML and CSS
7. **Nielsen, J. (1999). Designing Web Usability: The Practice of Simplicity. New Riders Publishing.:** Designing Web Usability
8. **W3C Web Accessibility Initiative (WAI):** [W3C Web AccessibilityInitiative](#)