

Crime Statistics Of The Year 2018

Insights



**Report
Survey**

**Crime
Frequency**

**Crime
Survey**

**Reported vs
Non-
Reported
Crime**



Survey Analysis 2018

Calendar

6/15/2018



9/3/2018



Total Incidents

499

Total offenses

89

Street Affected

275

District Affected

13

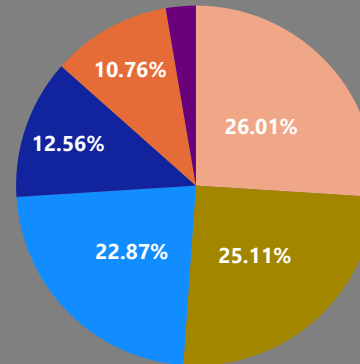
Maximum Crime happens on

Sunday

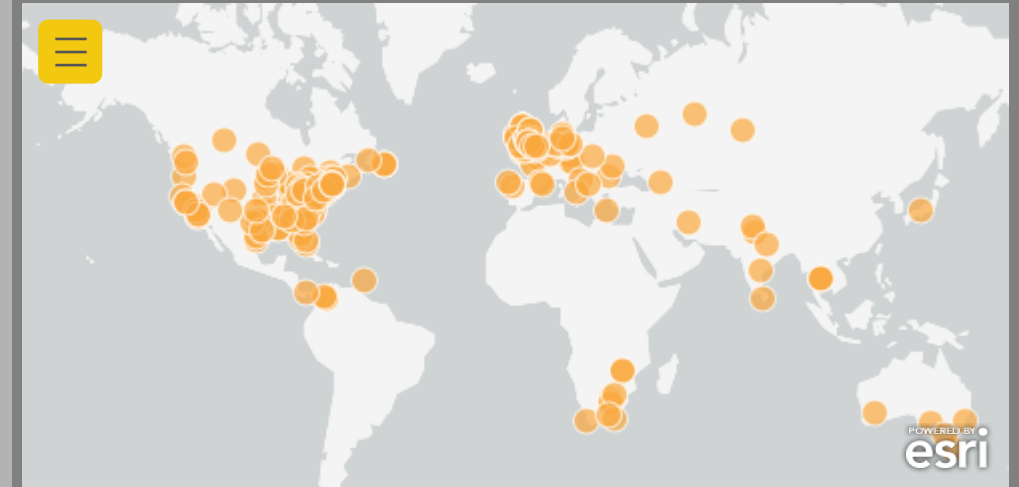
Cases Ratio of the Year

OFFENSE

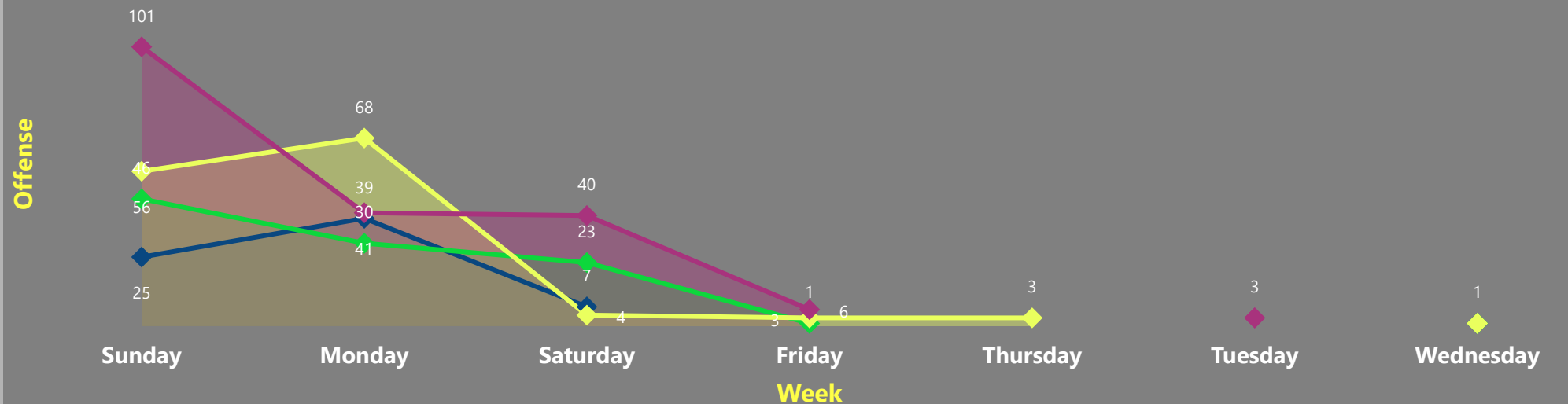
- Property
- Other
- Medical case
- Violation
- Robbery
- Missing case



Crime Location



Offense rate per Day and Hour





Recorded vs Un-Recorded Crime

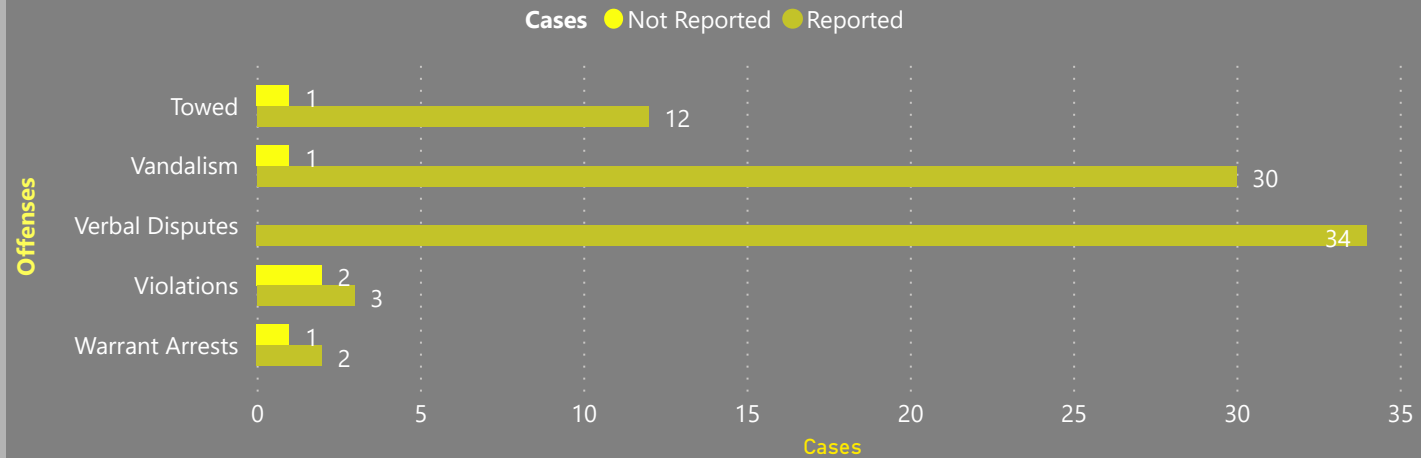
Recorded Cases

457

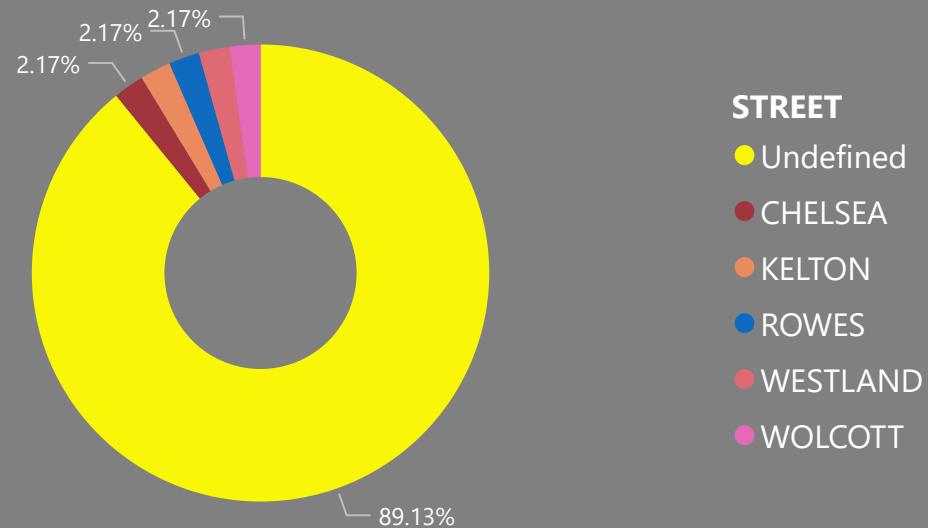
Un-Recorded Cases

42

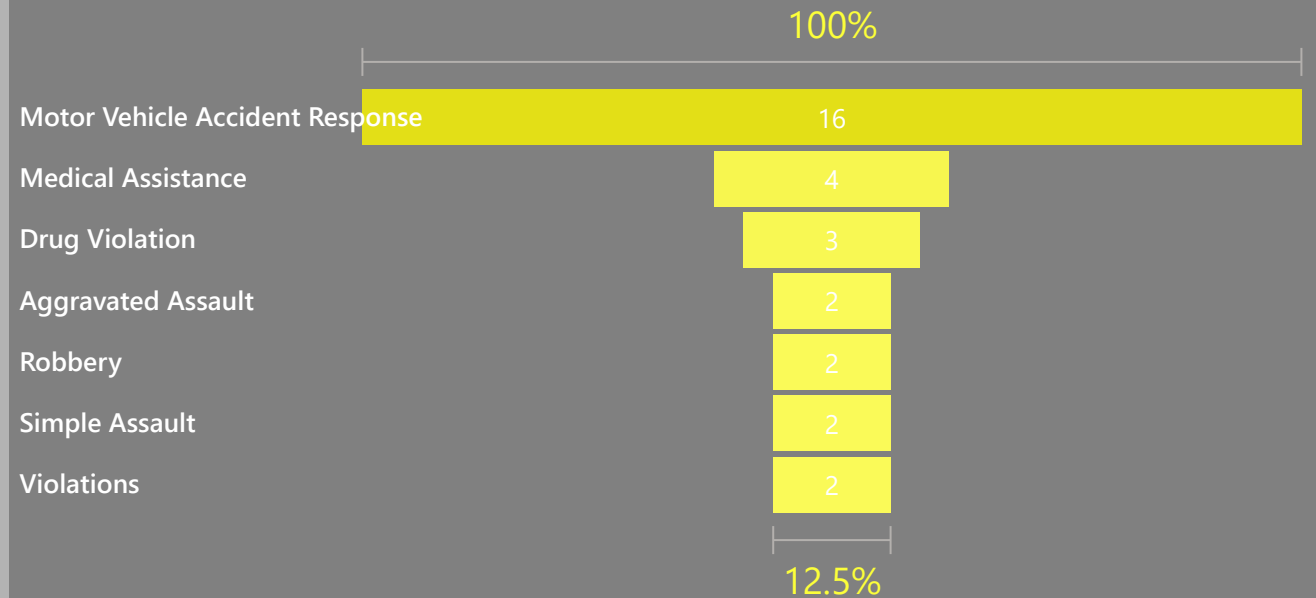
Ratio of report vs not reported - Top 5 Cases



Top 5 Street - In which most cases are not reported



Top 5 - Un-Recorded Crime





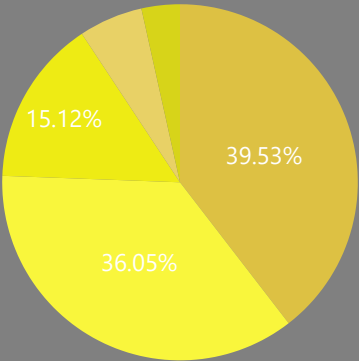
Top 5 - Most Rated Cases

Towed	Vandalism	Verbal Disputes	Violations	Warrant Arrests
-------	-----------	-----------------	------------	-----------------

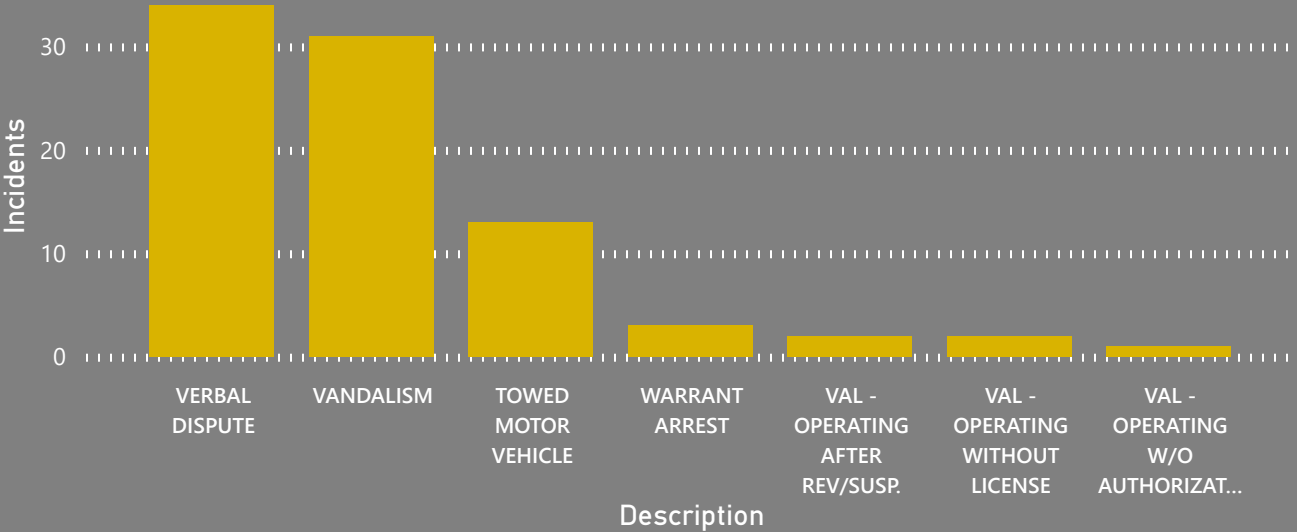
Case Group

Offense Group

- Verbal Disputes
- Vandalism
- Towed
- Violations
- Warrant Arrests



Description Of Cases



	Not Reported	Reported	Total Cases
Aggravated Assault	2	15	17
ASSAULT - AGGRAVATED		6	6
ASSAULT - AGGRAVATED - BATTERY	2	9	11
Arson		1	1
ARSON		1	1
Assembly or Gathering Violations		1	1
Auto Theft	1	6	7
Ballistics		1	1
Bomb Hoax		1	1
Counterfeiting		1	1
Disorderly Conduct	1	9	10
Drug Violation	3	14	17
Fire Related Reports	1	6	7
Firearm Discovery		1	1
Firearm Violations		1	1
Fraud		4	4
Harassment		6	6
Harbor Related Incidents	1		1
Investigate Person	1	32	33
Investigate Property	1	20	21
Landlord/Tenant Disputes		2	2
Larceny	1	40	41
Larceny From Motor Vehicle		11	11
License Plate Related Incidents		2	2
Liquor Violation		1	1
Medical Assistance	4	46	50
Missing Person Located		1	1
Missing Person Reported		5	5
Total	42	457	499

Crime Survey 2018



Number of Arrests

4

Number Of Investigation

33

Number Of Accidents

43

Harassment Cases

6

Missing Cases

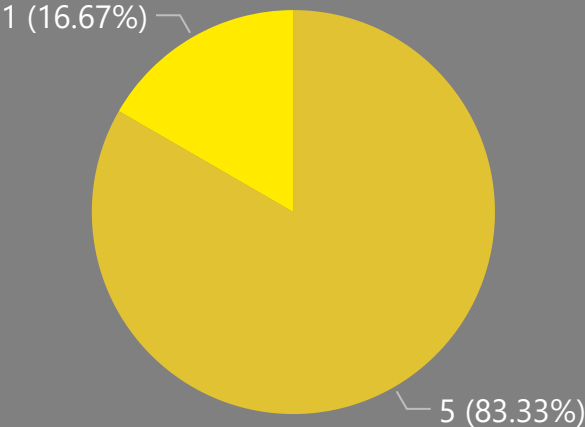
35

Number of Death Investigation

3

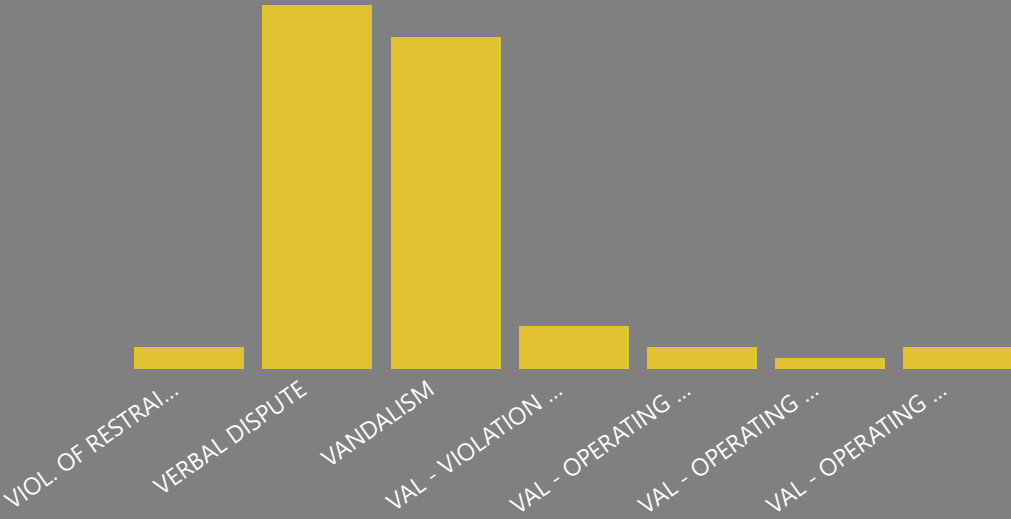
Missing Person vs Person Located

OFFENSE_DES... ● MISSING PERSON ● MISSING PERSON - LOCATED



Violation Cases

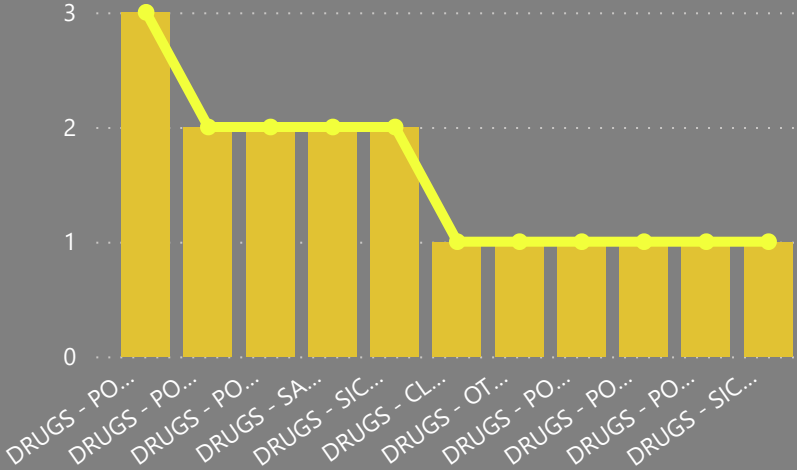
Incidents



Description

Drug Cases

Incidents



Description


Property Cases

Investigate Property

Property Lost

Property Found

Property Related Damage



100%

4.8%

Select Value sub group

OFFENSE_DESC...

● WARRANT A...

● VIOL. OF RES...

● VIOL. OF RES...

● WEAPON - FI...

● WEAPON - O...

