


BOARDING PASS



DOAN/THI KIM ANH MS

DATE

06JAN2024

FROM

WASHINGTON, D.C. (IAD)


TO

TOKYO (HANEDA)

DEP TIME

11:05

ECONOMY CLASS



FLIGHT	GATE/TERMINAL	BOARDING TIME	SEAT/GROUP
NH 0101	B41/-	10:35	21F/GROUP4

API


ETKT

20593832043971

053

Note: Please confirm the latest information on boarding gates and times at the departure airport.


[Information for an ANA-operated flight]



[If Checking In Baggage]

Please arrive at the check-in counter at least one hour before the departure time.


When connecting to an international flight from a Japan domestic flight, please arrive at the domestic check-in counter at least 30 minutes before the departure time of the domestic flight.



[Boarding]


Please arrive at the gate at least 10 minutes before the departure time. There is a possibility that passengers who do not arrive at the gate by this time may not be able to board the flight.

When boarding a Japan domestic flight, please pass through the airport security check at least 20 minutes before the departure time.



[Required Travel Documents]

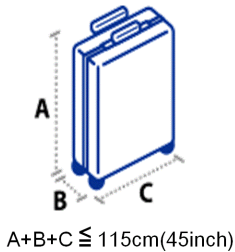
Passengers must have valid passports, visas, and other applicable travel documents ready. Travel documents will be checked at the check-in counter and boarding gate.



[Carry-on Baggage]

For international flights, each passenger may bring on board one piece of carry-on baggage in addition to one personal item.

Carry-on baggage must weigh 10 kg or less and be within the following dimensions: 55 cm x 40 cm x 25 cm (total linear dimensions cannot exceed 115 cm). (Size restrictions may vary depending on the type of aircraft that the flight is operated with.)



Note: Check-in guidelines may vary for codeshare flights. For details, please contact the operating carrier directly.

For staff use
DOAN/THI KIM ANH MS
NH 0101 06JAN2024


ETKT 20593832043971

SEAT
21F

SEC
053



BOARDING PASS



DOAN/THI THANH VAN MS

DATE

06JAN2024

FROM

WASHINGTON, D.C. (IAD)


TO

TOKYO (HANEDA)

DEP TIME

11:05

ECONOMY CLASS



FLIGHT	GATE/TERMINAL	BOARDING TIME	SEAT/GROUP
NH 0101	B41/-	10:35	21D/GROUP5

API


ETKT

20593832043991

054

Note: Please confirm the latest information on boarding gates and times at the departure airport.


[Information for an ANA-operated flight]



[If Checking In Baggage]

Please arrive at the check-in counter at least one hour before the departure time.


When connecting to an international flight from a Japan domestic flight, please arrive at the domestic check-in counter at least 30 minutes before the departure time of the domestic flight.



[Boarding]


Please arrive at the gate at least 10 minutes before the departure time. There is a possibility that passengers who do not arrive at the gate by this time may not be able to board the flight.

When boarding a Japan domestic flight, please pass through the airport security check at least 20 minutes before the departure time.



[Required Travel Documents]

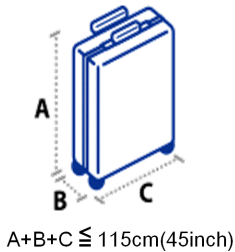
Passengers must have valid passports, visas, and other applicable travel documents ready. Travel documents will be checked at the check-in counter and boarding gate.



[Carry-on Baggage]

For international flights, each passenger may bring on board one piece of carry-on baggage in addition to one personal item.

Carry-on baggage must weigh 10 kg or less and be within the following dimensions: 55 cm x 40 cm x 25 cm (total linear dimensions cannot exceed 115 cm). (Size restrictions may vary depending on the type of aircraft that the flight is operated with.)



Note: Check-in guidelines may vary for codeshare flights. For details, please contact the operating carrier directly.

For staff use
DOAN/THI THANH VAN MS
NH 0101 06JAN2024


ETKT 20593832043991

SEAT
21D

SEC
054



BOARDING PASS



DOAN/THI THU THAO MS

DATE

06JAN2024

FROM

WASHINGTON, D.C. (IAD)


TO

TOKYO (HANEDA)

DEP TIME

11:05

ECONOMY CLASS



FLIGHT	GATE/TERMINAL	BOARDING TIME	SEAT/GROUP
NH 0101	B41/-	10:35	21G/GROUP5

API


ETKT

20593832044011

055

Note: Please confirm the latest information on boarding gates and times at the departure airport.


[Information for an ANA-operated flight]



[If Checking In Baggage]

Please arrive at the check-in counter at least one hour before the departure time.


When connecting to an international flight from a Japan domestic flight, please arrive at the domestic check-in counter at least 30 minutes before the departure time of the domestic flight.



[Boarding]


Please arrive at the gate at least 10 minutes before the departure time. There is a possibility that passengers who do not arrive at the gate by this time may not be able to board the flight.

When boarding a Japan domestic flight, please pass through the airport security check at least 20 minutes before the departure time.



[Required Travel Documents]

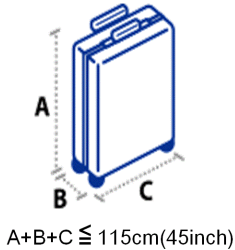
Passengers must have valid passports, visas, and other applicable travel documents ready. Travel documents will be checked at the check-in counter and boarding gate.



[Carry-on Baggage]

For international flights, each passenger may bring on board one piece of carry-on baggage in addition to one personal item.

Carry-on baggage must weigh 10 kg or less and be within the following dimensions: 55 cm x 40 cm x 25 cm (total linear dimensions cannot exceed 115 cm). (Size restrictions may vary depending on the type of aircraft that the flight is operated with.)



Note: Check-in guidelines may vary for codeshare flights. For details, please contact the operating carrier directly.

For staff use
DOAN/THI THU THAO MS
NH 0101 06JAN2024

ETKT 20593832044011

SEAT
21G

SEC
055

