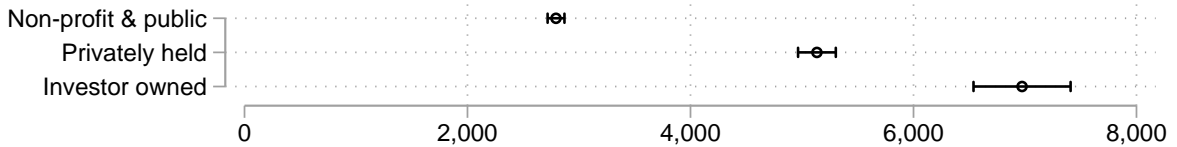
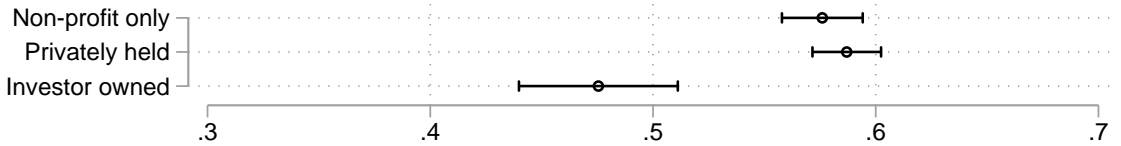


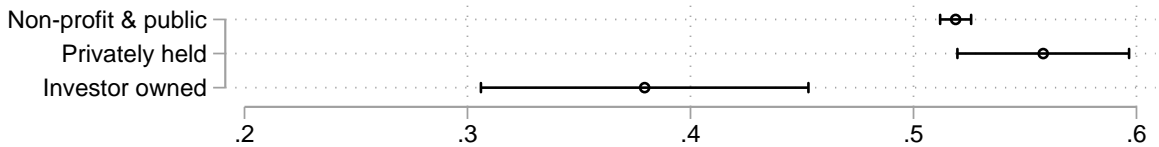
First year loan borrowing (2016 \$, 2000-2015)



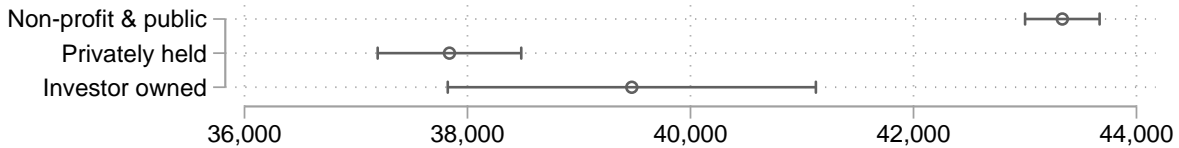
Graduation rate (lower degree/certificate - 1992-2015)



Graduation rate (4-year degree - 1992-2013)



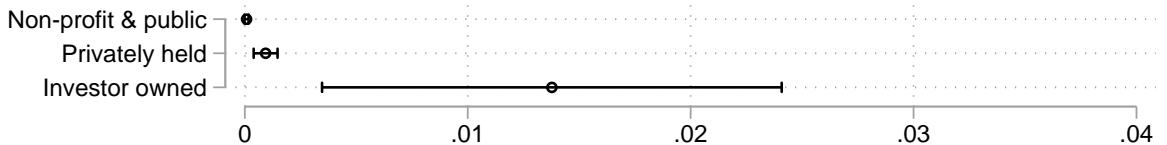
Mean pay for exiting students (1998-2007) 6 years after school (2016 \$)



Share exiting students (2007-2013) who repaid any debt after 3 years



Probability of incurring law enforcement action (1990-2015)



Borrower defense claims per 1,000 students (2015)

