



BANK LONE REPORT | SUMMARY



Summary

Overview

Details

State

All

Purpose

All

Grade

All

Total Loan Applications

38.6K

MTD 4.31K
MOM 6.91%

Total Funded Amounts

\$435.8M

MTD \$53.98M
MoM 13.04%

Total Received Amount

\$473.1M

MTD \$58.07M
MoM 16.63%

Average Interest Rate

12.0%

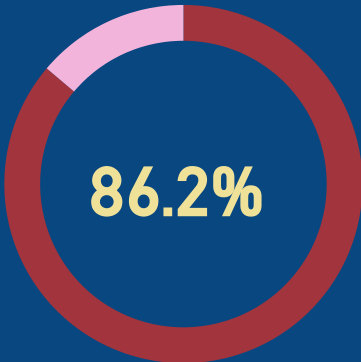
MTD 12.36%
MoM 3.47%

Average DTI

13.3%

MTD 13.67%
MoM 2.73%

Good Loan Issued



Good Loan Applications

33K

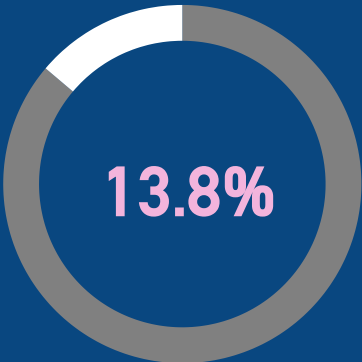
Good Loan Funded Amount

\$370.2M

Good Loan Amount Received

\$435.8M

Good Loan Issued



Bad Loan Applications

5K

Bad Loan Funded Amount

\$65.5M

Bad Loan Amount Received

\$37.3M

Loan

loan_status	Total Loan Appliaions	Total Founded A mount	Total Amount Recieved	MTD Funded Amount	MTD Total Amount Received	Average Intrest Rate	Average DTI
Current	1098	\$1,88,66,500	\$2,41,99,914	\$39,46,625	\$49,34,318	15.10%	14.72%
Charged Off	5333	\$6,55,32,225	\$3,72,84,763	\$87,32,775	\$53,24,211	13.88%	14.00%
Fully Paid	32145	\$35,13,58,350	\$41,15,86,256	\$4,13,02,025	\$4,78,15,851	11.64%	13.17%
Total	38576	\$43,57,57,075	\$47,30,70,933	\$5,39,81,425	\$5,80,74,380	12.05%	13.33%



BANK LONE REPORT | OVERVIEW



Summary

Overview

Details

Select Measure

Total Amount Recieved

State

All

Purpose

All

Grade

All

Total Loan Applications

38.6K

MTD

MoM

4.31K

6.91%

Total Funded Amounts

\$435.8M

MTD

MoM

\$53.98M

13.04%

Total Received Amount

\$473.1M

MTD

MoM

\$58.07M

16.63%

Average Interest Rate

12.0%

MTD

MoM

12.36%

3.47%

Average DTI

13.3%

MTD

MoM

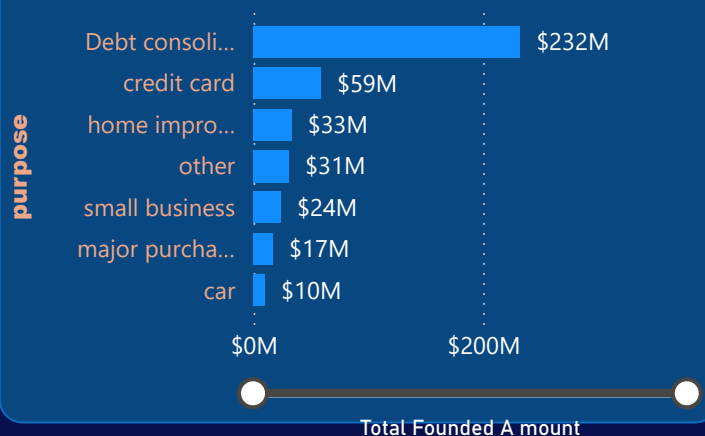
13.67%

2.73%

Total Loan Applications by Month

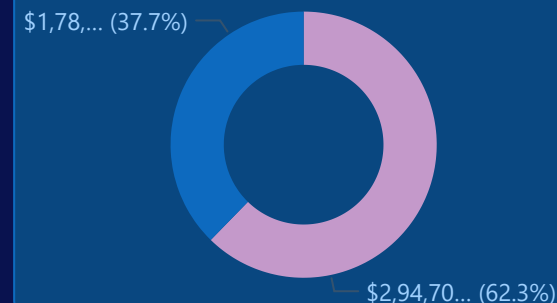


Total Founded A mount by purpose

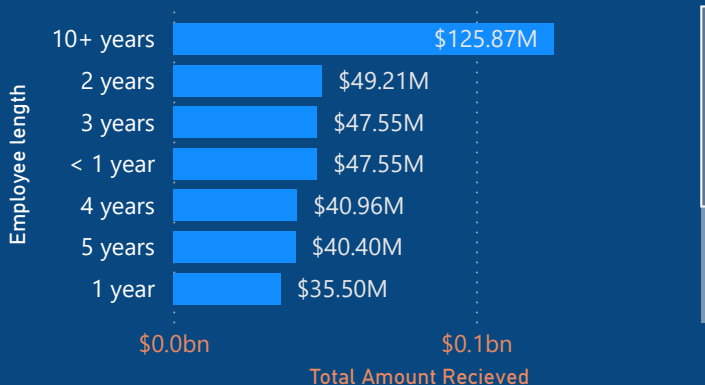


Total Amount Recieved by term

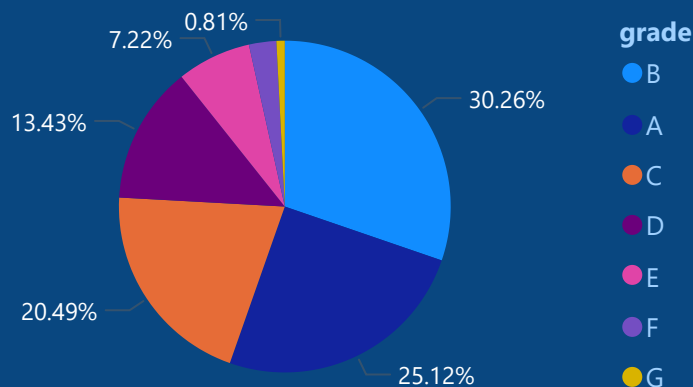
term ● 36 months ● 60 months



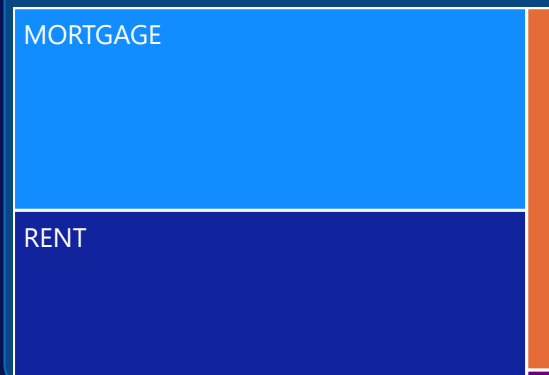
Total Amount Recieved by Employee length



Count of application_type by grade



Total Loan Applicaions by home ownership





BANK LONE REPORT | DETAILS



Summary

Overview

Details

State

All

Purpose

All

Grade

All

Total Loan Applications

38.6K

MTD

4.31K

MoM

6.91%

Total Funded Amounts

\$435.8M

MTD

\$53.98M

MoM

13.04%

Total Received Amount

\$473.1M

MTD

\$58.07M

MoM

16.63%

Average Interest Rate

12.0%

MTD

12.36%

MoM

3.47%

Average DTI

13.3%

MTD

13.67%

MoM

2.73%

id	purpose	home_ownership	grade	issue_date	Total Founded Amount	Sum of int_rate	Sum of installment	Total Amount Recieved
632417	small business	OWN	F	11 May 2021	\$35,000	0.20	932.17	\$10,430
653921	renewable_energy	MORTGAGE	D	11 March 2021	\$35,000	0.16	851.51	\$39,846
668166	credit card	MORTGAGE	G	11 February 2021	\$35,000	0.20	936.66	\$53,494
670409	Debt consolidation	RENT	F	11 February 2021	\$35,000	0.19	907.73	\$49,122
672549	credit card	MORTGAGE	E	11 February 2021	\$35,000	0.17	872.48	\$52,349
672680	Debt consolidation	OWN	E	11 February 2021	\$35,000	0.16	858.59	\$35,479
673070	Debt consolidation	MORTGAGE	E	11 February 2021	\$35,000	0.18	879.47	\$3,511
673667	credit card	MORTGAGE	D	11 February 2021	\$35,000	0.16	851.51	\$41,509
674426	Debt consolidation	MORTGAGE	F	11 March 2021	\$35,000	0.18	893.54	\$53,612
674448	Debt consolidation	MORTGAGE	G	11 February 2021	\$35,000	0.20	936.66	\$56,199
674846	home improvement	MORTGAGE	C	11 February 2021	\$35,000	0.14	1,192.83	\$41,819
674982	Debt consolidation	MORTGAGE	G	11 February 2021	\$35,000	0.21	951.21	\$14,374
675763	home improvement	MORTGAGE	E	11 February 2021	\$35,000	0.18	879.47	\$43,703
676268	Debt consolidation	MORTGAGE	C	11 February 2021	\$35,000	0.13	1,173.91	\$41,341
676756	Debt consolidation	MORTGAGE	E	11 February 2021	\$35,000	0.17	872.48	\$49,760
678088	home improvement	MORTGAGE	E	11 March 2021	\$35,000	0.18	879.47	\$41,630
678292	Debt consolidation	MORTGAGE	E	11 February 2021	\$35,000	0.17	865.52	\$45,468
679046	Debt consolidation	OWN	F	11 February 2021	\$35,000	0.16	858.59	\$10,297