

# Sales and Returns Analysis

700.4...

Sum of Profit

31K

Sum of Quantity

54K

Sum of Aging

410.16

Sum of Discount

24K

Sum of Sales Amount

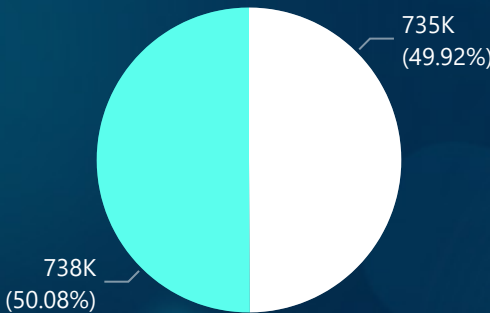
2M

total sales

Sum of Discount



Sum of Year by Year



Date Year


● 2015

● 2016

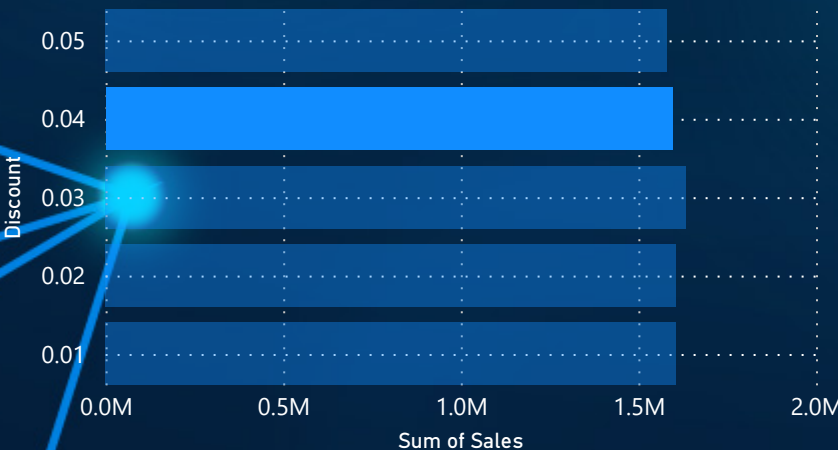
Profit by Sales

Sum of Quantity and Sum of Shipping Cost by Discount

● Sum of Quantity ● Sum of Shipping Cost



Sum of Sales by Discount



Sum of Sales

