

**Name: Khushangee DarshnaBen Solanki.**

**Enrolment no.: 200160116514**

**24-06-2021**

**Problem and its solution?**

- Our group studies on different problem in our daily life and how to solve it.
- Our project member calls their friends and other educated person to see what type of problem occurred in their life.
- I searched all the problem on the internet. She finds what type of problem is facing by people.
- Nisarag rakholiya and Bhavy patel both search problem in daily life.
- Tushar Patel is doing work to listing out what they had searched and fetching how problem can solved.
- Then we discuss all the problem which can be solve by us.
- We discuss various problem like
  1. book store website: in this online trend and this type of situation where everyone studying online everyone needs books so we are thinking to make a website which provide all the books and other materials.
  2. college management system: manging the college its all the different section and department and providing student AI chat board where student can fix their common problems.
  3. path and path: in this problem we are thinking to make app that give lift when you are going to one position to other position and you have enough space to seat in your vehicle you can give the lift to people who have same destiny. means in your way(route). For example, if one person going to Ahmedabad to modasa in car and have empty seats and if he/she want to share then he/she use our app and can share his/her car to other people who have same route.
  4. Delivery App : we find this problem in our regular basis. This problem is find by our own project member Patel bhavy and Patel Tushar. In that situation books of sem4 was at bhavy's house and Tushar can't want to his home because of some problem and there was some delivery app available but it cost more. So find that this is going wrong.

->this type of problem we fetched and we discussed with our respected faculty and our group member.

We have arranged group meeting to discuss about taking a new project or select our previous year project as Current semester project. In that discussion we finalize our decision as taking previous year project for current semester DE subject. but we are here in improvement stage so we adding more features to our product.

### 01-07-2021

After discussion with sir we arranged group meeting and prepared points that should be prepared

1. *Problem and its solution (Group task)*
2. *Why this app is required (Group task)*
3. *Various apps that should be stated into comparison table*
  - a. *Wefast app (Given to Nisarg - 200160116517)*
  - b. *Deliforce delivery management (given to Bhavya -200160116512)*
  - c. *Saral app(given to me -200160116514)*
  - d. *Portar delivery app (given to Tushar -200160116507)*
4. *Policy Design (Tushar Patel, Nisarg rakholiya)*
5. *Comparison table (Bhavya Patel, me)*

**03-07-2021**

### **Summary on Saral app**

- We are planning to implement our project named swiftly delivery. So for that we search apps which provide same service which we want to serve to people. So that our team distributed to find different apps or website which provides same service. So, after searching a number of applications we found some good application. So, I found saral application (.apk) which is providing this type of services.

- Saral app is an Android app which is used to send your parcel to one point to another point. Saral App is developed by Ship-rocket – eCommerce Logistics Solution. Which is ecommerce company for courier service.

- Saral app is released on 16 Jun 2020. It looks pretty good and nice GUI based application.


#### **Saral app have different features like:**

1. With Saral, any retail shop owner or a small business can create an order or directly send packages – groceries, medicines, or any essentials to customers nearby.

2. With Saral, you can ship both prepaid and COD orders.

3. Saral is available in both languages English and Hindi.

4. Authentication using Mobile number with OTP(one time password)

5. Ai based chat bot. 6. It gives different options what we want to send [like book 

7. It gives different options for weights 0 to 15 kg

8. It customers care open at 10:00 AM to 7:00 PM from Monday to Saturday.

9. It provides you fast delivery option (same day delivery option).

- Saral App provides this type of features for user interaction with there Application.




























- Saral App is simple and easy to use and every one can easily use it non educational people can you it After that we have also searched about another application which are summarized below

05-07-2021

All group members submitted the reports on the different delivery management apps. to summarize this I have prepared comparison table.

Here it is

Feature name	Portar Delivery app	Deliforce delivery app	Saral app	WeFast Application	Swiftly delivery
<b>General Features</b>					
Real time tracking	✓	✓	✓	✓	✓
Automatic delivery task assignment	✗	✓	✗	✗	✓
<b>Delivery Agent features</b>					
Notification for new tasks	✓	✓	✗	✗	✓
Customer signature as proof of delivery /picture proof	✗	✓	✗	✓	✓
Smart routing system (Show optimized route based on accepted task)	✓	✓	✓	✓	✓
<b>Customer features</b>					
SMS/ CALL features to get delivery information	✗	✓	✓	✓	✓
Helper facility	✓	✗	✗	✗	✓
In-app wallet	✓	✗	✓		✓
COD payment	✓	✗	✓	✓	✓
Prepaid payment(Paytm, Phone pay,UPI payment)	✓	✓	✓	✓	✓
AI chatbot	✓	✗	✓	✓	✓

Available in different languages			English and Hindi		
Available on different platform			Android Only		Android Only
Customer care					
Insurance					
Admin features					
Business Analytics					
Agent reports					

**08-07-2021**

Sir informed us to prepare AEIOU sheet.

**11-07-2021**

Based on sir's instruction we have started to discussion various points of various points of AEIOU sheet. We have arranged Google meet to discuss all aspects of AEIOU sheet.

During discussion I have listed all the key points that should be written into AEIOU sheet then I have prepared AEIOU sheet.

Here it is

AEIOU Summary:	
Domain Name: SWIFTLY DELIVERY	
<b>Environment:</b>	<b>Interactions:</b>
Rainy season	Sender to delivery boy
Intercity location	receiver to delivery boy
Covid restricted area	Delivery boy to transfer office
Intracity locations	Delivery boy to Organization
	User to customer care
	User to AI chatbot
	<b>Objects:</b>
	Vehicle
	Mobile device
	Packet
	Internet connection
	Parcel bag
<b>Activities:</b>	<b>Users:</b>
Picking up parcel	Students
Packing up packet	Professionals
Pasting tracking slip	Restaurants
Parcel Cancelation	Aged people
Verifying weight of packet	Grocery shops
Transferring packet to related area's office	Medical shops
Delivering parcel	Normal people

**17-07-2021**

After a discussion with sir I have reformed the AEIOU sheet, making changes to the sheet, adding and removing some key notes. sir also told us to prepare empathy mapping and mind mapping canvas.

AEIOU Summary:		Group ID:	Date:	Version:																						
		Domain Name:	SWIFTIV																							
<b>Environment:</b> <table border="1"> <tr><td>Rainy season</td></tr> <tr><td>Intercity location</td></tr> <tr><td>Covid restricted area</td></tr> <tr><td>Intracity locations</td></tr> <tr><td>Traffic jammed area</td></tr> <tr><td>Winter</td></tr> <tr><td>Summer</td></tr> <tr><td>International Parcels</td></tr> </table>	Rainy season	Intercity location	Covid restricted area	Intracity locations	Traffic jammed area	Winter	Summer	International Parcels	<b>Interactions:</b> <table border="1"> <tr><td>Sender to delivery boy</td></tr> <tr><td>receiver to delivery boy</td></tr> <tr><td>Delivery boy to transfer office</td></tr> <tr><td>Delivery boy to Organization</td></tr> <tr><td>User to customer care</td></tr> <tr><td>Sender to Packet</td></tr> <tr><td>Receiver to packet</td></tr> <tr><td>Delivery boy to Vehicle</td></tr> </table>	Sender to delivery boy	receiver to delivery boy	Delivery boy to transfer office	Delivery boy to Organization	User to customer care	Sender to Packet	Receiver to packet	Delivery boy to Vehicle	<b>Objects:</b> <table border="1"> <tr><td>Vehicle</td></tr> <tr><td>Packet</td></tr> <tr><td>Parcel bag</td></tr> <tr><td>Pen</td></tr> <tr><td>Order Checklist</td></tr> <tr><td>Sellotape</td></tr> </table>			Vehicle	Packet	Parcel bag	Pen	Order Checklist	Sellotape
Rainy season																										
Intercity location																										
Covid restricted area																										
Intracity locations																										
Traffic jammed area																										
Winter																										
Summer																										
International Parcels																										
Sender to delivery boy																										
receiver to delivery boy																										
Delivery boy to transfer office																										
Delivery boy to Organization																										
User to customer care																										
Sender to Packet																										
Receiver to packet																										
Delivery boy to Vehicle																										
Vehicle																										
Packet																										
Parcel bag																										
Pen																										
Order Checklist																										
Sellotape																										
<b>Activities:</b> <table border="1"> <tr><td>Posting a post</td></tr> <tr><td>Picking up parcel</td></tr> <tr><td>Packing up packet</td></tr> <tr><td>Pasting tracking slip</td></tr> <tr><td>Parcel Cancellation</td></tr> <tr><td>Verifying weight of packet</td></tr> <tr><td>Driving</td></tr> <tr><td>Transferring packet to related area's office</td></tr> <tr><td>Delivering parcel</td></tr> <tr><td>Customs Checks</td></tr> <tr><td>Shipping</td></tr> <tr><td>Loading packet into cargo Plane or Ship</td></tr> </table>	Posting a post	Picking up parcel	Packing up packet	Pasting tracking slip	Parcel Cancellation	Verifying weight of packet	Driving	Transferring packet to related area's office	Delivering parcel	Customs Checks	Shipping	Loading packet into cargo Plane or Ship	<b>Users:</b> <table border="1"> <tr><td>Students</td></tr> <tr><td>Professionals</td></tr> <tr><td>Restaurants</td></tr> <tr><td>Aged people</td></tr> <tr><td>Grocery shops</td></tr> <tr><td>Medical shops</td></tr> <tr><td>Normal people</td></tr> </table>				Students	Professionals	Restaurants	Aged people	Grocery shops	Medical shops	Normal people			
Posting a post																										
Picking up parcel																										
Packing up packet																										
Pasting tracking slip																										
Parcel Cancellation																										
Verifying weight of packet																										
Driving																										
Transferring packet to related area's office																										
Delivering parcel																										
Customs Checks																										
Shipping																										
Loading packet into cargo Plane or Ship																										
Students																										
Professionals																										
Restaurants																										
Aged people																										
Grocery shops																										
Medical shops																										
Normal people																										

Now to make empathy mapping canvas we have arranged google meet. and discussed various key points of empathy mapping canvas



Here is the Empathy mapping canvas

Design For : SWIFTLY DELIVERY

Design By

Date

Version

USER		STAKEHOLDERS	
SENDER	RECEIVER	Restaurants	Grocery shops
DELIVERY BOY	DELIVERY MANAGER	Medical shops	Colleges
Customer care	Admin	Students	

ACTIVITIES		
Posting a post	Parcel Cancellation	Delivering parcel
Packaging packet	Verifying weight of packet	Customs Checks
Picking up parcel	Driving	Shipping
Pasting tracking slip	Transferring packet to related area's office	Loading packet into cargo Plane or Ship

<b>STORY BOARDING</b> <b>HAPPY</b> Pratik was in his office and he did not able to eat his homemade lunch.so he call his wife and she use this application to send lunch to her husband. so, she set her and her husband's location. after that the delivery boy went to the location to take parcel and deliver it. hence, Pratik is happy.
<b>HAPPY</b> Tushar was in the college and forgot his Assignment book.so open this application and select his home address and his destination address, after that he get the assignment book on time with the help of this application and completed his submission on time. hance, Tushar is happy
<b>SAD</b> Ravi was in the collage his interview and accidently he forgot his certificate. because he is in interview, he can't got to home get his certificate. due to this this he was rejected by the interviewer. hance, Ravi is sad
<b>SAD</b> Raj and Vinit were two friends, once upon a time Vinit want his book to complete his assignment but that book was given to raj. so he called raj for getting his book. but raj was not able to back Vinit's book because he is so sick. so Vinit wouldn't complete his assignment on time. hance, Vinit is sad