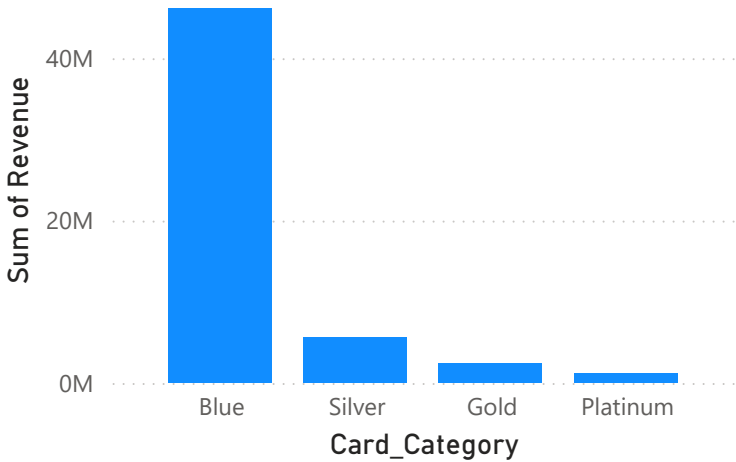
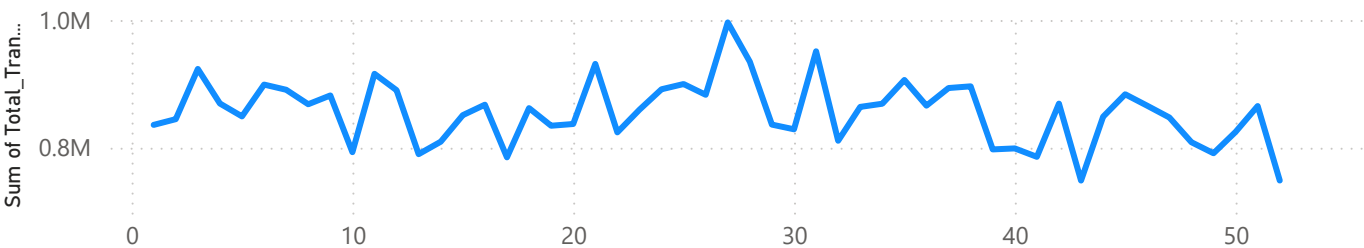


Sum of Revenue by Card_Category



Sum of Total_Trans_Amt by week_num2



week_num2	Previous_week_revenue	Current_week_revenue	WOW_Rervenue
52	1070439	933134	-12.8%
51	1026549	1070439	4.3%
50	980152	1026549	4.7%
49	1008777	980152	-2.8%
48	1047120	1008777	-3.7%

CREDIT CARD TRANSACTION REPORT

Revenue

55M

Count

656K

Amount

45M

Total Interest

8M

Q4

Q3

Q2

Q1

Silver

Blue

Gold

Platinum

medium

low

high

Week_Start_Date

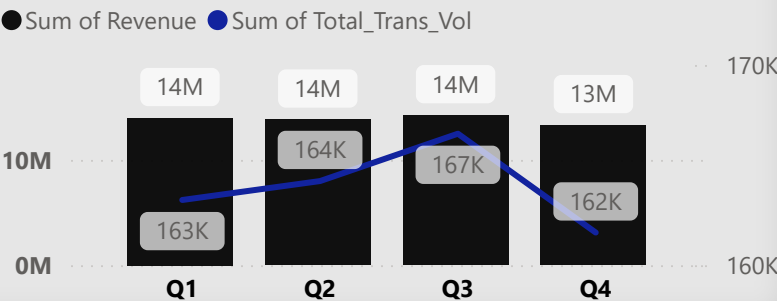
All

F

M

Card_Category	Sum of Revenue	Sum of Total_Trans_Amt	Sum of Interest_Earned
Blue	46139398	36957875	6495888
Silver	5586332	4586746	812081
Gold	2454072	2024078	373784
Platinum	1135608	953314	161629
Total	55315410	44522013	7843382

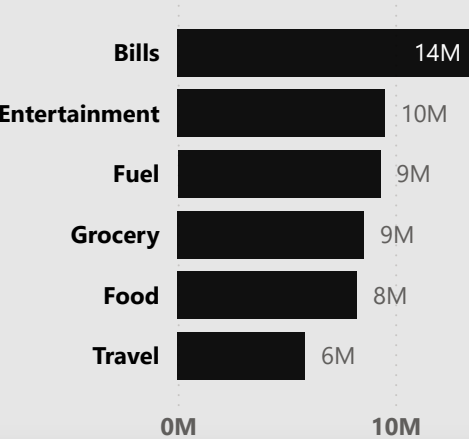
QTR Revenue and Total Trans Count



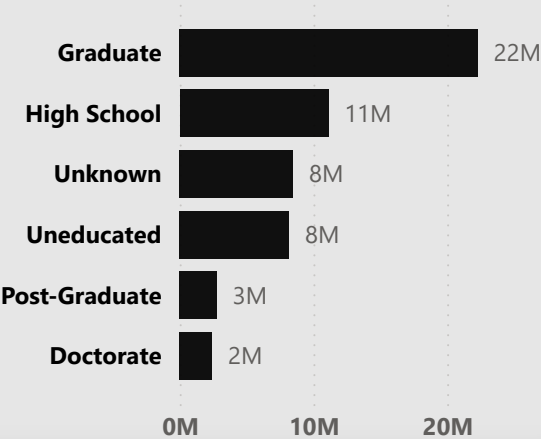
Revenue by Use Chip



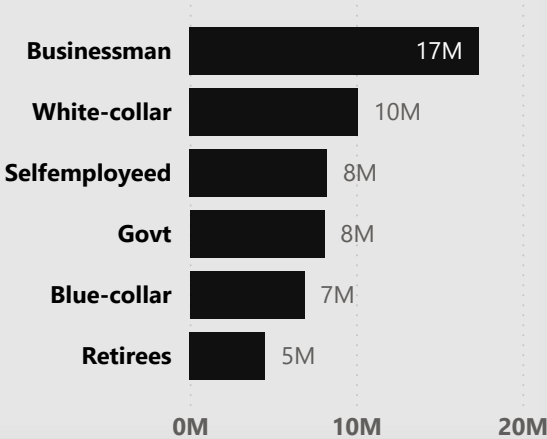
Revenue by Expenditure



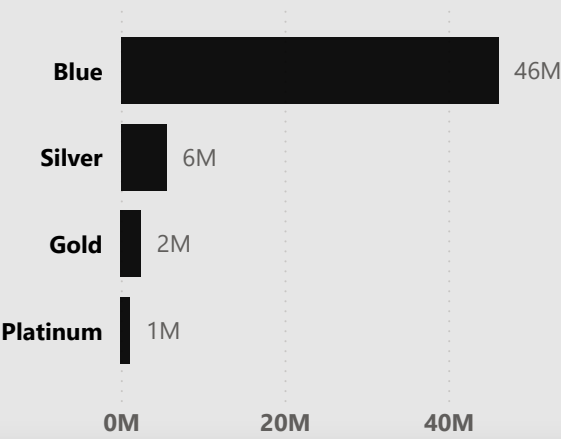
Revenue by Education



Revenue by Job



Revenue by Card



CREDIT CARD CUSTOMER REPORT

Week_Start_Date

All

Silver

Blue

Gold

Platinum

Revenue

55M

Count

656K

Income

576M

CSS

3.19

M

30M

F

25M

Swipe

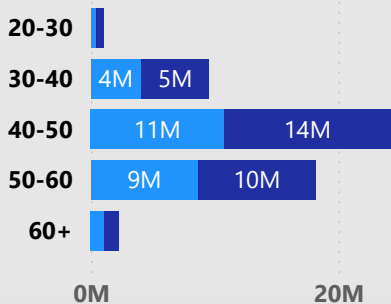
Online

Chip

Customer_Job	Sum of Revenue	Sum of Interest_Earned	Sum of Income
Businessman	17387832	2539390	186959919
White-collar	10114656	1441074	103930055
Selfemployeed	8261758	1119742	75313288
Govt	8111701	1160016	88773989
Blue-collar	6904279	952801	72262158
Retirees	4535184	630359	48675030
Total	55315410	7843382	575914439

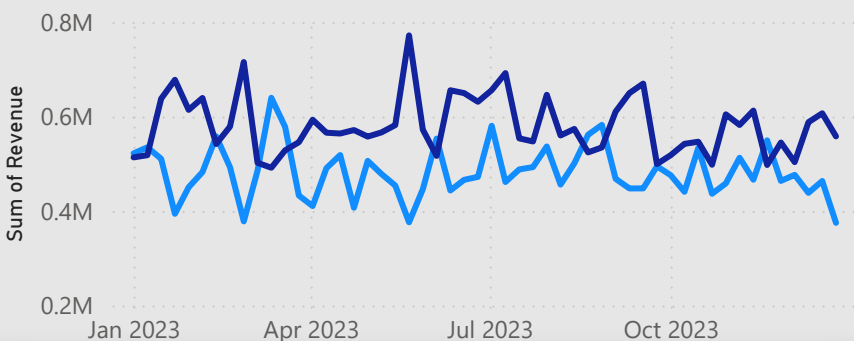
Revenue by Age Group

Gender F M



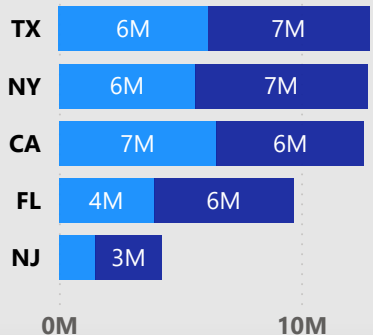
Revenue by Year, Month, Day and Gender

Gender F M



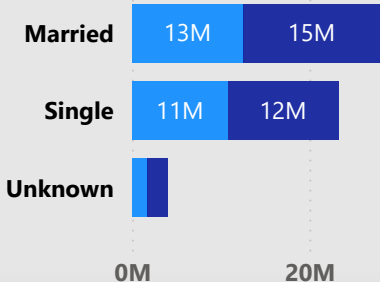
Top 5 State

Gender F M



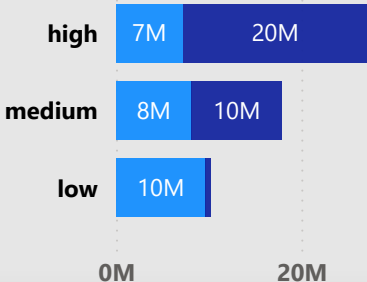
Revenue by Marital Status

Gen... F M



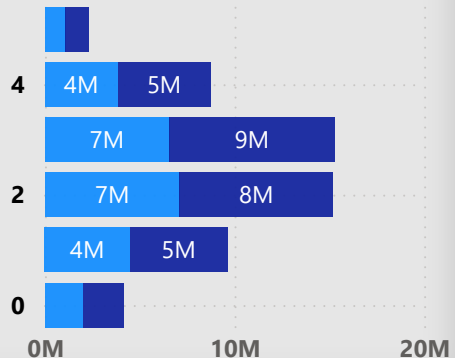
Revenue by Income Group

Gen... F M



Revenue by Dependent

Gender F M



Revenue by Education

Gender F M

