

# HR Analytics Dashboard

Human Resources

Research & Development

Sales

Count of Employee

1470

Total Attrition

237

Attrition Rate

16.12%

Average Age

37

Average Income

6.50K

Average years

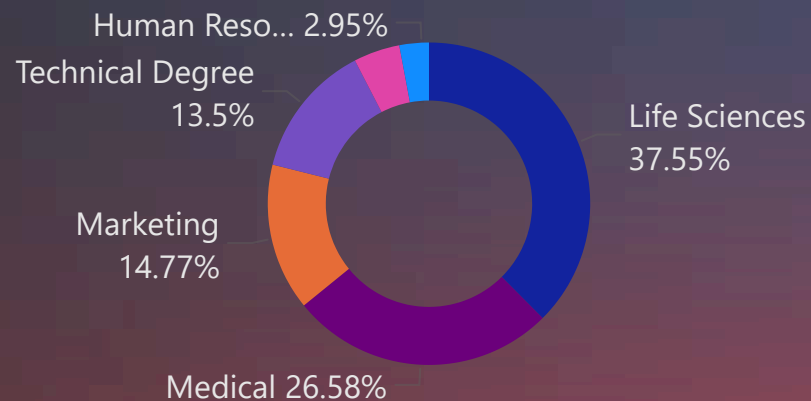
7.01

Attrition by Gender

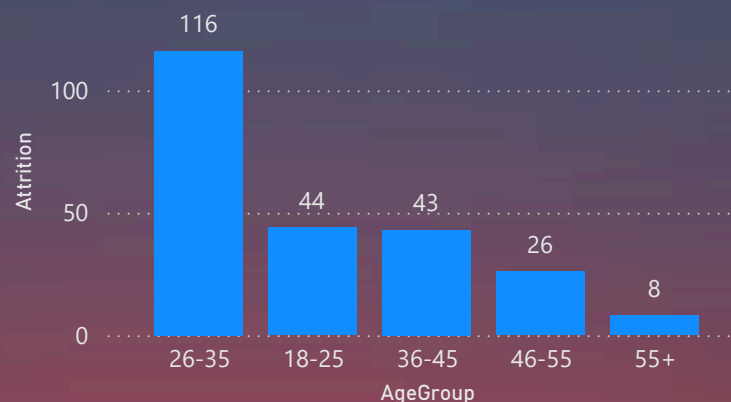
Male

Female

Attrition by EducationField



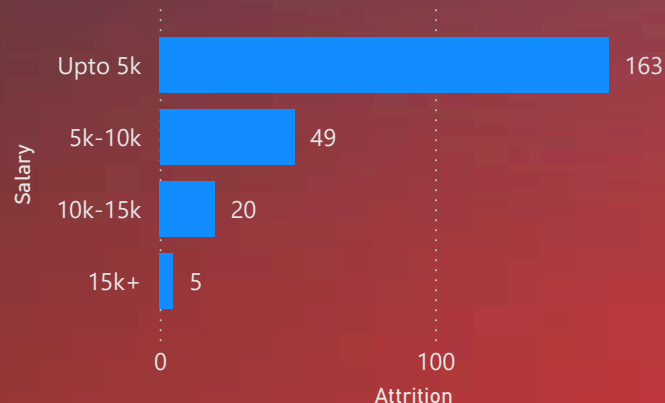
Attrition by Age



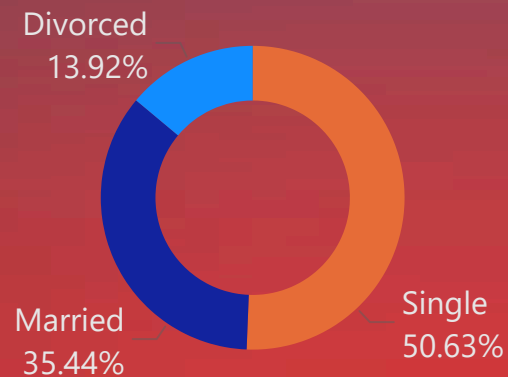
JobRole

	1	2	3	4	Total
Sales Representative	7	10	9	7	33
Sales Executive	16	9	18	14	57
Research Scientist	13	10	15	9	47
Research Director	0	1	1	0	2
Manufacturing Director	2	2	4	2	10
Manager	1	2	1	1	5
Laboratory Technician	20	8	21	13	62
Human Resources	5	2	3	2	12
Healthcare Representative	2	2	1	4	9
Total	66	46	73	52	237

Attrition by Salary



Attrition by Marital Status



Attrition by EducationField



JobLevel

☐ Select all

☐ 1

☐ 2

☐ 3

☐ 4

☐ 5