

ROAD ACCIDENT ANALYSIS

Weather Conditions

All



Road Surface

All



Total CY Casualties

196K

-11.9%

Total CY Accidents

144K

-11.7%

Total Fatal Casualties

2.9K

-32.5%

Total Serious Accidents

18.8K

-14.5%

Total Slight Accidents

124.09K

-10.8%

Casualties by Vehicle Types



AGRICULTURE

399



BICK

15610



BUS

6573



CAR

155804



OTHER

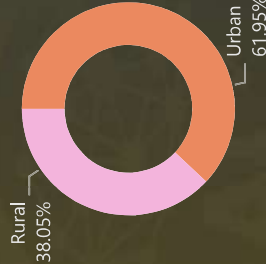
1446



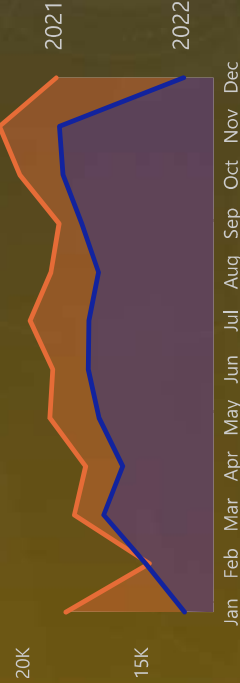
VAN

15905

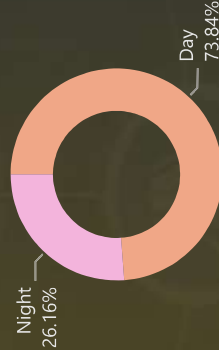
CY Casualties Urba/ Rural_Area



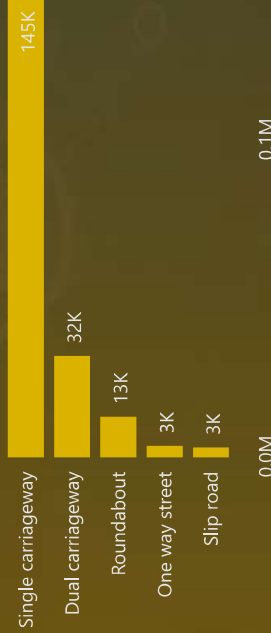
CY Casualties Vs PY Casualties Monthly Trends



CY Casualties Day/Night



CY Casualties by Road_Type



Casualties by Location

