



For Traders, by Traders



CHART PATTERNS CHEAT SHEET

Spot trading opportunities in good times
and bad with 20 classical chart patterns.



Brokers We Recommend

FP Markets

[Visit website](#)[Write a review](#)

Not eligible: clients in the USA and sanctioned countries. **Eligible:** UK, CA, AU, EU and elsewhere.

Trade CFDs on Forex, crypto, indices, over 1,000 stocks, precious metals and more with **leverage up to 1:500**. FP Markets supports all trading styles and Expert Advisors on MetaTrader 4, 5 and cTrader. You'll also get complimentary trading signals from Trading Central as soon as you fund your account.

4XC

[Visit website](#)[Write a review](#)

Not eligible: clients in the USA, Iraq, Iran and other sanctioned countries.

Trade CFDs on the price of gold and silver with leverage up to 1:500 on the MT4 and MT5 platforms. 4XC supports all trading styles and Expert Advisors. You'll also get a **50% equity bonus on your first deposit***.

FxPro

[Visit website](#)[Write a review](#)

Not eligible: clients in the USA, Canada, the Russian Federation and sanctioned countries.

Trade CFDs on gold and silver on MetaTrader 4, 5 or cTrader. The maximum leverage available to you will depend on your country of residence. As an FxPro client, you'll also get complimentary access to daily trading signals from Trading Central, and free educational courses.

* Offer valid at publication time.

Chart Patterns Cheat Sheet

By [Brokerpedia.com](https://www.brokerpedia.com)

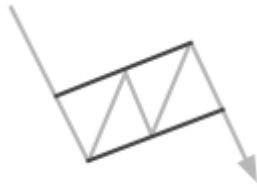
C

Bullish Flag



C

Bearish Flag



C

Bullish Pennant



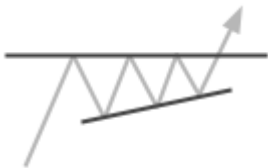
C

Bearish Pennant



C

Ascending Triangle



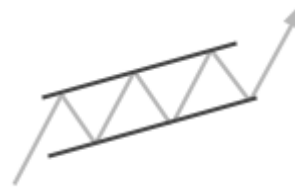
C

Descending Triangle



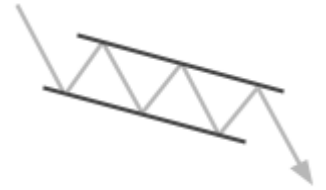
C

Bullish Channel



C

Bearish Channel



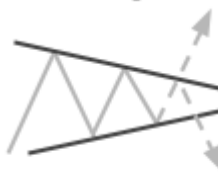
C

Cup with Handle



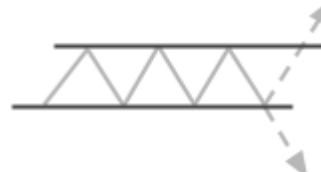
N

Symmetrical Triangle



N

Rectangle



C

Continuation pattern: marks a consolidation phase in the current trend.

R

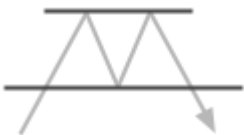
Reversal pattern: points to a trend reversal.

N

Neutral pattern: a move in either direction is possible.

R

Double Top



R

Double Bottom



R

Head and Shoulders



R

Inverse Head and Shoulders



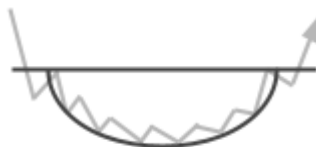
R

Diamond Top



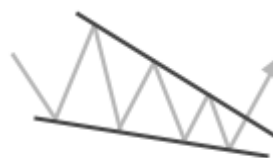
R

Rounding Bottom



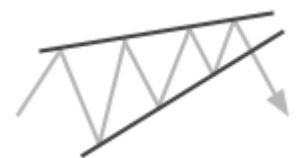
R

Falling Wedge



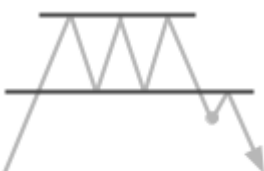
R

Rising Wedge



R

Triple Top



R

Triple Bottom



R

Bump and Run



R

Megaphone



Interactive Chart Patterns

By [Brokerpedia.com](https://www.brokerpedia.com), hosted on [TradingView](https://www.tradingview.com)




































[Get up to 1:500 leverage with a regulated broker ▶](#)

#	Continuation Patterns				
1	Flag (Bullish)	Bitcoin	Daily	Crypto	Open Chart ▶
2		SENSEX	Daily	Stocks	Open Chart ▶
3		CADCHF	Daily	Forex	Open Chart ▶
4	Flag (Bearish)	EURUSD	Daily	Forex	Open Chart ▶
5		Zim	Daily	Stocks	Open Chart ▶
6		Solana	Daily	Crypto	Open Chart ▶
7	Pennant (Bullish)	Shiba Inu	Daily	Crypto	Open Chart ▶
8		Meta Platforms	Daily	Stocks	Open Chart ▶
9		Zim	Daily	Stocks	Open Chart ▶
10	Pennant (Bearish)	EURUSD	Daily	Forex	Open Chart ▶
11		IAG	Daily	Stocks	Open Chart ▶
12		Starbucks	Daily	Stocks	Open Chart ▶
13	Ascending Triangle	USDJPY	Daily	Forex	Open Chart ▶
14		USDTRY	Daily	Forex	Open Chart ▶
15		Tron	Daily	Crypto	Open Chart ▶
16		Gold	Daily	Metals	Open Chart ▶
17		AMC Entertainment	Daily	Stocks	Open Chart ▶
18		Meta Platforms	Daily	Stocks	Open Chart ▶
19	Descending Triangle	GBPUSD	Daily	Forex	Open Chart ▶
20		Gold	Daily	Metals	Open Chart ▶
21		Silver	Weekly	Metals	Open Chart ▶
22		ARK	Daily	Stocks	Open Chart ▶
23		Alibaba	Daily	Stocks	Open Chart ▶
24		Tilray	Daily	Stocks	Open Chart ▶

BRKERPEDIA

Trading forums, guides and broker reviews

[Brokerpedia.com](https://www.brokerpedia.com)

25	Channel (Bullish)	Energy	Weekly	Stocks	Open Chart 
26		GBPUSD	Weekly	Forex	Open Chart 
27		DXY	Daily	Forex	Open Chart 
28	Channel (Bearish)	Peloton	Daily	Stocks	Open Chart 
29		Antero Resources	Daily	Stocks	Open Chart 
30		GBPUSD	Daily	Forex	Open Chart 
31	Channel (Horizontal)	Hilton	Weekly	Stocks	Open Chart 
32		Ocado	Weekly	Stocks	Open Chart 
33		Sainsbury's	Monthly	Stocks	Open Chart 
#	Continuation Patterns (cont'd)				
34	Cup with Handle	Antero Resources	Daily	Stocks	Open Chart 
35		ExxonMobil	Weekly	Stocks	Open Chart 
36		Wheaton Precious Metals	Daily	Stocks	Open Chart 
37		Apple	Daily	Stocks	Open Chart 
#	Neutral Patterns				
38	Symmetrical Triangle	Nike	Daily	Stocks	Open Chart 
39		Cleveland-Cliffs	Weekly	Stocks	Open Chart 
40		EURUSD	Daily	Forex	Open Chart 
41		FTT	Daily	Crypto	Open Chart 
42	Rectangle	Algorand	Daily	Crypto	Open Chart 
43		BRLUSD	Weekly	Forex	Open Chart 
44		Électricité de France	Daily	Stocks	Open Chart 
45		Thungela Resources	Daily	Stocks	Open Chart 
#	Reversal Patterns				
46	Double Top	Zoom	Daily	Stocks	Open Chart 
47		Netflix	Daily	Stocks	Open Chart 
48		Target	Weekly	Stocks	Open Chart 
49		US Home Construction ETF	Daily	Stocks	Open Chart 
50		EURUSD	Weekly	Forex	Open Chart 
51		AUDUSD	Weekly	Forex	Open Chart 
52	Double Bottom	Ethereum	Daily	Crypto	Open Chart 
53		US Dollar Index	Weekly	Forex	Open Chart 
54		BBVA	Weekly	Stocks	Open Chart 
55		EasyJet	Weekly	Stocks	Open Chart 
56		Airbnb	Weekly	Stocks	Open Chart 
57		Silver	Weekly	Metals	Open Chart 
58	Head and Shoulders	Matic	Daily	Crypto	Open Chart 
59		Ethereum	Weekly	Crypto	Open Chart 

#	Reversal Patterns (cont'd)				
60		USDCHF	Weekly	Forex	Open Chart ►
61		AUDEUR	Weekly	Forex	Open Chart ►
62		Microsoft	Weekly	Stocks	Open Chart ►
63		Shopify	Daily	Stocks	Open Chart ►
64	Inverse Head and Shoulders	GBPCAD	Daily	Forex	Open Chart ►
65		USDJPY	Daily	Forex	Open Chart ►
66		Bitcoin	Daily	Crypto	Open Chart ►
67		Luna	Daily	Crypto	Open Chart ►
68		Ford	Weekly	Stocks	Open Chart ►
69		Amazon	Weekly	Stocks	Open Chart ►
70	Diamond Top	Verizon	Weekly	Stocks	Open Chart ►
71		Dogecoin	Daily	Crypto	Open Chart ►
72		EURCAD	Daily	Forex	Open Chart ►
73		EURUSD	Weekly	Forex	Open Chart ►
74	Falling Wedge	Freeport McMoran	Weekly	Stocks	Open Chart ►
75		Amazon	Weekly	Stocks	Open Chart ►
76		MicroStrategy	Weekly	Stocks	Open Chart ►
77		WOO Network	Daily	Crypto	Open Chart ►
78	Rising Wedge	GBPJPY	Daily	Forex	Open Chart ►
79		EURUSD	Daily	Forex	Open Chart ►
80		General Electric	Weekly	Stocks	Open Chart ►
81		Credit Suisse	Weekly	Stocks	Open Chart ►
82	Rounding Bottom	Cheniere Energy	Weekly	Stocks	Open Chart ►
83		Best Buy	Weekly	Stocks	Open Chart ►
84		Gold	Daily	Metals	Open Chart ►
85		USDCHF	Weekly	Forex	Open Chart ►
86		AUDGBP	Weekly	Forex	Open Chart ►
87		GBPUSD	Weekly	Forex	Open Chart ►
88	Triple Top	Invesco Solar ETF	Daily	Stocks	Open Chart ►
89		Revlon	Weekly	Stocks	Open Chart ►
90		Gold	Daily	Metals	Open Chart ►
91		Copper ETF	Weekly	Metals	Open Chart ►
92	Triple Bottom	Meta Platforms	Daily	Stocks	Open Chart ►
93		American Express	Weekly	Stocks	Open Chart ►
94		JPYEUR	Weekly	Forex	Open Chart ►
95		GBPUSD	Weekly	Forex	Open Chart ►

96	Bump and Run	GameStop	Daily	Stocks	Open Chart ►
97		Xpeng	Daily	Stocks	Open Chart ►
98		Moderna	Weekly	Stocks	Open Chart ►
99		Macy's	Daily	Stocks	Open Chart ►
100	Megaphone	GameStop	Daily	Stocks	Open Chart ►
101		FTSE 100	Weekly	Stocks	Open Chart ►
Get up to 1:500 leverage with a regulated broker ►					

This PDF is free.
Share it with friends and
likeminded traders.

Copyright © 2024 by Media Vest FZ-LLC. All rights reserved. This publication may be reproduced or distributed in any form or by any means, or stored in a database or retrieval system, without the prior written permission of the publisher.

The author and publisher do not guarantee the performance of any investment strategy or chart pattern mentioned in this book. They will not be liable for any direct, indirect, consequential, or incidental damages resulting from the use or inability to use the information provided.

This publication includes charts created through TradingView. TradingView Inc. is not affiliated with Media Vest FZ-LLC and does not endorse the contents of this publication.