

Credit Card Transaction Report

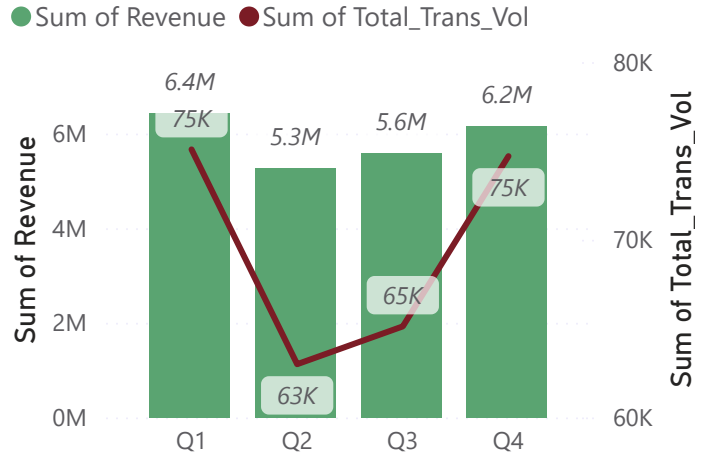
Amount	Revenue	Total Interest	Count
19M	23M	3.3M	27...

Card_Category	Sum of Revenue	Sum of Total_Trans_Amt	Sum of Interest_Earned
Blue	19807515	15878707	2,784,152.79
Silver	2329193	1912200	340,152.51
Gold	934132	767362	144,414.82
Total	23443010	18876230	3,316,250.05

Average of Client_Num by Qtr



Sum of Revenue and Sum of Total_Trans_Vol by Qtr



Week_Start_Date

All

Average of Client_Num by Gender



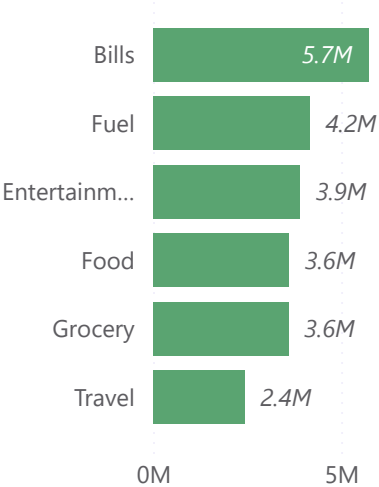
Average of Client_Num by Card_Category



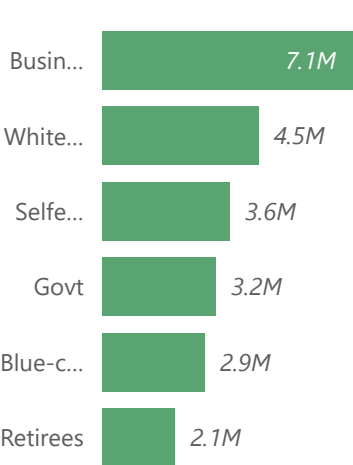
Average of Client_Num by IncomeGroup



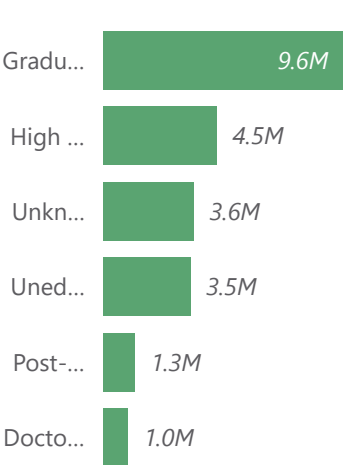
Revenue by Exp Type



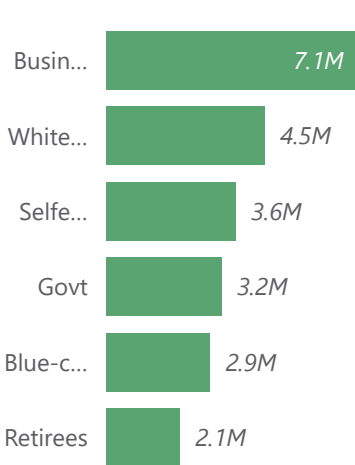
Revenue by Exp Type



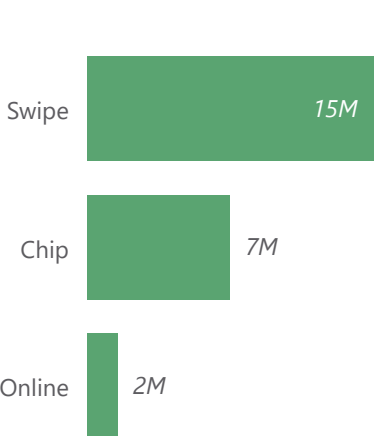
Revenue by Education



Revenue by Customer



Revenue by Card Category



Credit Card Customer Report

575....

23.4...

3.32M

3.19

Customer_Job	Sum of Revenue	Sum of Interest_Earned	Sum of Income
Businessman	7139858	1,036,531.71	186959919
White-collar	4454834	636,078.27	103930055
Selfemployed	3633206	494,023.14	75313288
Govt	2222760	465,408.88	88772080
Retirees	1111111	111,111.11	11111111
Total	23443010	3,316,250.05	575914439

Average of Client_Num by Qtr



Week_Start_Date

All

Average of Client_Num by Gender



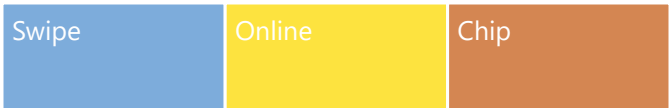
Sum of Revenue by Gender



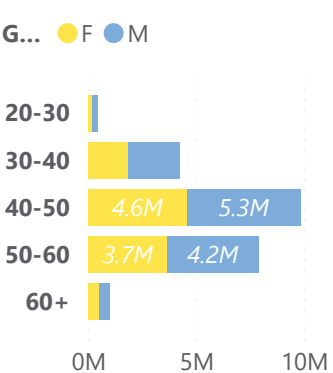
Average of Client_Num by Card_Category



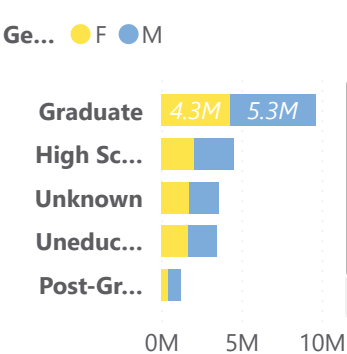
Average of Client_Num by Use Chip



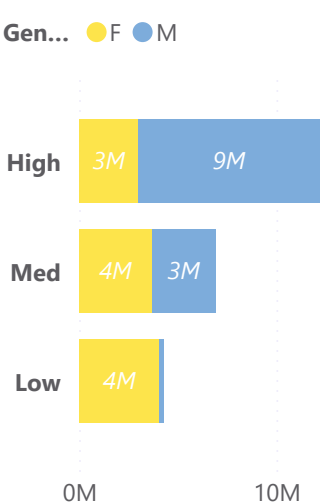
Age group



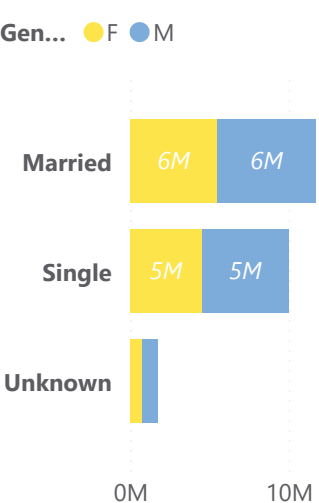
Education Level



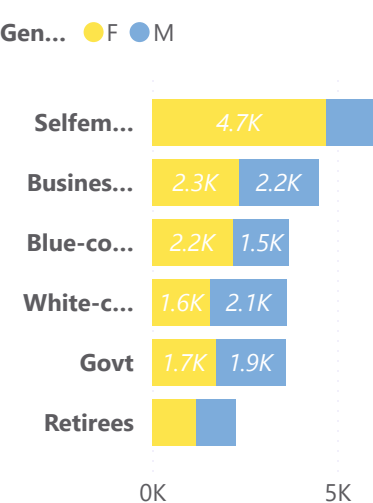
Income group



Marital Status



Customer JOB



Sum of Revenue by Year, Quarter, Month, Day and Gender

