

Years

2019

2020

Quarter

QTR 1

QTR 3

QTR 2

QTR 4

Rank

Store 1

Store 3

Store 2

Store 4

127M

Total Revenue

39.04K

Average Revenue

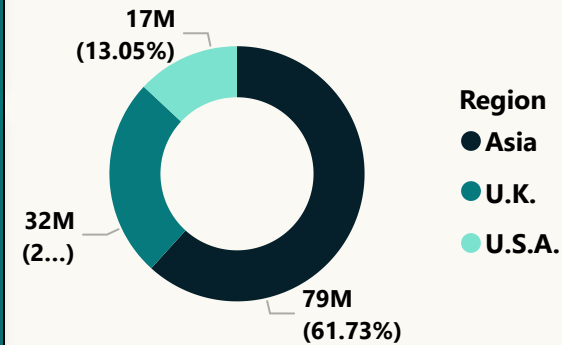
3264

Total Country

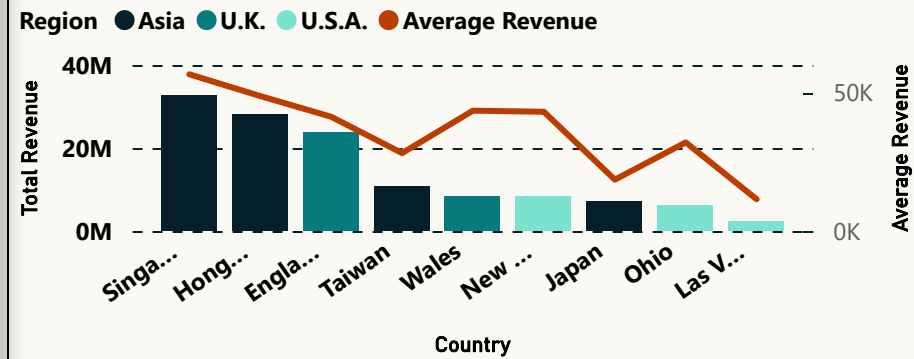
3264

Total Transaction


Total Revenue by Region



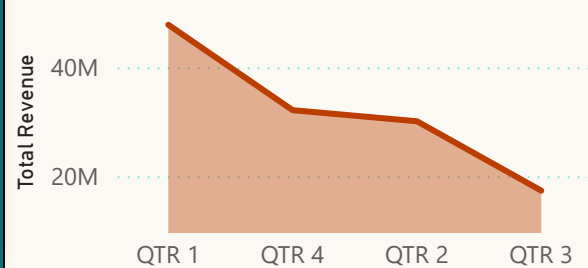
Total Revenue and Average Revenue by Country and Region



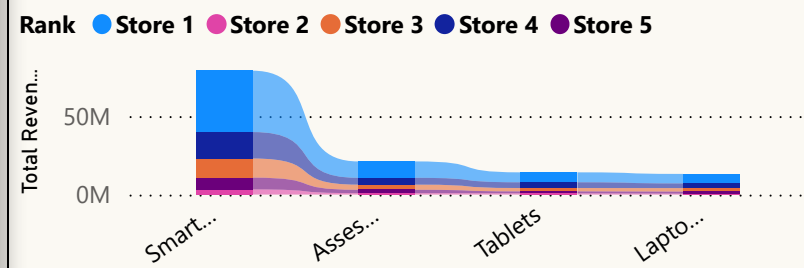
Total Revenue by Store



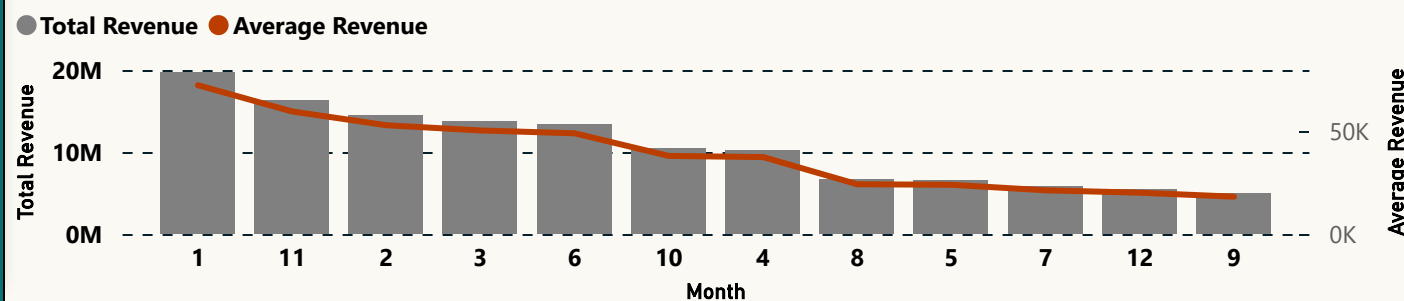
Total Revenue by Quarter



Total Revenue by Products and Store



Total Revenue and Average Revenue by Month



Sales Reps	Total Transaction	Total Revenue	A
Aaron C.	192	2163329	
Andrew T.	192	20920686	
Bryan K.	192	8273187	
Claire P.	192	6930941	
Dennis C.	192	8649489	
Edson L.	192	3453301	
Emma J.	192	2200991	
George C.	192	6147847	
Jansen B.	192	13743773	
Jason W.	192	8313979	
Louis N.	192	19008614	
Michelle L.	192	3384744	
Simon W.	192	3112141	
Toshiro T.	192	3919568	
Total	3264	127414063	