

# Bank Loan Report | Details



Summary

Overview

Details

Select measure

Total Loan Applicati...

Purpose

(All)

Grade

(All)

Verification Status

(All)

Total Loan Applications

38.6K

MTD

4.3K

MoM

6.9%

Total Funded Amount

\$435.8M

MTD

\$54.0M

MoM

13.0%

Total Amount Received

\$473.1M

MTD

\$58.1M

MoM

15.8%

Average Interest Rate

12.0%

MTD

12.4%

MoM

3.5%

Average DTI

13.3%

MTD

13.7%

MoM

2.7%

Id	Purpose	Home Ownership	Grade	Sub Grade	Issue Date	Loan Amount	Int Rate	Installment	Total Payment
54734	Debt consolidatio..	RENT	B	B4	2021-08-09	25,000	0	829	29,330
55742	credit card	RENT	B	B5	2021-05-08	7,000	0	228	8,216
57245	Debt consolidatio..	OWN	C	C2	2021-03-10	1,200	0	41	1,458
57416	Debt consolidatio..	RENT	C	C3	2021-11-09	10,800	0	367	13,208
58915	Debt consolidatio..	RENT	B	B3	2021-04-08	7,500	0	162	5,844
59006	credit card	MORTGAGE	C	C5	2021-09-09	3,000	0	103	3,705
61390	credit card	MORTGAGE	A	A5	2021-02-10	4,000	0	125	4,452
61419	Debt consolidatio..	RENT	D	D2	2021-02-10	5,600	0	194	6,475
62102	Debt consolidatio..	RENT	B	B1	2021-04-10	3,200	0	103	3,414
65426	car	MORTGAGE	B	B1	2021-08-09	4,000	0	131	2,755
65640	home improveme..	MORTGAGE	C	C2	2021-05-08	5,000	0	87	3,154
66431	Debt consolidatio..	RENT	B	B5	2021-02-09	2,525	0	84	3,028
66749	Debt consolidatio..	MORTGAGE	C	C4	2021-12-08	10,625	0	360	12,975
66943	Debt consolidatio..	RENT	B	B4	2021-08-10	2,800	0	62	3,144
66964	Debt consolidatio..	MORTGAGE	D	D3	2021-06-08	7,500	0	254	9,129
67503	Debt consolidatio..	MORTGAGE	A	A4	2021-10-09	10,000	0	316	11,280
68163	small business	MORTGAGE	A	A3	2021-02-10	3,000	0	93	3,342
68381	Debt consolidatio..	RENT	A	A5	2021-03-08	6,625	0	210	7,542
68817	major purchase	MORTGAGE	C	C1	2021-03-08	10,000	0	328	11,709
68926	moving	RENT	D	D2	2021-08-08	2,300	0	78	2,797
69001	credit card	MORTGAGE	A	A5	2021-09-09	15,000	0	477	17,136
69124	Debt consolidatio..	MORTGAGE	B	B4	2021-03-08	18,000	0	584	21,028
69168	major purchase	RENT	E	E4	2021-04-08	5,000	0	174	6,251
69251	credit card	MORTGAGE	A	A3	2021-05-08	6,000	0	188	6,784

# Bank Loan Report | Overview



Summary

Overview

Details

Select measure

Total Loan Applicati...

Purpose

(All)

Grade

(All)

Verification Status

(All)

Total Loan Applications

38.6K

MTD  
4.3K

MoM  
6.9%

Total Funded Amount

\$435.8M

MTD  
\$54.0M

MoM  
13.0%

Total Amount Received

\$473.1M

MTD  
\$58.1M

MoM  
15.8%

Average Interest Rate

12.0%

MTD  
12.4%

MoM  
3.5%

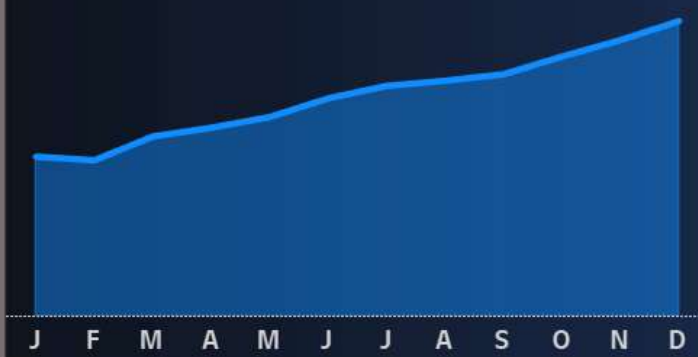
Average DTI

13.3%

MTD  
13.7%

MoM  
2.7%

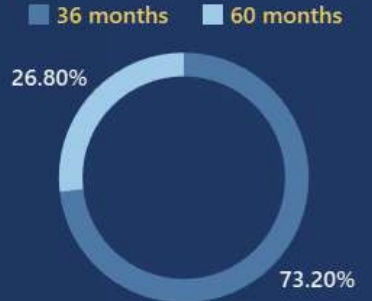
Total Loan Applications by Month




Total Loan Applications by State



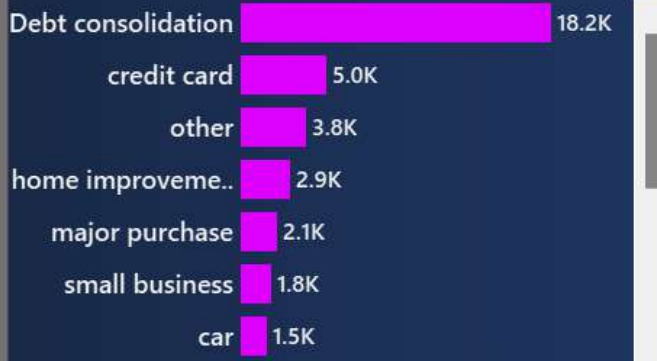
Total Loan Applications by Term



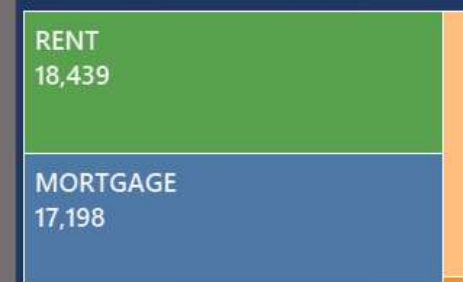
Total Loan Applications by Employee Length



Total Loan Applications by Loan Purpose



Total Loan Applications by Home Ownership





# Bank Loan Report | Summary



Summary

Overview

Details

Purpose

(All)

Grade

(All)

Verification Status

(All)

Total Loan Applications

38.6K

MTD  
4.3K

MoM  
6.9%

Total Funded Amount

\$435.8M

MTD  
\$54.0M

MoM  
13.0%

Total Amount Received

\$473.1M

MTD  
\$58.1M

MoM  
15.8%

Average Interest Rate

12.0%

MTD  
12.4%

MoM  
3.5%

Average DTI

13.3%

MTD  
13.7%

MoM  
2.7%

Good Loan Issued



Good Loan Applications

33.2K

Good Loan Funded Amount

\$370.2M

Good Loan Amount Received

\$435.8M

Bad Loan Issued



Bad Loan Applications

5.3K

Bad Loan Funded Amount

\$65.5M

Bad Loan Amount Received

\$37.3M

Loan Status

Loan Status	Total Loan Applications	Total Amount Received	Total Funded Amount	MTD Total Amount Receiv..	MTD Total Funded Amount	Average DTI	Average Interest Rate
Charged Off	5.3K	\$37.3M	\$65.5M	\$5.3M	\$8.7M	14.00%	13.88%
Current	1.1K	\$24.2M	\$18.9M	\$4.9M	\$3.9M	14.72%	15.10%
Fully Paid	32.1K	\$411.6M	\$351.4M	\$47.8M	\$41.3M	13.17%	11.64%
Grand Total	38.6K	\$473.1M	\$435.8M	\$58.1M	\$54.0M	13.33%	12.05%