



# BANKING DASHBOARD

LOAN DEPOSIT

DEPOSIT ANALYSIS

SUMMERY

JOINING YEAR

01-01-1999

01-01-2007

01-01-2012

GENDER

Female

male

TOTAL CLIENTS

3.0K

TOTAL LOAN

4.38bn

TOTAL DEPOSIT

3.77bn

CHECK ACC.

963.28M

SAVINGS ACC.

698.73M

BUSINESS LEN.

2.60bn

# LOAN ANALYSIS

01-01-1999

01-01-2007

01-01-2012

01-01-2013

## BANKING RELATION

1

2

3

4

## GENDER

Female

male

## ADVISOR

1

2

3

4

### TOTAL LOAN

4.38bn

### BANK LOAN

1.77bn

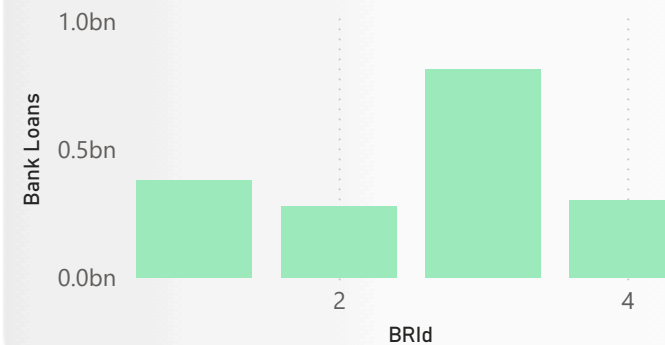
### BUSINESS LEN.

2.60bn

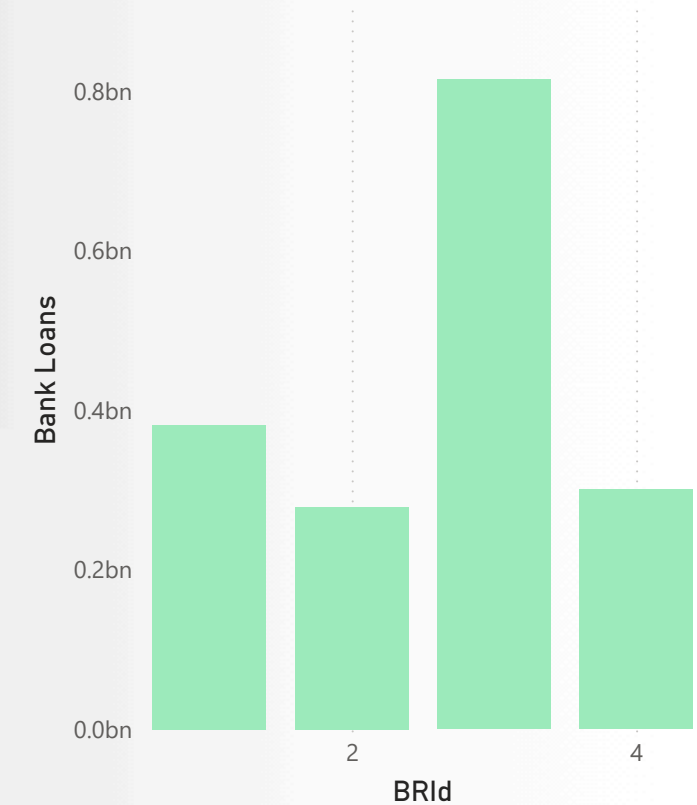
### CC BALANCE

9.53M

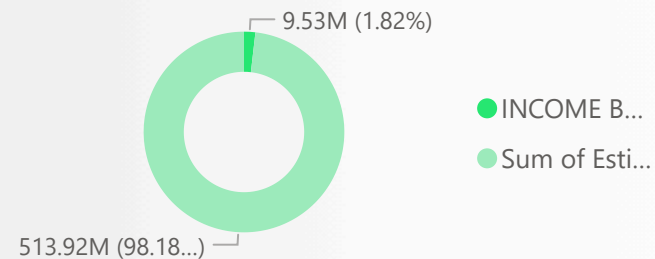
### BANK LOAN BY BR



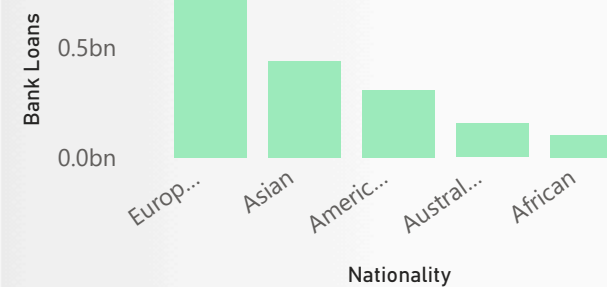
### BANK LOAN BY OCCU.



### BANK LOAN BY INCOME BAND



### BANK LOAN BY NATIO.



# DEPOSIT ANALYSIS

01-01-1999

01-01-2007

01-01-2012

01-01-2013

## BANKING RELATION

1

2

3

4

## GENDER

Female

male

## ADVISOR

1

2

3

4

### TOTAL DEPOSIT

3.77bn

### BANK DEPOSIT

2.01bn

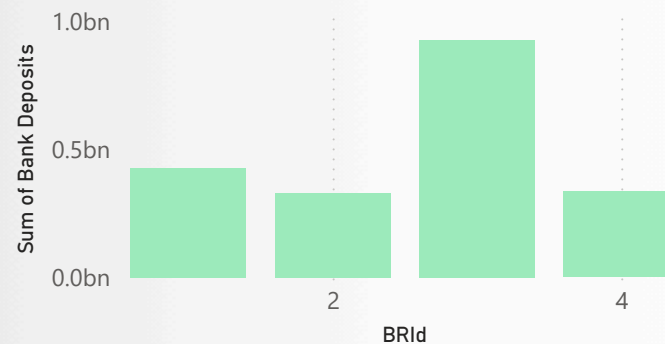
### SAVING ACC. AMT.

698.73M

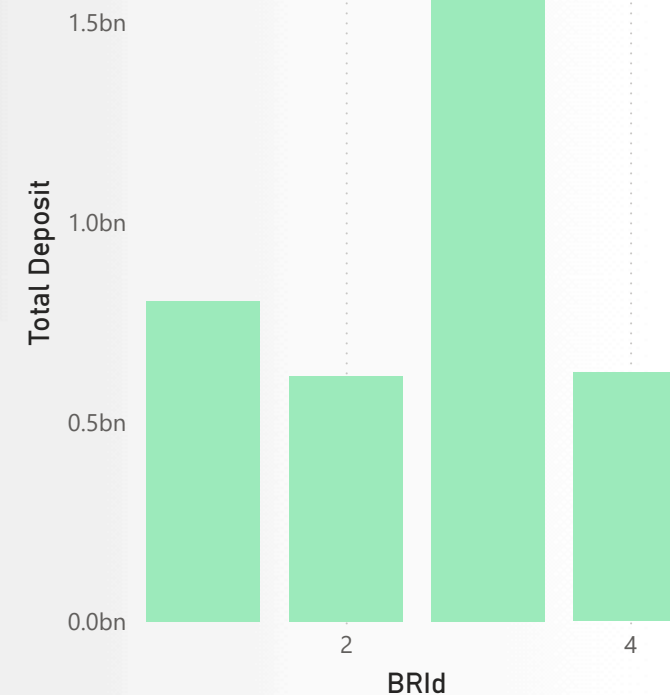
### CHECKING ACC.

963.28M

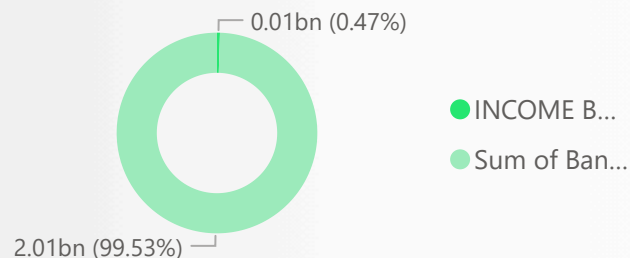
### BANK DEPOSIT BY BR



### BANK DEPOSIT BY OCCU.



### BANK DEPOSIT BY INCOME BAND



### BANK DEPOSIT BY NATIO.

