
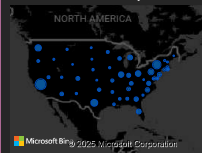


## Super Store Sales Dashboard

### Sales by Category



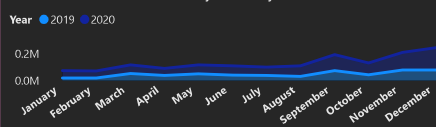
### Sales & Profit by State



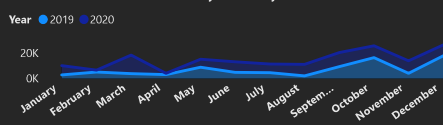
### Sales by Sub-Category



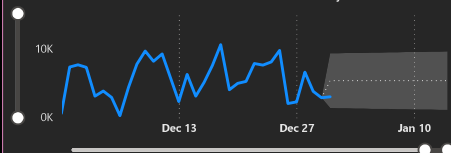
### Monthly Sales by YoY



### Monthly Profit by YoY



### Sales Forecast for Next 15 Days



### Sales

1.6M

### Profit

175K

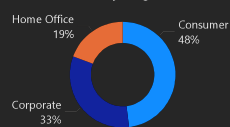
### Quantity

22K

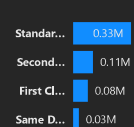
### Average Ship Duration

4

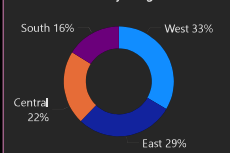
### Sales by Segment



### Sales by Ship Mode



### Sales by Region



### Sales by Payment Mode

