

# SALES DATA ANALYSIS

Category

- ☐ Furniture
- ☐ Office Suppl...
- ☐ Technology

Ship Mode

- ☐ First Class
- ☐ Same Day
- ☐ Second Class
- ☐ Standard Class

Region

- ☐ Africa
- ☐ Canada
- ☐ Caribbean
- ☐ Central
- ☐ Central Asia
- ☐ East
- ☐ EMEA
- ☐ North
- ☐ North Asia
- ☐ Oceania
- ☐ South
- ☐ Southeast Asia
- ☐ West



Total Sales

\$12.64M

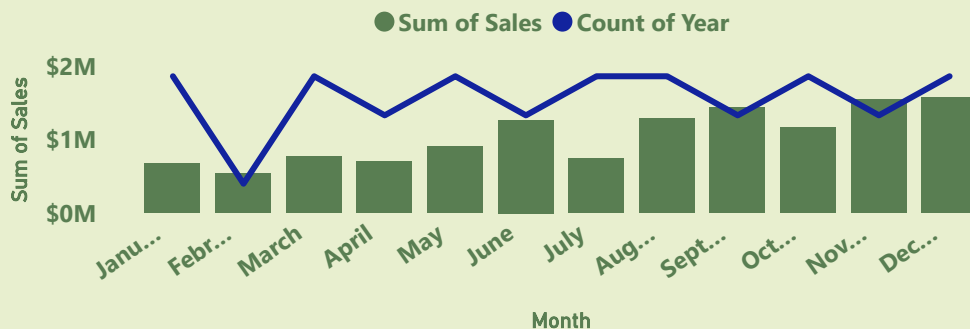
Total Profit

\$1.47M

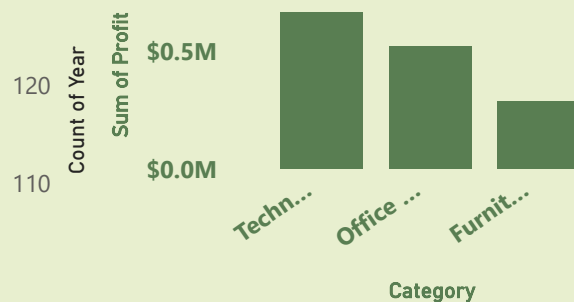
Total Discount

\$7.33K

Sales by Month

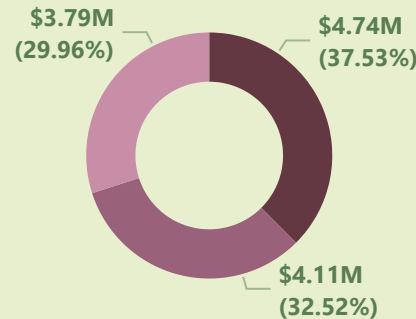


Profit by Category



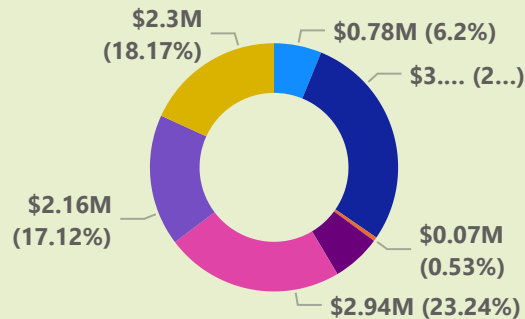
Sales by Category

Cate... Technology Furniture



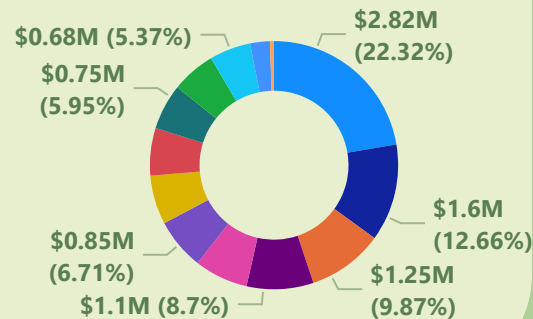
Sales by Market

Market Africa APAC Canada

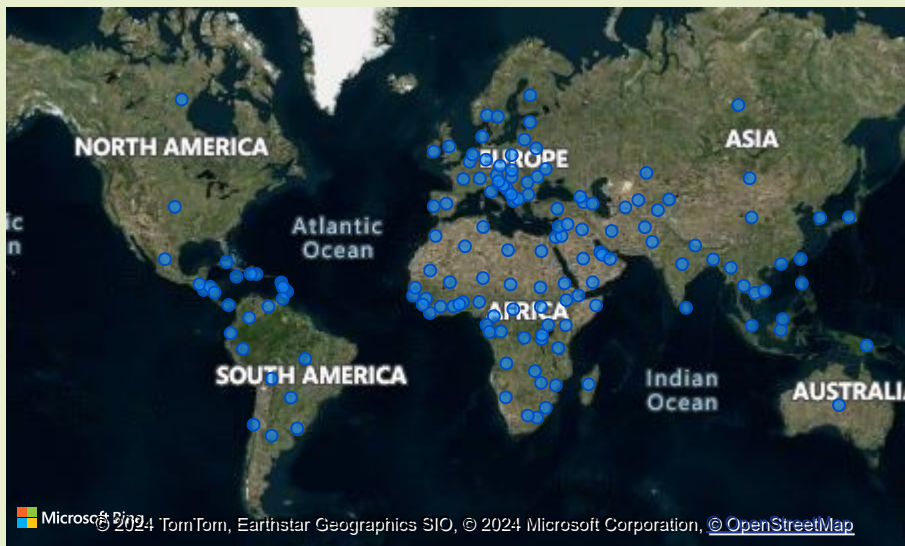


Sales by Region

Region Central South North



Country



Best Selling Product

