

Apple Inc. Ratio Analysis 2022

Revenue

394bn

Change from Last Year

7.79%

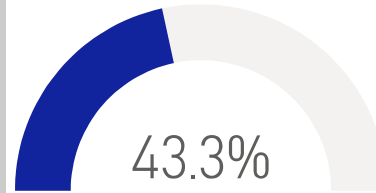
Gross Profit

171bn

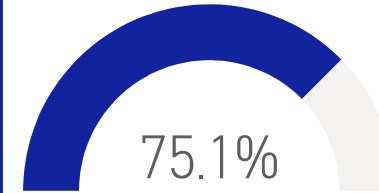
Change from Last Year

11.74%

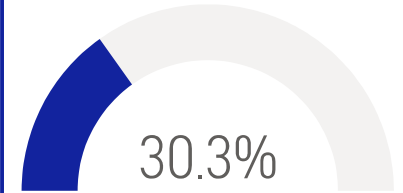
Gross Profit Margin %



Operating Expenses %



Operating Profit Margin %



Operating Profit (EBIT)

119bn

Change from Last Year

9.63%

Net Profit After Tax

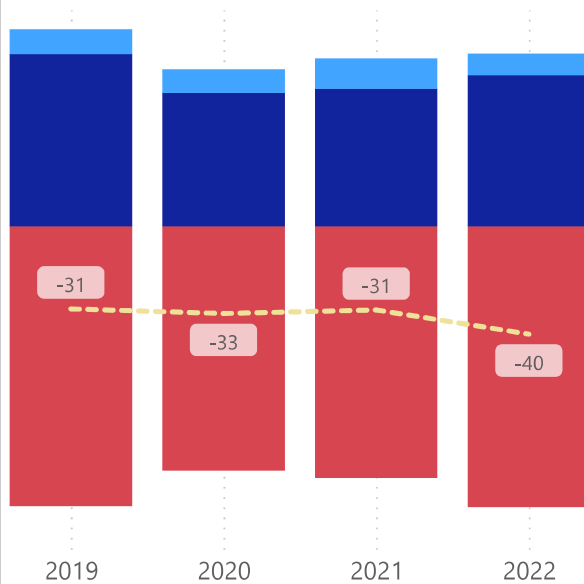
100bn

Change from Last Year

5.41%

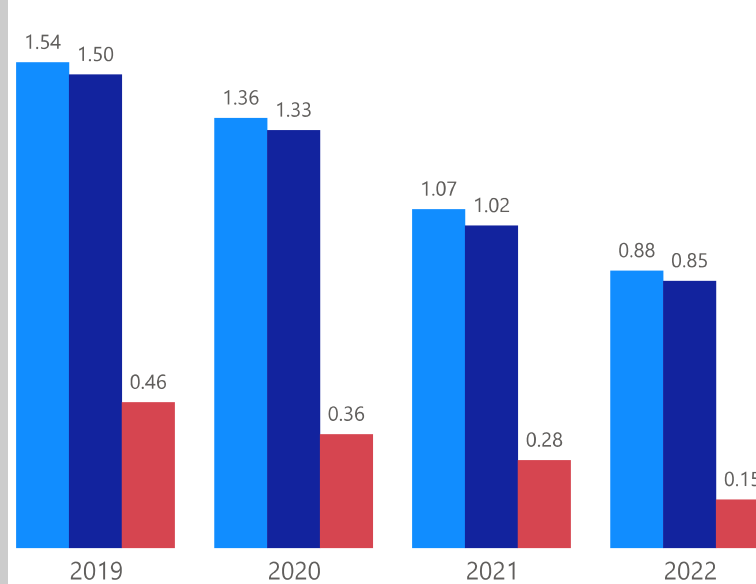
Cash Conversion Cycle

● DPO ● DSO ● DIO - - - CCC

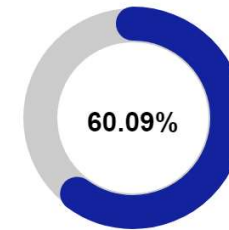


Liquidity Ratios

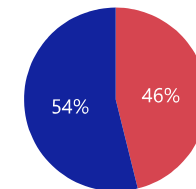
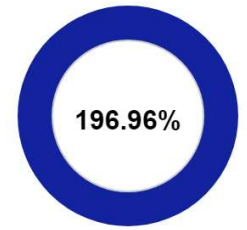
● Current Ratio ● Quick Ratio ● Cash Ratio



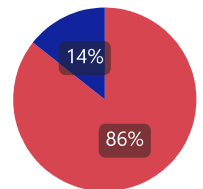
ROCE



ROE



● Debt ● Total Assets



● Debt ● Equity