

Time

1/1/2016

6/30/2017

Date Period

Monthly

Category Name

All

Subcategory Name

All

Product Name

All

Continent

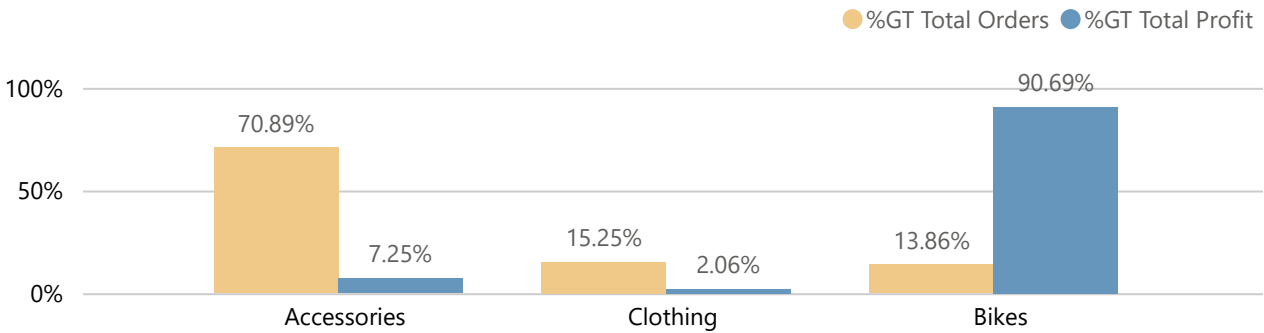
All

Country

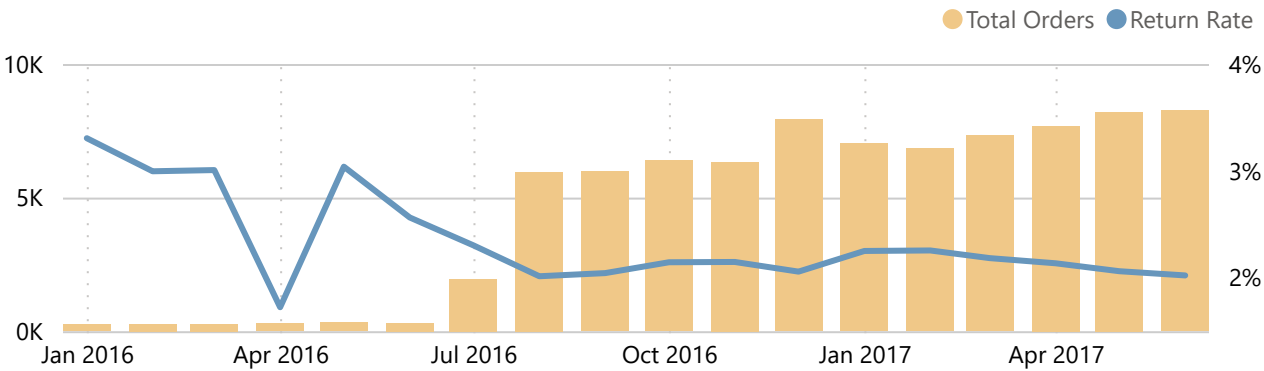
All

81,544	2.14%	\$18,509,653	\$10,653,540	17,238	\$7,856,113
Total Orders	Return Rate	Total Revenue	Total Cost	Total Customer	Total Profit

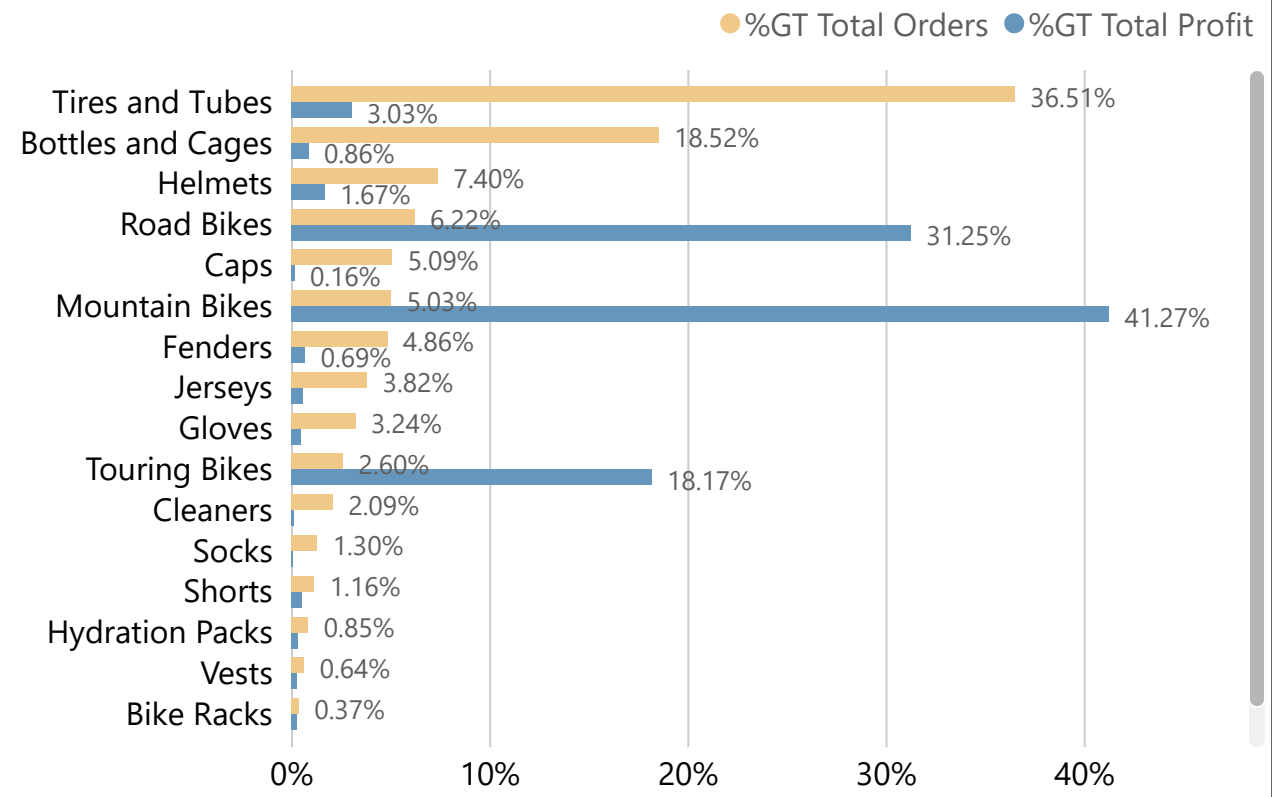
Category: Profit & Order



Order Quantity & Return Rate



Subcategory: Profit & Order



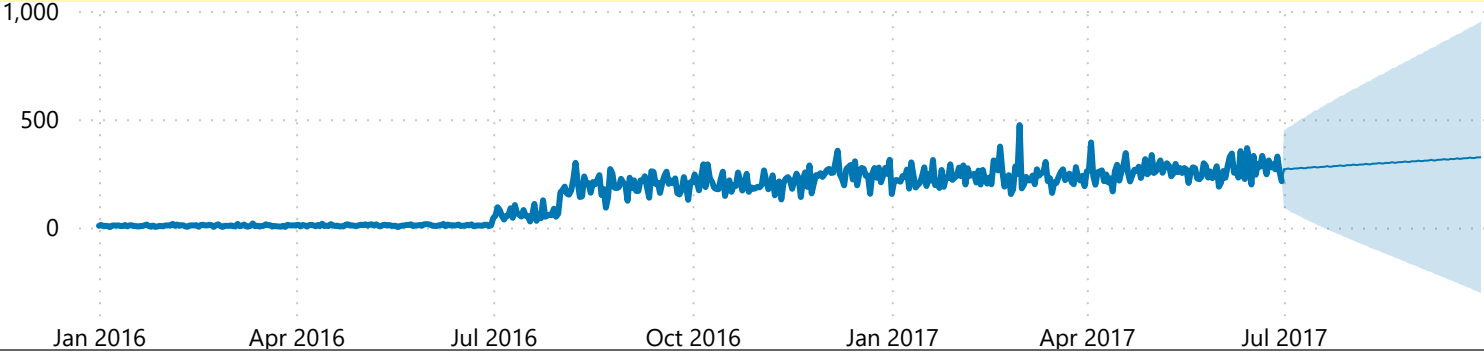
⚠ There are pending changes in your queries that haven't been applied.

Apply changes

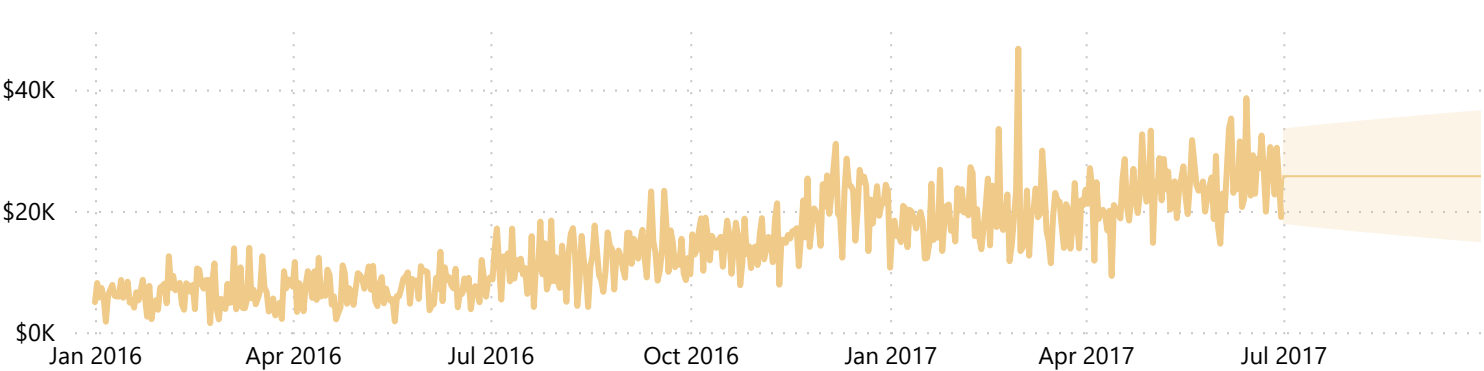
Discard changes

✕

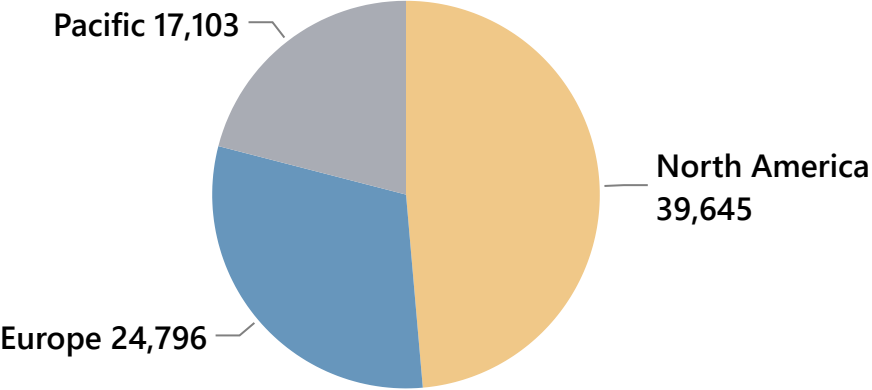
Product Name	Total Orders	Return Rate	Total Profit
▲			
All-Purpose Bike Stand	234	3.42%	\$23,291
AWC Logo Cap	4,151	1.11%	\$12,200
Bike Wash - Dissolver	1,706	1.47%	\$8,490
Classic Vest, L	182	2.20%	\$7,235
Classic Vest, M	182	3.85%	\$7,235
Classic Vest, S	157	5.10%	\$6,241
Fender Set - Mountain	3,960	1.36%	\$54,488
Half-Finger Gloves, L	840	2.14%	\$11,621
Half-Finger Gloves, M	918	1.74%	\$12,700
Half-Finger Gloves, S	886	1.69%	\$12,257
Hitch Rack - 4-Bike	302	2.65%	\$22,686
HL Mountain Tire	1,305	3.75%	\$28,593
HL Road Tire	795	3.52%	\$16,224
Hydration Pack - 70 oz.	695	3.60%	\$23,924
LL Mountain Tire	1,560	2.50%	\$24,404
LL Road Tire	1,904	2.26%	\$25,614
Long-Sleeve Logo Jersey, L	424	3.54%	\$6,929



Trends: Profit



Order quantity by continent



Summary by country

