

# A-1 Uniforms

**Supervisor:** NGUYỄN HẠ VY

**Semester:** 01

**Batch No:** T1.2302.M0

**Group No:** 06

Order:	Full name	Enrolment No.
1.	TRUONG HOAN KHAI	Student1448345
2.	PHU DUNG KHANH	Student1455754
3.	NGUYEN ANH TUAN	Student1455776
4.	NGUYEN XUAN THUAN ANH	Student1449577

**Month: 5 Year: 2023**

This is to certify that

**Mr. TRƯƠNG HOÀN KHẢI**  
**Mr. PHÙ DŨNG KHÁNH**  
**Mr. NGUYỄN ANH TUẤN**  
**Ms. NGUYỄN XUÂN THUẦN ANH**

Have partially Designed & Developed

**A-1 Uniform**

Submitted by: **Ms. NGUYEN HA VY**

Date Of Issue:

-----

-----

Authorized Signature:

-----

# Table of Contents

Table of Contents .....	3
Acknowledgement.....	5
Problem Statement .....	6
Requirements .....	7
Business Requirements .....	7
Functional Requirements .....	7
High Level Design.....	8
Site Map.....	8
Data Flow Diagram .....	8
Non-Functional Specification .....	9
Functional Specifications .....	10
1. Common Use Cases .....	11
Common Use Cases .....	11
Common Use Cases Description:.....	11
UC#1: Common-View Navigation Header .....	11
UC#2: Common-View Navigation Footer .....	12
UC#3: Common-View Product Card .....	13
UC#4: Common-View Web Banner .....	14
2. View A-1 Uniforms Self-Introduction .....	16
3. Sign in .....	18
Process Flows.....	18
Use Cases .....	19
Use Case Description: .....	19
UC#6: Sign In.....	19
UC#7: Sign Up/ Create Account.....	20
UC#8: Forgot Password/ Reset your password .....	21
4. View Homepage.....	23
Use Cases .....	23
Use Cases Description .....	23
UC#9: View Homepage.....	23
UC#10: View My Cart.....	26

5. Place Order .....	29
Process Flows.....	29
Use Cases .....	29
Use Cases Description .....	29
UC#11: Search Product Catalog.....	29
UC#12: View a Product's Details .....	32
UC#13: Check out .....	34
6. Send Feedback/ Request .....	38
Use Cases .....	38
Use Cases Description .....	38
UC#14: View Contact Information.....	38
UC#15: Leave a Message .....	38
THE END.....	40

# Acknowledgement

First of all, I would like to thank Aptech India for granting us the opportunity to work on this interesting eProject. We've had a great experience.

Secondly, We would like to express my special thanks to our mentor, Ms. Nguyen Ha Vy for the time and effort that she has provided throughout the project. Her helpful advice and suggestions were beneficial to us during the completion of the project.

Last but not least, we hope to have more opportunities to widen our knowledge in the web-developing world and continue life-long learning while improving ourselves in the future.

# Problem Statement

A-1 uniforms was founded in 2016 and since then they have been one of the leading Uniform Manufacturers in the country. they supply many schools in country and they give them the best uniforms. They supply affordable school uniforms for girls and boys. When clients come, they cater to client's vision. As a team of professionals they understand what clients want and deliver the best results.

At A-1 uniform designs are innovative and there are always fresh and new ideas for each and every client. The textiles are of excellent quality and they make each uniform according to the size requirements given. The fit is ingenious and they provide with the best. A-1 uniform is a part of a continuous strategic process of creative inputs from experts in the field. They consider each client differently and ensure the satisfaction with the end results. Each client is given the uttermost importance.

The entire team works together to achieve the same goal.

# Requirements

## Business Requirements

Looking at the demands and increasing power of web, the management of A-1 Uniform are looking for hosting a website of their products which maké easier for customers to reach to them.

Our mission is developing the site “A1uniforms.com”

## Functional Requirements

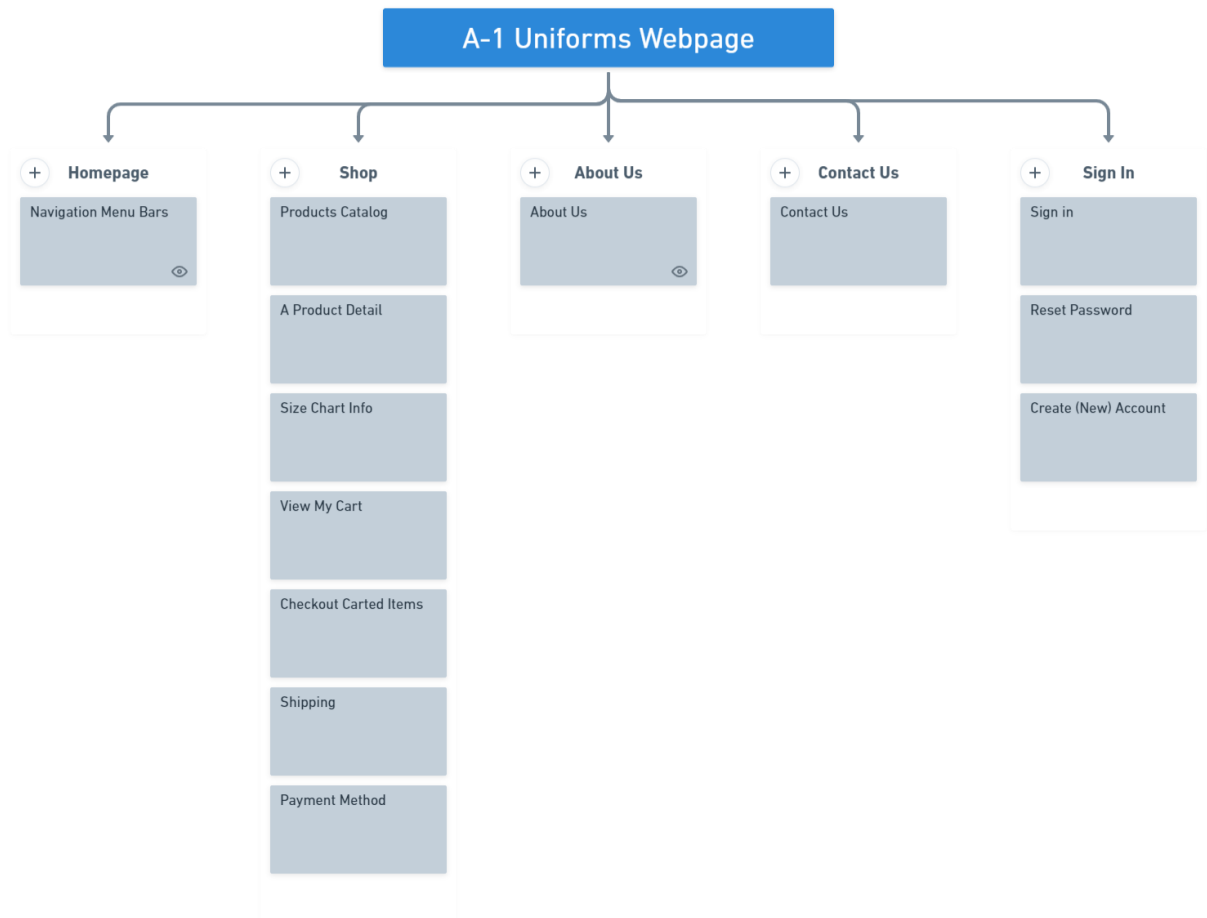
The Web site is to be created based on the following requirements.

1. The home page must describe the keywords or highlight of the shop along with all navigation link defined.
2. Products should be categorized by Shirts, Skirts, Frocks, P.T. T-shirts, P.T. shorts, P.T. track pants, Belts, Ties, Socks and Logos.
3. The “Contact Us” page should have the Address of the Company and the mail address which when clicked will invoke the local mail client from where they can send an email. Address of the Company should be displayed using GeoLocation API (e.g. GoogleMaps).
4. Contact Us page should also include the address and contact details of various outlets of A-1 uniforms in the city.
5. About us page
6. Feedback
7. Navigation must be smooth.
8. Color combination must be uniform throughout the project.

# High Level Design

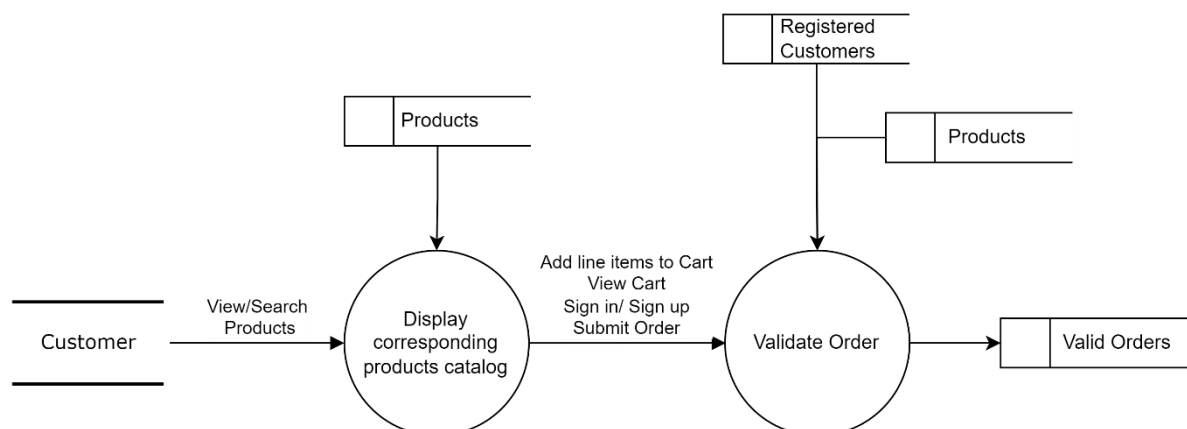
## Site Map

The figure below shows the Sitemap identified for A1uniform.com



## Data Flow Diagram

The figure below shows the Data Flow Diagram identified for A1uniform.com





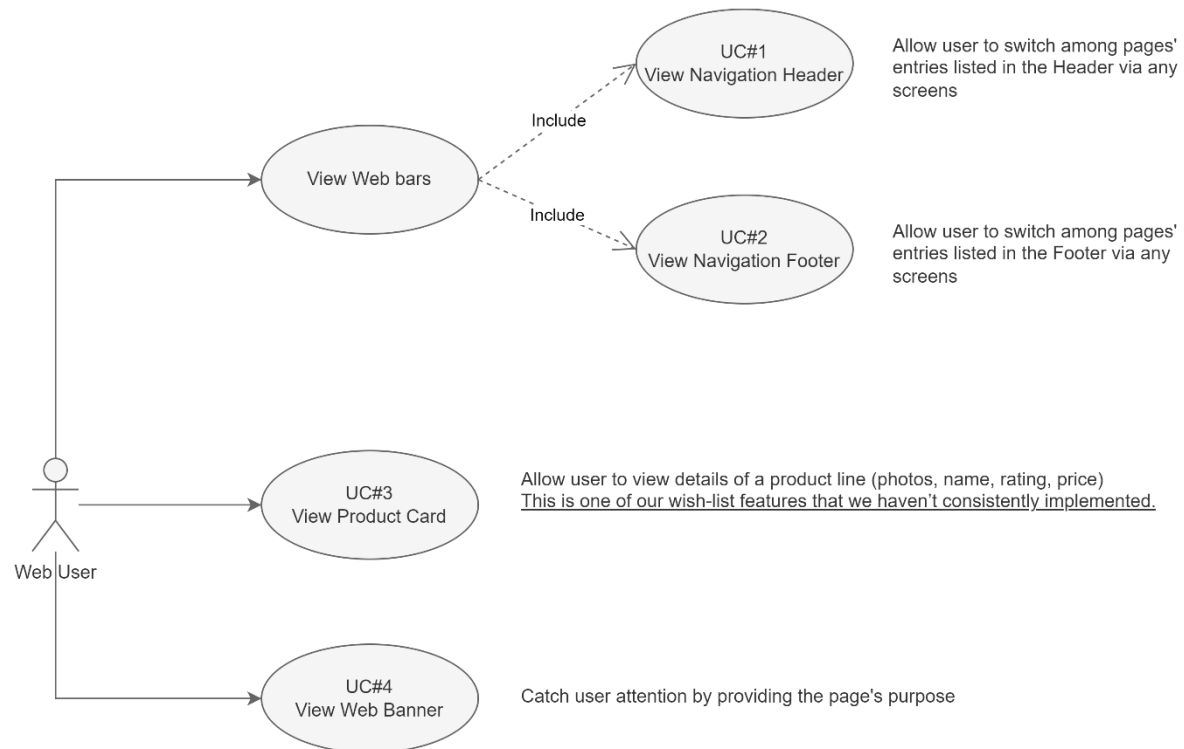
# Non-Functional Specification

The only only non-functionn requirement that we have implemented is Making **all webpages responsively-displayed**.

# Functional Specifications

# 1. Common Use Cases


## Common Use Cases





## Common Use Cases Description:

### UC#1: Common-View Navigation Header

Path	User accesses to the webpage User view Menu entries in the Header User interacts with entries via any URL
Pre-conditions	None
Trigger	On Click
Post-condition	System always displays the navigation header with all entries enabled. On click each entry of the menu, system navigates user to the corresponding page.



Field Name	Control Format	Validation Rule	Data Type	Default Value	Trigger Event
The header bar	<section>	Background-color: #E3E6F3	-	-	-
A-1 Logo	 Image	Open the Homepage	PNG	Enabled	On Click
Shop	Cell (Label)	Open the Product Catalog page	Text	Enabled	On Click
About	Cell (Label)	Open the About Us page	Text	Enabled	On Click
Contact	Cell (Label)	Open the Contact Us page	Text	Enabled	On Click
Cart icon	 Icon	Open the View My Cart page	-	Enabled	On Click

## UC#2: Common-View Navigation Footer

Path	User accesses to the webpage User view entries in the Footer User interacts with enabled entries via any URL
Pre-conditions	None
Trigger	On Click
Post-condition	System displays the navigation footer across the system pages with some entries, that are feasible in this eProject, are enabled.

**Sign Up For Newsletters**  
Get E-mail updates about our latest shop and **special offers**.



**Contact**

Address: 562 CMT8 Road, Street 32, HCM City  
Phone: (+84) 09 9999 999 / (+84) 09 2345 6789  
Hours: 10:00 - 18:00, Mon - Sat

Follow Us

[f](#) [t](#) [@](#)

**About**

[About Us](#)  
[Contact Us](#)

**My Account**

[Sign In](#)  
[View Cart](#)  
[Help](#)

**Install App**

From App Store or Google Play




Secured Payment Gateways






©A-1 Uniform 2023. All Rights Reserved

Interactive Fields Name	Control Format	Validation Rule	Data Type	Default Value	Trigger Event
Your email address	Input Field	Allow free text input No validation check	-	Placeholder: Your email address	On each character typing
Sign Up	Button	No validation check	Text	-	-
About Us	Hyperlink Text	System opens the About Us page	Text	-	On Click
Contact Us	Hyperlink Text	System opens the Contact Us page	Text	-	On Click
Sign In	Hyperlink Text	System opens the Sign In page	Text	-	On Click
View Cart	Hyperlink Text	System opens the View My Cart page	Text	-	On Click

Help	Hyperlink Text	System opens the Contact Us page>> Leave a message section	Text	-	On Click
------	-------------------	---	------	---	----------

### UC#3: Common-View Product Card

Path	1. User view product card in Homepage 2. User views in Product Catalog
Pre-conditions	None
Trigger	-
Post-condition	Product cards are displayed row by row in applicable areas

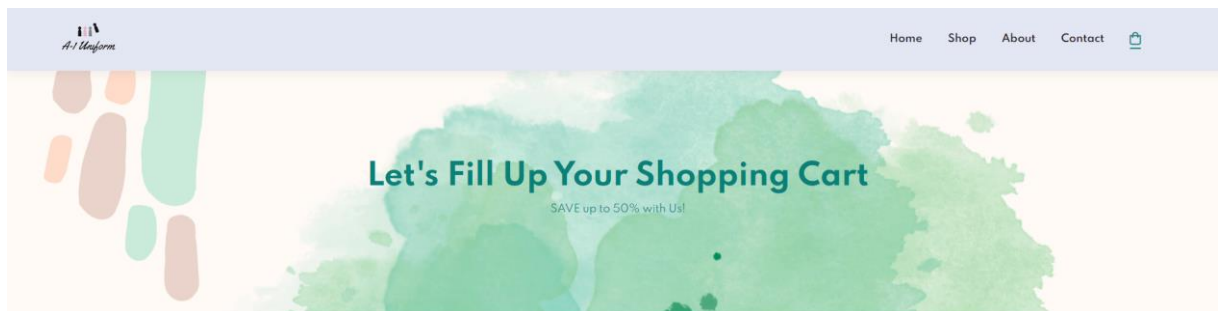
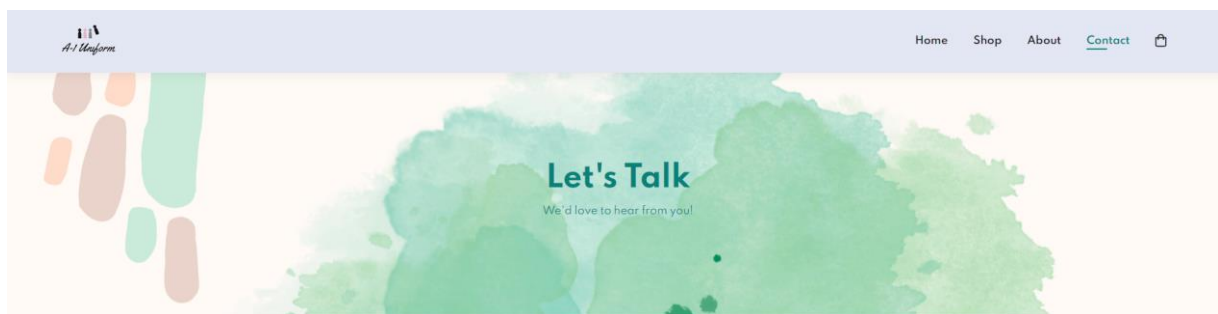
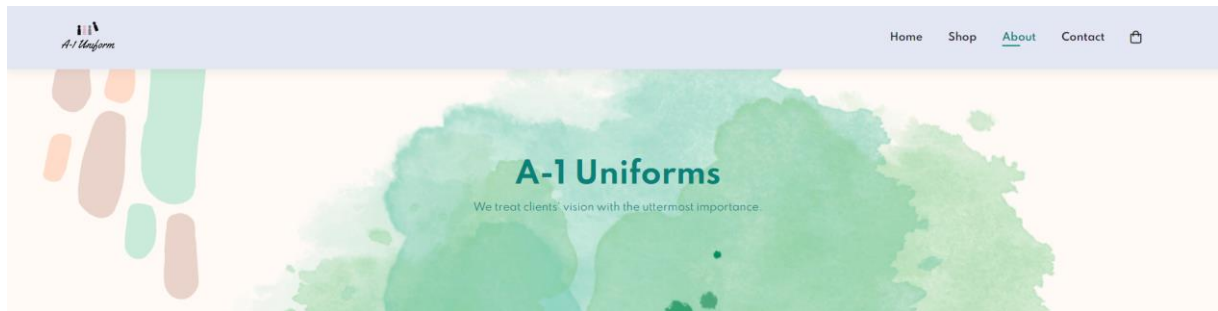


Field Name	Control Format	Validation Rule	Data Type	Default Value	Trigger Event
<category>	Cell (Label)	Display category of each product	Text	-	-
<name>	Cell (Label)	Display name of each product	Text	-	-
<rating>	Star Icon	Display the rating of each product Only be displayed for product with highest rating in Homepage	Icon	5 stars	-
<price>	Cell (Label)	Display the price of each product	CHAR	-	-
Cart icon	Icon	On hover, color is constructed.	Icon	-	On Click

		On Click, system open the corresponding product page			
--	--	--	--	--	--

#### UC#4: Common-View Web Banner

Path	1. User accesses to the page (About Us, Contact Us, View My Cart) 2. User views corresponding displayed content.
Pre-conditions	None
Trigger	On Click
Post-condition	System displays corresponding displayed content of each page.

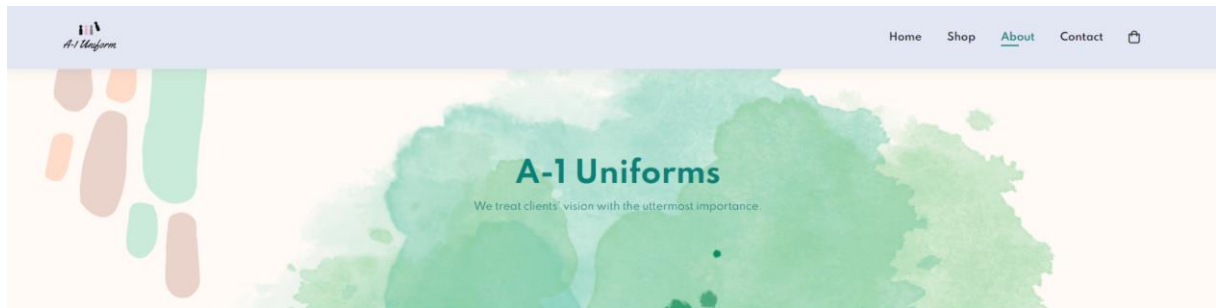


Field Name	Control Format	Validation Rule	Data Type	Default Value	Trigger Event
Banner	Image	Background Image, refer to img\about\banner.png	PNG	-	-
Text	Heading	In About Us page, display "A-1 Uniforms" text. In Contact Us page, display "Let's Talk" text. In View My Cart page, display "Let's Fill Up Your Shopping Cart" text	Text	-	-
Sub-Text	Paragraph	In About Us page, display "We treat clients' vision with the uttermost importance." In Contact Us page, display We'd love to hear from you!" text.	Text	-	-

		In View My Cart page, display “SAVE up to 50% with Us” text.			
--	--	--	--	--	--

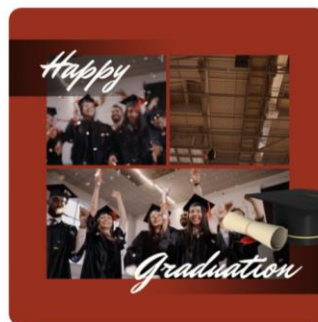
## 2. View A-1 Uniforms Self-Introduction

Path	1. User access the About Us page from Navigation Header 2. User access the About Us page from Navigation Footer
Pre-conditions	None
Trigger	On Click
Post-condition	The About Us page is displayed for user viewing.



A-1 Uniforms is the leading source for quality uniforms and innovative design services. Since 2016, we have been providing schools nationwide with our wide variety of style, color choices, excellent textiles. You can count on A1 Uniform to provide you with quality merchandise, impeccable service and great prices. Our experienced and knowledgeable professionals has been servicing the uniform needs of the nation.

### We Create The Moments for Our Clients



**Sign Up For Newsletters**  
Get E-mail updates about our latest shop and **special offers.**

**Sign Up**



#### Contact

**Address:** 562 CMT8 Road, Street 32, HCM City  
**Phone:** (+84) 09 9999 999 / (+84) 09 2345 6789  
**Hours:** 10:00 - 18:00, Mon - Sat

#### Follow Us



#### About

[About Us](#)  
[Contact Us](#)

#### My Account

[Sign In](#)  
[View Cart](#)  
[Help](#)

#### Install App

From App Store or Google Play



Secured Payment Gateways



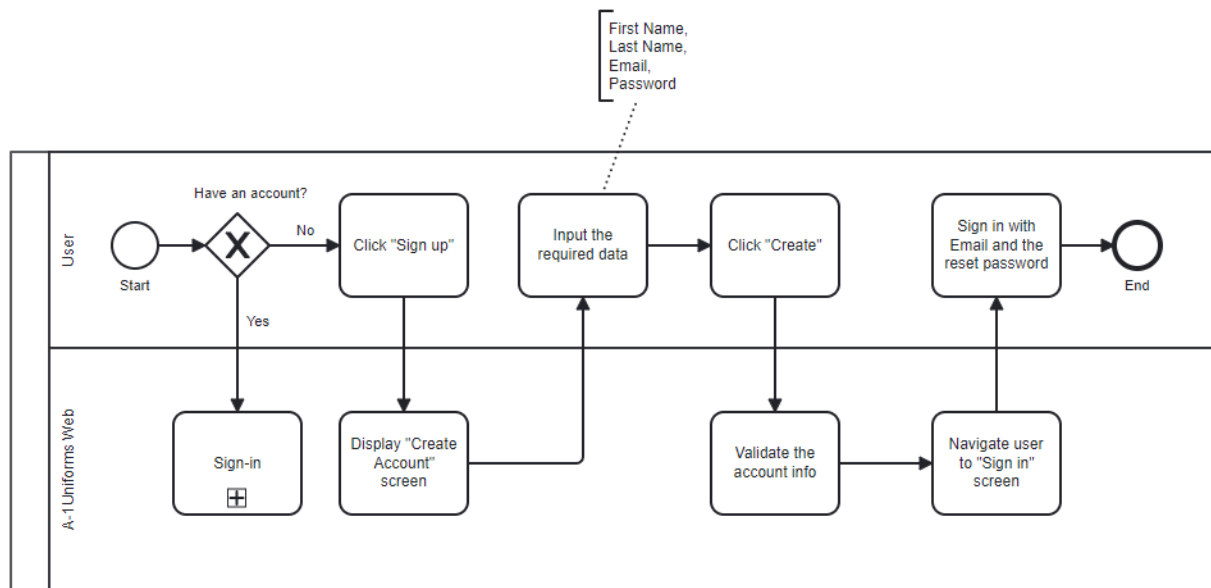


Field Name	Control Format	Validation Rule	Data Type	Default Value	Trigger Event
<image>	Image	Image inserted, refer to img\about\AboutUs.png	PNG	Displayed	-
<introduction text>	<p>	Display the paragraph text: “A-1 Uniforms is the leading source for quality uniforms and innovative design services. Since 2016, we have been providing schools nationwide with our wide variety of style, color choices, excellent textiles. You can count on A1 Uniform to provide you with quality merchandise, impeccable service and great prices. Our experienced and knowledgeable professionals has been servicing the uniform needs of the nation.”	Text	Displayed	-
<customer experience demo>	<heading>	Display “We Create The Moments for Our Clients” text.	Text	Displayed	-
<video>	<video>	Video is auto-played, muted, and automatically repeated.	mp4	Autoplay	-

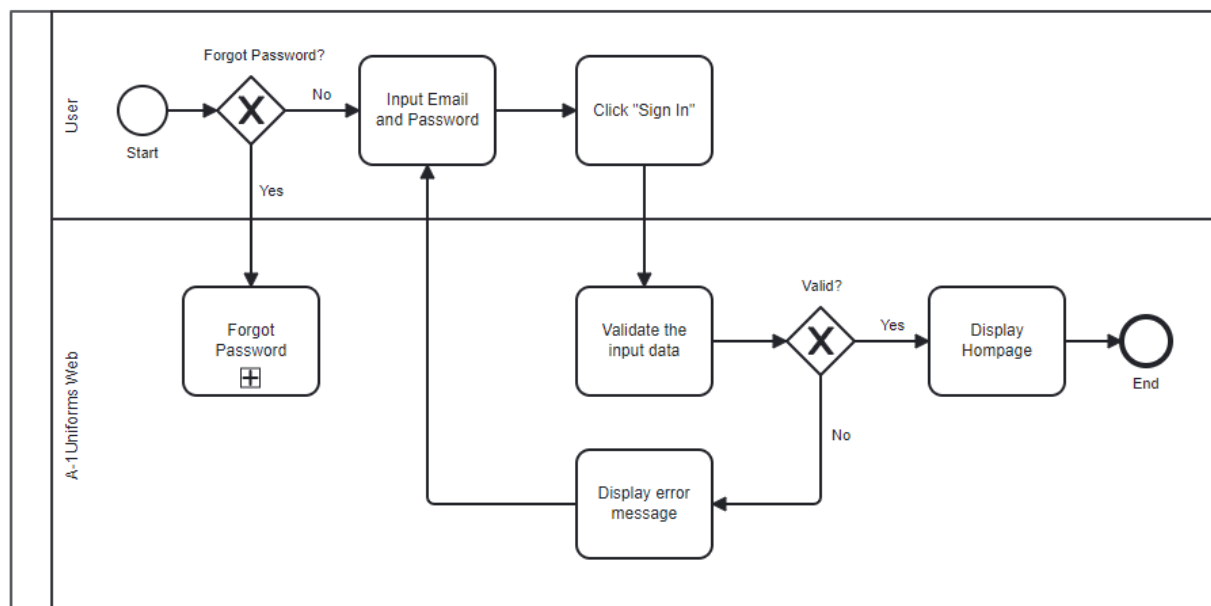
### 3. Sign in

#### Process Flows

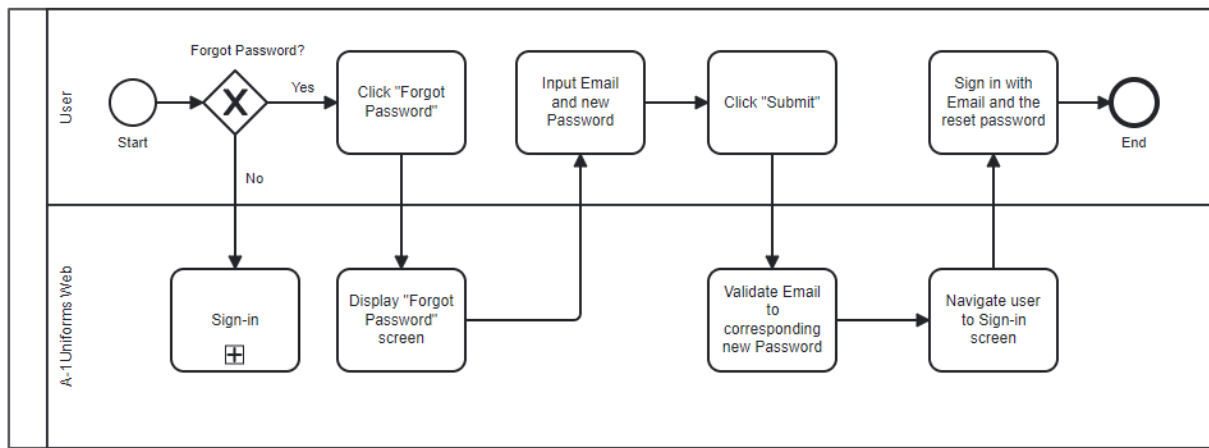
The figure below shows the **Sign Up** flow identified for the system



The figure below shows the **Sign In** flow identified for the system



The figure below shows the **Forgot Password** flow identified for the system



## Use Cases

#	UC Name	Description
6	Sign In	Allows user to log into A-1 Uniforms with corresponding user email and password.
7	Sign Up	Allows user to create a new account to log into A-1 Uniforms
8	Forgot Password	Allows user to reset password in case he/she forgets his/ hers.
	Logout	Allows user to log out of the A-1 Uniforms system. <u>This is one of our wish-list features that we haven't implemented yet.</u>

## Use Case Description:

### UC#6: Sign In

Path	User accesses Sign In screen via any URL of the system (Footer >> Sign In). OR User is requested to Sign In upon checking out his/her shopping cart.  2. User inputs his/her Email and Password to log into the system.
Pre-conditions	User account is setup successfully The password must be valid
Trigger	Sign In button On Click
Post-condition	<u>Success:</u> System send Success Reponse and redirect users to the Homepage with user's corresponding username. <u>Fail:</u> Display Error Messages: "Email and Password are not valid."

# Sign in


[Forgot your password?](#)


Do not have an account? Please [Sign Up](#)

Field Name	Control Format	Validation Rule	Data Type	Default Value	Trigger Event
Sign In	Cell (Label)	Display "Sign in" text	text	-	-
Email	Input Field	On Hover, display "Please fill out this field" tooltip. On Click, suggest recently-input Email. Be mandatory and user-editable. Must be in email format (...@...)	email	Display placeholder: Email	On each character typing
Password	Input Field	Accept free text input Be mandatory and user-ed.itable.	Free text	Display placeholder: Password	On each character typing
Forgot your password	Text	On Click, navigate user to Reset your password screen.	text	-	On Click
Sign In	Button	System prompts the success response "Sign in successfully!".	text	-	On Click

## UC#7: Sign Up/ Create Account

Path	User accesses Create Account via Sign In screen User is requested to have an account to continue. 2. User inputs his/her First Name, Last Name, Email and Password to create his/her new account.
Pre-conditions	None
Trigger	Create button On Click
Post-condition	<u>Success:</u> System send Success Reponse and redirect users to the Sign In page. <u>Fail:</u> Display Error Responses "Account Not Created"

# Create Account

Field Name	Control Format	Validation Rule	Data Type	Default Value	Trigger Event
Create Account	Cell (Label)	Display "Create Account" text	text	-	-
First Name	Input Field	Accept free text input Be mandatory and user-ed.itable.		Display placeholder: First name	On each character typing
Last Name	Input Field	Accept free text input Be mandatory and user-ed.itable.		Display placeholder: Last name	On each character typing
Email	Input Field	Accept free text input Be mandatory and user-editable. Must be in email format (...@...)	email	Display placeholder: Email	On each character typing
Password	Input Field	Accept free text input Be mandatory and user-ed.itable.	Free text	Display placeholder: Password	On each character typing
Sign In	Button	System prompts the success response "Create Account successfully!".	text	-	On Click

## UC#8: Forgot Password/ Reset your password

Path	1. User accesses Reset your password screen via Sign In screen 2. User inputs his/her Email and new Password to reset the forgotten.
Pre-conditions	Email must be valid
Trigger	Submit button On Click
Post-condition	<u>Success:</u> System send Success Reponse and redirect users to the Sign In page. <u>Fail:</u> Display Error Messages: "Email and Password are not valid."

# Reset your password

We will send an email to this address for you to reset your password!



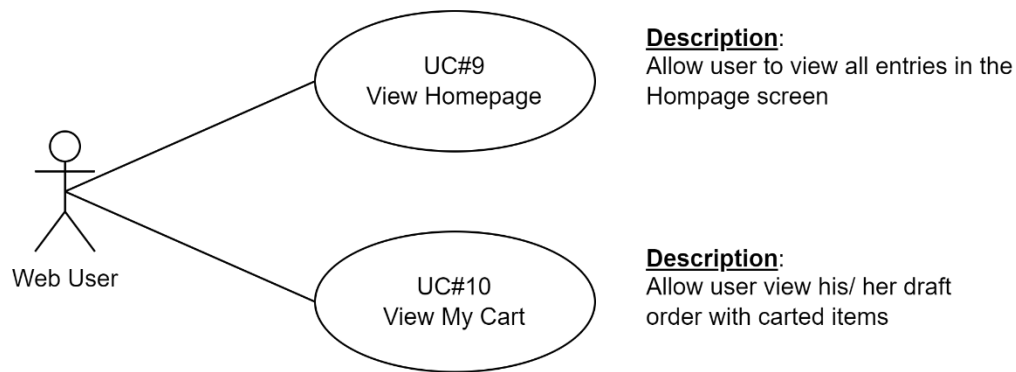
[Cancel](#)

Do not have an account? Please [Sign Up](#)

Field Name	Control Format	Validation Rule	Data Type	Default Value	Trigger Event
Reset your password	Cell (Label)	Display "Reset your password" text	text	-	-
Tooltip	Cell (label)	Display "We will send an email to this address for you to reset your password" text paragraph.		-	-
Email	Input Field	Accept free text input Be mandatory and user-editable. Must be in email format (...@...)	email	Display placeholder: Email	On each character typing
Password	Input Field	Accept free text input Be mandatory and user-editable.	Free text	Display placeholder: New Password	On each character typing
Sign In	Button	On Click, System prompts the success response "Reset password successfully!".	text	-	On Click

## 4. View Homepage

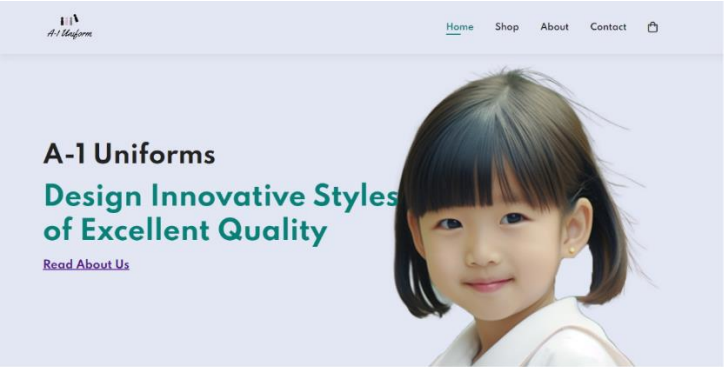
### Use Cases



### Use Cases Description

#### UC#9: View Homepage

Path	<p><u>Scenario 1:</u> User accesses the Homepage directly.</p> <p><u>Scenario 2:</u> User signs into the system successfully. Homepage screen is displayed by default.</p> <p><u>Scenario 3:</u> User checks out his/ her shopping cart. User is asked to sign in but he/she does not have an account. User sign up for a new account successfully. &gt;&gt;Scenario 2</p> <p><u>Scenario 4:</u> User is signing in but forgets password. User reset his/ her password successfully &gt;&gt; Scenario 2</p>
Alternative Path	At any pages in the system, user clicks <u>either</u> the A-1 Uniform logo placed at left top <u>or</u> Home entry placed in the main menu of the header navigation bar.
Pre-conditions	None
Trigger	Relevant components On Click
Post-condition	The Homepage is displayed with all entries enabled.



Header Navigation Bar

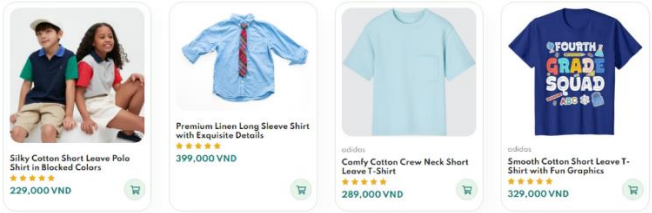
Homepage Banner



Homepage Buttons

## Best-selling Products

A-1 Modern School Wears Collection



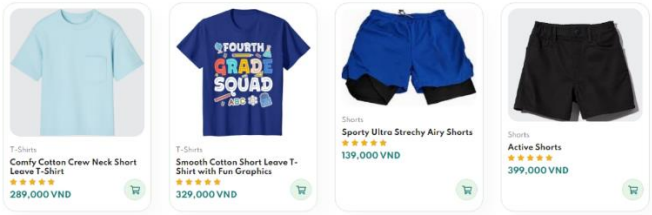
Featured Products Display Area



Featured Services Advertising Banner

## New Arrivals

Uniforms Collection New Modern Design



New Arrivals Display Area



Footer Web Bar



### Contact

Address: 562 CMT8 Road, Street 32, HCM City  
Phone: (+84) 09 9999 9999 / (+84) 09 2345 6789  
Hours: 10:00 - 18:00, Mon - Sat

### Follow Us



### About

About Us  
Contact Us

### My Account

Sign In  
View Cart  
Help

### Install App


From App Store or Google Play



Secured Payment Gateways





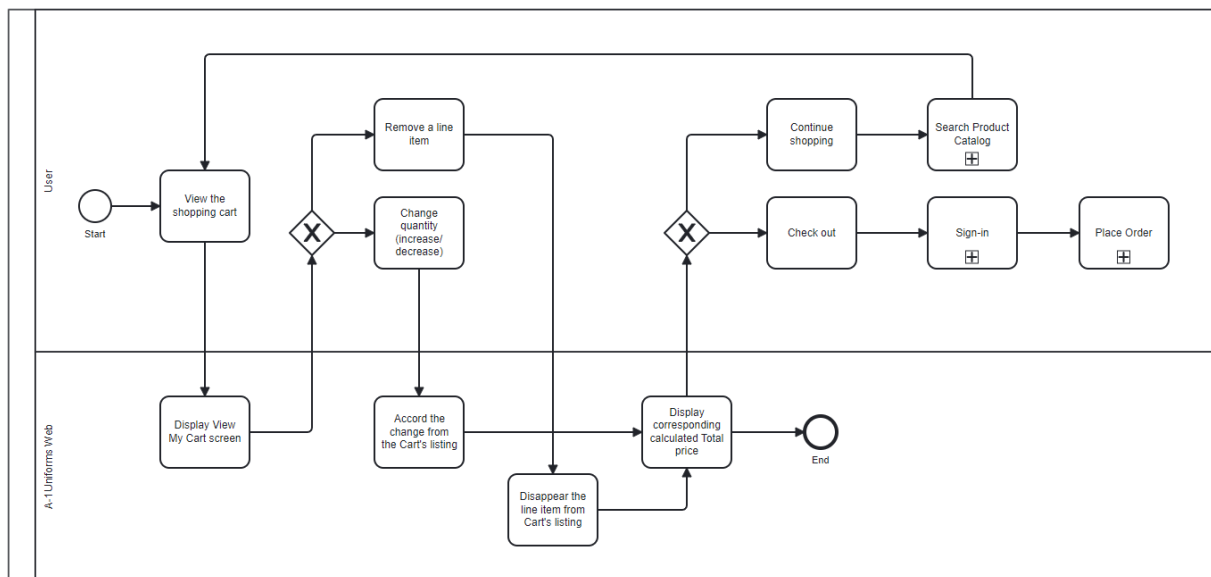


Field Name	Control Format	Validation Rule	Data Type	Default Value	Trigger Event
<b>Header Navigation Bar</b>					
Refer to The Common Use Cases					
<b>Homepage Banner</b>					
Background image: can be referred from css\style.css					
<b>A-1 Uniform</b>	Heading 2	Display "A-1 Uniforms" text Color: #222222 Not user-editable	text	-	-
<b>Design Innovative Styles of Excellent Quality</b>	Heading 1	Display "Design Innovative Styles of Excellent Quality" text paragraph. Color: #088178 Not user-editable	text	-	-
<b>Read About Us</b>	Heading 4	Display "Read About Us" text with hyperlink to the About Us page After-click Color: #551A8B Not user-editable	text	-	On Clickchi
<b>Homepage Buttons</b>					
Display the key selling points of A-1 Uniforms which catch customers' attention by both informative and visual presentation.					
No validation rule is attached. Except for the CSS Style, which can be referred from class="fe-box" in css\style.css					
<b>Featured Products Display Area</b>					
Display maximum four product cards in a row.					
Products are being displayed in this area have the best ratings in ascending order (This is one of our wish-list features that we haven't implemented yet.)					
For a product card specification, please refer to The Common Use Cases					
Each product card has product image, name, rating, and price.					
<b>Best-selling Products</b>	Heading 2	Display "A-1 Uniforms" text Color: #222222 Not user-editable	text	-	-
<b>A-1 Morden School Wears Collection</b>	<p>	Display "A-1 Morden School Wears Collection" text	Text	-	-
<b>Product Card</b>	<div>	On Click, navigate user to the corresponding product detail page	-	-	On Click
<b>Product Card</b>	Icon 	On Click, navigate user to the corresponding product detail page On hover: background-color: #088178; color:#FFFFFF	-	Color: #088178; Background-color: #e8f6ea; Border: 1px solid #cce7d0	On Click
<b>Featured Service Advertisting Banner</b>					
Background image: can be referred from css\style.css					
<b>Tailor-Made Uniform by A-1 Uniforms</b>	Heading	Display "Tailor-Made Uniform by A-1 Uniforms" text Color: #FFFFFF Not user-editable	text	-	-
<b>Sponsored Design Services</b>	Heading	Display "Sponsored Design Services" text Color: #FFFFFF Not user-editable	text	-	-
<b>Explore More</b>	Button	On Click, system navigates user to the Leave a message section of the Contact Us page.	text	-	On Click

		On hover, background-color: #088178			
<b>New Arrivals Display Area</b> Display maximum four product cards in a row. Products are being displayed in this area have the most recent stock-in date and best ratings in ascending order (This is one of our wish-list features that we haven't implemented yet.) For a product card specification, please refer to The Common Use Cases					
<b>New Arrivals</b>	Heading 2	Display "New Arrivals" text Color: #222222 Not user-editable	text	-	-
<b>Uniforms Collection New Morden Design</b>	<p>	Display "Uniforms Collection New Morden Design" text	Text	-	-
<b>Footer Web Bar</b> Refer to The Common Use Cases					

### UC#10: View My Cart

Path	1. On the right corner of the navigation bar,  Icon 2. Systems displays View My Cart screen
Pre-conditions	None
Trigger	The icon  On Click
Post-condition	My Cart screen is displayed



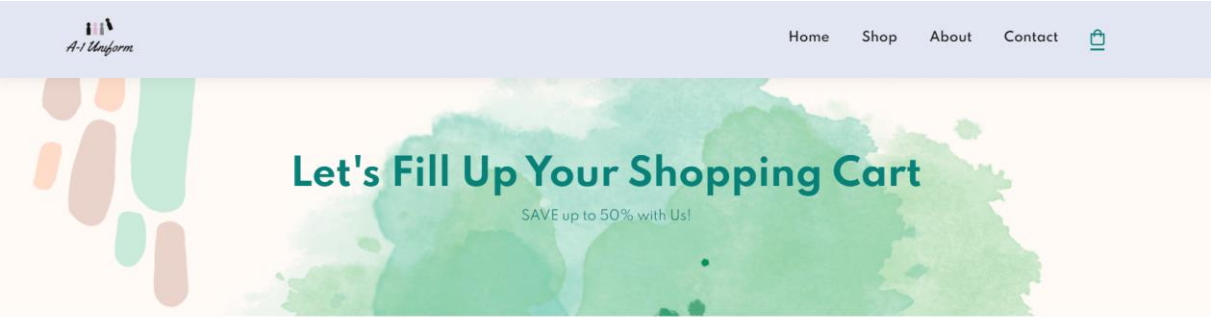


Image	Name	Price	Quantity	Size	Color	Action
-------	------	-------	----------	------	-------	--------

**Order Summary**

Total

0.0

Proceed to checkout

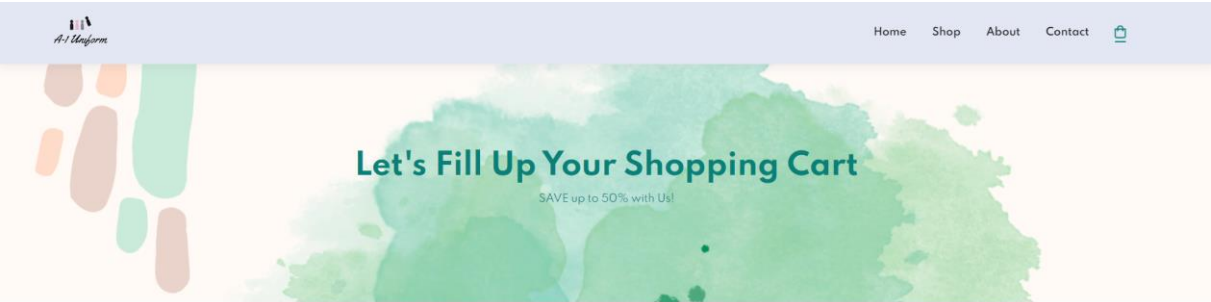



Image	Name	Price	Quantity	Size	Color	Action
	Silky Cotton Short Sleeve Polo :	\$199.00	<div><div></div><div>5</div><div></div></div>	4-5Y(110)		

**Order Summary**

Total

796

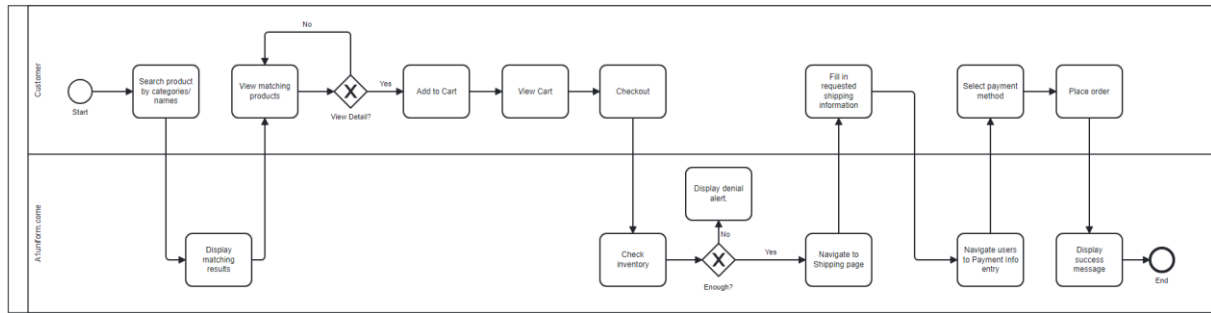
Proceed to checkout

Field Name	Control Format	Validation Rule	Data Type	Default Value	Trigger Event
Notification Cart Icon	Icon	<p>On hover, its color changes  to (#088178).</p> <p>On Click, the system opens View My Cart screen with table listing:</p> <ul style="list-style-type: none"><li>Showing blank if no items in cart;</li><li>Showing all carted items' details (no max limitation).</li></ul> <p>The Cart icon shows the total number of draft line items created by the viewing user under the following rules:</p>	Icon + Integer Number	-	On Click

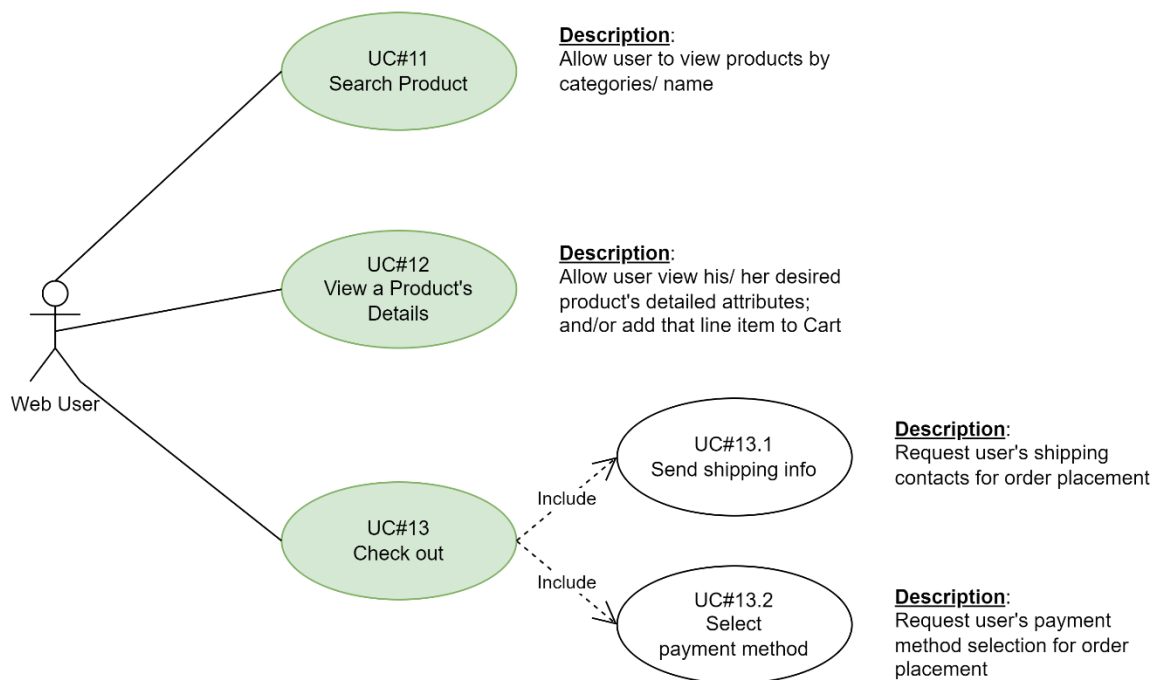
		<ul style="list-style-type: none"> <li>• If no chosen item, show only icon without number.</li> <li>• No min-max range is applied.</li> </ul>			
<b>Column Labels</b>	Each Column contains the corresponding data of each carted item for each data row				
<b>Image</b>	Cell (label)	Column contains the images	image	-	-
<b>Name</b>	Cell (label)	Column contains the product names	text	-	-
<b>Price</b>	Cell (label)	Column contains the unit prices	Positive number	-	-
<b>Quantity</b>	Cell (label)	Column displays the added quantity On Click, allow users to modify	Input Field; Increment Decrement plus(+) minus (-) buttons	-	On Click
<b>Size</b>	Cell (label)	Column contains the chosen sizes	Text	-	-
<b>Color</b>	Cell (label)	Column contains the chosen colors	Button with border-radius 50%	-	-
<b>Action</b>	Cell (label)	Column contains the remove icons	Button	-	-
<b>Order Summary</b>	Heading	Display “Let’s Fill Up Your Shopping Cart” text.	Text	-	-
<b>Total</b>	Cell (Label)	Display the total calculated price of all carted items	Positive Number	0.0	Add/Remove item to/from Cart
<b>Proceed to checkout</b>	Button	Display alert “Please log in to proceed with payment”	Text	Enabled	On Click

# 5. Place Order

## Process Flows



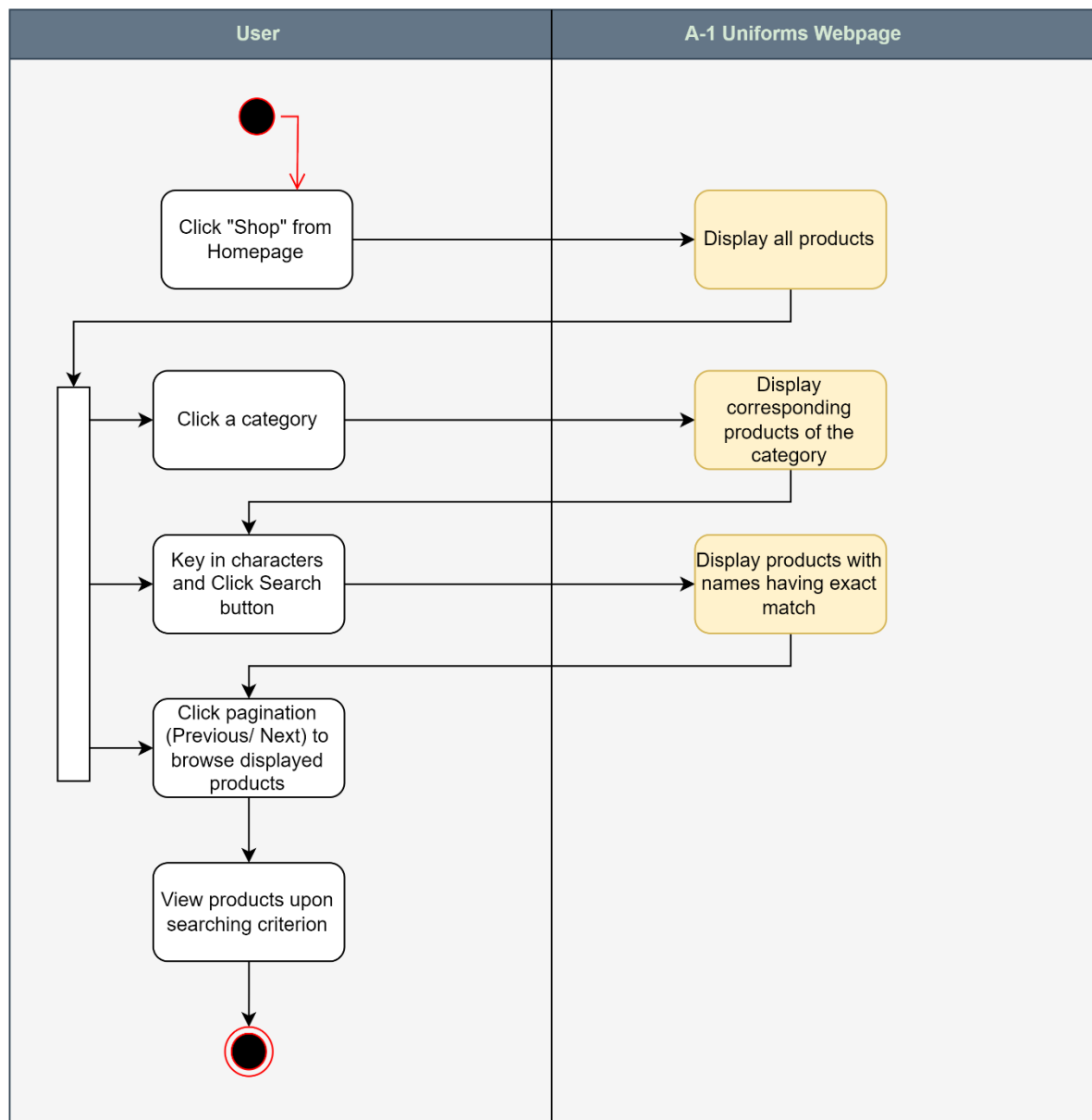
## Use Cases



## Use Cases Description

### UC#11: Search Product Catalog

#### UC#11 | Activity Flow



UC#11 | Screenshot

Categories

- > Belts
- > Gowns
- > Shirts
- > Skirts
- > Shorts
- > Socks
- > Pants
- > Ties
- > T-Shirts
- > Uniform Sets

Search

Search



Silky Cotton Short Sleeve Polo Shirt

Price 199,000 VND

Add to cart



Silky Cotton Short Sleeve Polo Shirt

Price 229,000 VND

Add to cart



Premium Linen Long Sleeve Shirt

Price 269,000 VND

Add to cart



Stylish Cotton Crew Neck Short Sleeve T-Shirt

Price 159,000 VND

Add to cart



Comfy Cotton Crew Neck Short Sleeve T-Shirt

Price 289,000 VND

Add to cart



Smooth Cotton Short Sleeve T-Shirt

Price 219,000 VND

Add to cart



Sporty Ultra Stretchy Airy Shorts

Price 139,000 VND

Add to cart



Half-Pants Shorts with Pockets

Price 499,000 VND

Add to cart



Active Shorts

Price 219,000 VND

Add to cart



Ultra Stretch Jogger Pants

Price 499,000 VND

Add to cart



Stretchy Tapered Pants

Price 599,000 VND

Add to cart



Stretchy Soft Jeans

Price 599,000 VND

Add to cart



Checked Skirt with Adjustable Waistband

Price 299,000 VND

Add to cart



Denim Skirt

Price 329,000 VND

Add to cart



Jumper Skirt

Price 529,000 VND

Add to cart

1 2 →

Sign Up For Newsletters

Get E-mail updates about our latest shop and special offers.

Your email address

Sign Up



Contact

Address: 562 CMT8 Road, Street 32, HCM City  
Phone: (+84) 09 9999 999 / (+84) 09 2345 6789  
Hours: 10:00 - 18:00, Mon - Sat

Follow Us



About

About Us  
Contact Us

My Account

Sign In  
View Cart  
My Wishlist  
Track My Order  
Help

Install App

From App Store or Google Play



Download on the App Store



Get it on Google Play

Secured Payment Gateways




Làm đẹp ăn quả chín

### UC#11 | Entry Fields

Field Name	Control Format	Validation Rule	Data Type	Default Value	Trigger Event
Category	Single-Selection List	Display the list of all available product categories. A category On Click, system display corresponding products of that category. Selection on category is based on single filtering criterion.	CHAR	All products are displayed	On Click
Search	Search box	Upon searching, display corresponding products. Results are prompted with exact matched names of products	Free text	Display placeholder: Search	On Click
Product Cards	Product Card (Refer to Common Use Cases)	This area display products by even rows and columns. No specific displaying order is needed. Each product is unique and cannot be duplicated. <b>Note:</b> We tried to mange the display of a product card in accordance with the common rule but it didn't work as we'd like to.	-	-	On Click
Add to Cart	Button	On Click, navigate users to the page showing the corresponding details of the product	Text	Enabled	On Click
Pagination	Pagination	Display maximum of 15 product per page with vertical scrolling. To view more products, clicking the page# or the next icon is required.	-	Enabled	On Click

### UC#12: View a Product's Details

Path	 icon placed within every product card On Click via: 1. Homepage, 2. Product Detail page >> Featured Products,
Pre-conditions	None
Trigger	On Click
Post-condition	The Product Detail page is displayed





Home / T-Shirt

Comfy Cotton Crew Neck Short Leave T-Shirt

289,000 VND

Select Size



1

Add To Cart

sizechart

## Featured Products

Uniforms Collection New Morden Design



adidas

Silky Cotton Short Leave Polo Shirt in Blocked Colors


★★★★★  
229,000 VND



adidas

Premium Linen Long Sleeve Shirt with Exquisite Details

★★★★★  
269,000 VND



adidas

Stylish Cotton Crew Neck Short Leave T-Shirt

★★★★★  
159,000 VND



adidas

Comfy Cotton Crew Neck Short Leave T-Shirt

★★★★★  
289,000 VND



### Sign Up For Newsletters

Get E-mail updates about our latest shop and **special offers**.

Sign Up

#### Contact

Address: 562 CMT8 Road, Street 32, HCM City  
Phone: (+84) 09 9999 999 / (+84) 09 2345 6789  
Hours: 10:00 - 18:00, Mon - Sat

#### Follow Us



#### About

[About Us](#)  
[Contact Us](#)

#### My Account

[Sign In](#)  
[View Cart](#)  
[My Wishlist](#)  
[Track My Order](#)  
[Help](#)

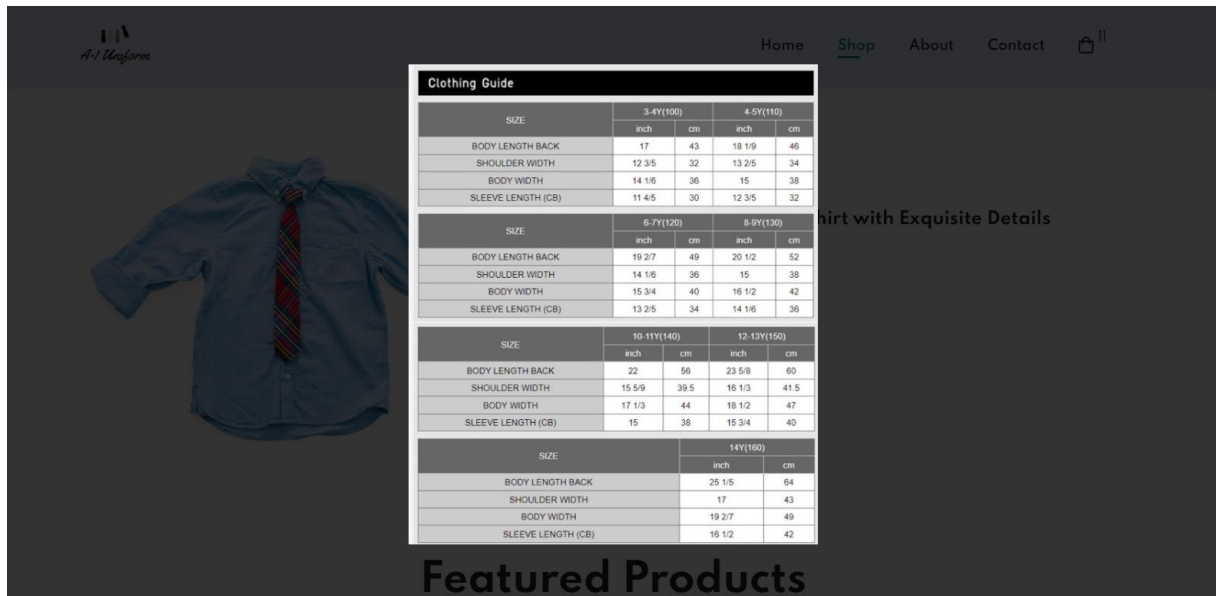
#### Install App

From App Store or Google Play



Secured Payment Gateways

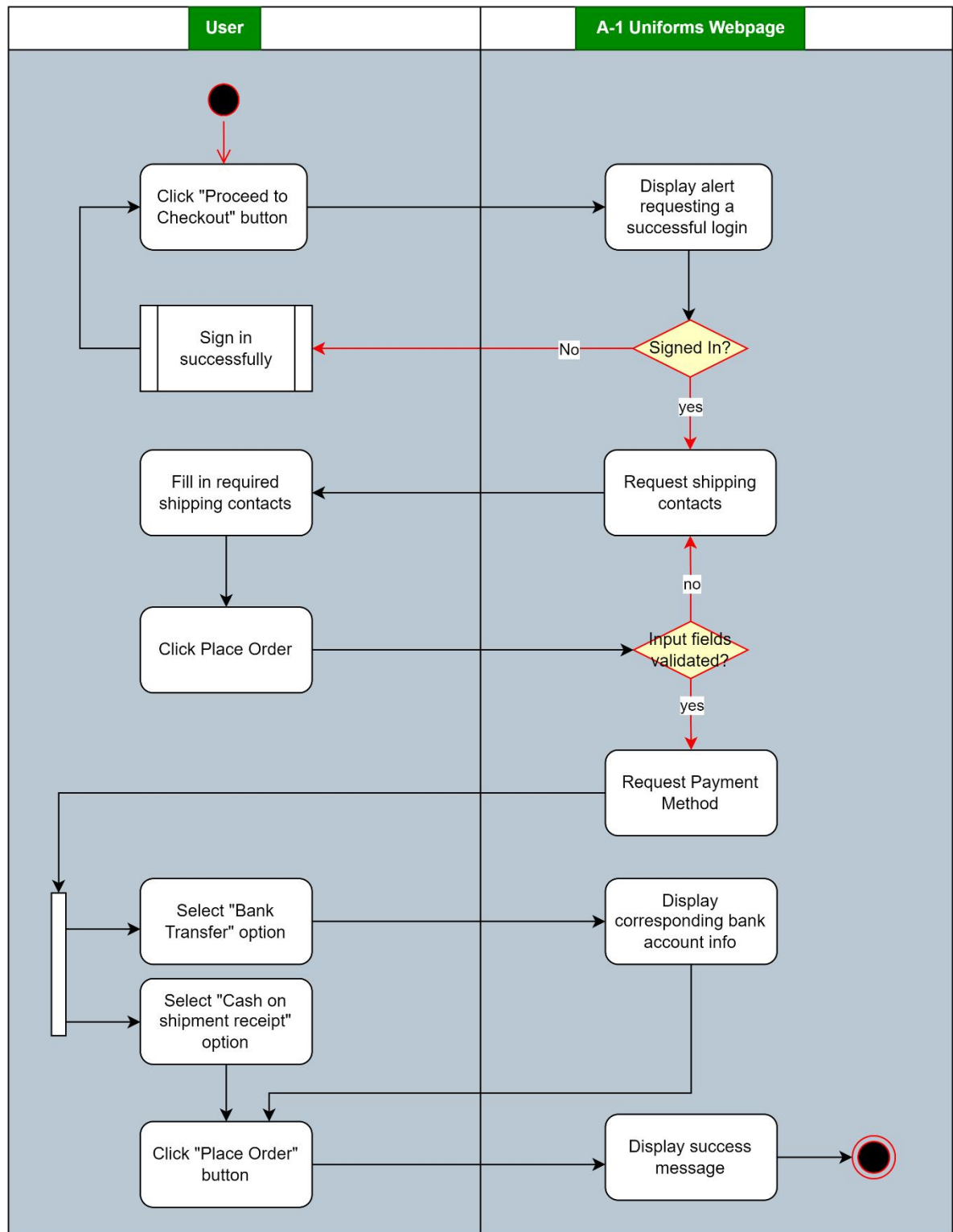




Field Name	Control Format	Validation Rule	Data Type	Default Value	Trigger Event
<product picture>	Image	Display the picture of the viewing product. Each product has only one picture.	CHAR	-	-
Select Size	Single-selection dropdown list	On Click, dropping the corresponding sizes list of the viewing product. Each product has its own size list. Size selection is not mandatory.	CHAR	Display the label: Select Size	On Click
<product colors>	Button with border-radius of 50%	Display all available colors of the viewing product. Each product has its own selection of colors. It is obligatory to select the color. Only one color is allowed to opt at a time.	Color code	-	On Click
Add to Cart	Button	On Click, the line item (=product item with selected color and/or size) is automatically added to the shopping cart. The notification of the Cart icon is auto-incremented its number by the added quantity of the line item.	Text	Enabled	On Click
Size Chart	Button	Display an on-screen pop-up that contain a picture of size charts measurements	-	Enabled	On Click

### UC#13: Check out

### UC#13 | Activity Flow



## UC#13 | Screenshots

### Shipping

Shipping

All of these input are required

Full Name

Street Address

City

District

Ward

Email

Phone Number

Order Summary

Total

Shipping\$ 30

TOTAL:NaN

Place Order

## Payment Method

### Payment Method

- ☒ Bank Transfer  
☐ Cash on shipment receipt

Bank Account Information

A-1 Uniform Co., Ltd.  
12345xxx090  
Asia Commerical Bank  
Ky Hoa Branch

Please transfer the TOTAL amount to this Bank Account to have your order paid.  
If payment is not received within 3 days since today, we understand that you prefer  
paying cash on shipment receipt.

Order Summary

TotalNaN

Shipping\$ 30

TOTAL:NaN

Place Order

### Payment Method

- ☐ Bank Transfer  
☒ Cash on shipment receipt

Order Summary

TotalNaN

Shipping\$ 30

TOTAL:NaN

Place Order

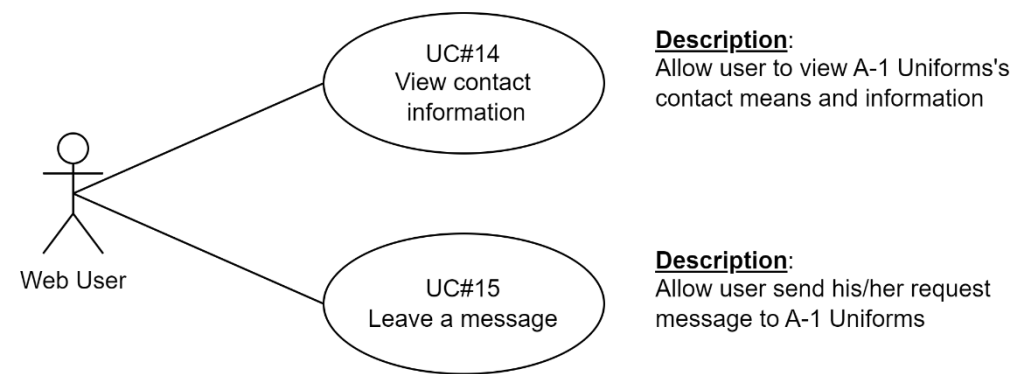
## UC#13 | Entry Fields

Field Name	Control Format	Validation Rule	Data Type	Default Value	Trigger Event
<p><b><u>Order Summary</u> (common for both <u>Shipping</u> and <u>Payment Method</u>)</b></p> <p><i>Initially, we made it through the validation check rules that we wanted.</i></p> <p><i>However, when linking these two pages into the work. It didn't go that well 😞.</i></p> <p><i>We were desperately to seek for a solution and haven't made it yet.</i></p>					
<b>Total</b>	Cell (Label)	Display the corresponding total price for all carted items Format: {#} VND	Positive number	-	-
<b>Shipping</b>	Cell (Label)	Display the default shipping fee Format: {#} VND	CHAR	30 VND	-
<b>TOTAL</b>	Cell (Label)	Display the sum of the	Positive	-	-

		above amounts Format: {#} VND	number		
<b><u>Shipping</u></b>					
<b>Full Name</b>	Input field	Allow free text input. It's mandatory and not nul.	CHAR (500)	Corresponding placeholder	On Click and each character typing
<b>Street Address</b>	Input field	Allow free text input. It's mandatory and not nul.	CHAR (500)		
<b>City</b>	Input field	Allow free text input. It's mandatory and not nul.	CHAR (500)		
<b>District</b>	Input field	Allow free text input. It's mandatory and not nul.	CHAR (500)		
<b>Ward</b>	Input field	Allow free text input. It's mandatory and not null.	CHAR (500)		
<b>Email</b>	Input field	Allow email format only It's mandatory and not null.	CHAR (500)		
<b>Phone Number</b>	Input field	Allow email format only It's mandatory and not null.	CHAR (500)		
<b><u>Payment Method</u></b>					
<b>&lt;method options&gt;</b>	Radio Buttons	<p>Include two options:</p> <ul style="list-style-type: none"><li>• Bank Transfer</li><li>• Cash on shipment receipt</li></ul> <p>Display the Order Summary card only if one of the payment option is selected.</p> <p>Upon Bank Transfer is opted, system display "Bank Account Information A-1 Uniform Co., Ltd. 12345xxx090 Asia Commerical Bank Ky Hoa Branch Please transfer the TOTAL amount to this Bank Account to have your order paid. If payment is not received within 3 days since today, we understand that you prefer paying cash on shipment receipt."</p>	-	-	On Click

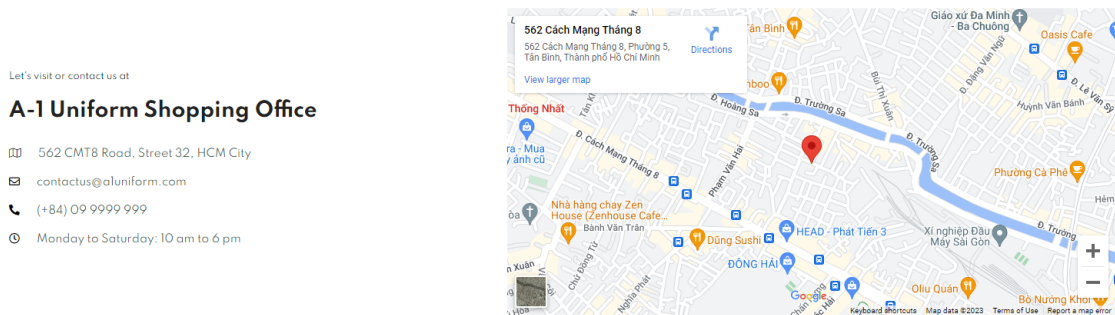
# 6. Send Feedback/ Request

## Use Cases



## Use Cases Description

### UC#14: View Contact Information



Left Side: For user information view only. No validation rule is added.  
Right Side: The corresponding map inframe is validated against the right-handed address.

### UC#15: Leave a Message

Path	1. User clicks Help entry from Navigation Footer 2. User clicks Contact entry from Navigation Header 3. User clicks “Contact Us” text from all products categorized as Uniform Sets from the Shop page. 4. User clicks “Explore More” from Homepage
Pre-conditions	None
Trigger	On Click
Post-condition	The Contact Us page is displayed For routes 2 and 3, navigate directly to Leave a message section of Contact Us page

LEAVE A MESSAGE

We'd love to hear from you


Your Name

Your Email


Request for Tailor-made Design

Your Message

Submit



**Tailor-made Order**  
Corporate Design Service Team  
Hotline: +84 xxx0 09x x9  
Email: order.designed@aluniform.com



**Order Service**  
Customer Service Department  
Phone: +84 xxx0 09x x8  
Email: customerservice@aluniform.com

Field Name	Control Format	Validation Rule	Data Type	Default Value	Trigger Event
Your Name	Input Field	Accept free text Mandatory, not null	Text	-	On Click and On each character typing
Your Email	Input Field	Accept free text (so that users can input both email, mobile number or his/her organization name). Mandatory, not null	CHAR	Display the label: Select Size	On Click
<dropdown>	Single selection dropdown	On Click, drop a list of two options 1. Request for Tailor-Made Design; 2. Send Feedback on My Received Order	CHAR	First option	On Click
Your Message	Input Paragraph Field	Accept free text Mandatory, not null	CHAR(500)	-	On Click and On each character typing
Submit	Button	Trigger the form submission	-	Enabled	On Click

**THE END**