



# Dashboards

# Bank Loan Report | Summary

- Summary
- Overview
- Details

Total Loan Applications

38.6K

Total Funded Amount

\$40.9M

Total Amount Received

\$44.0M

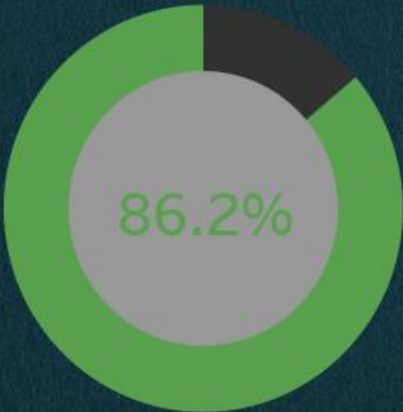
Avg Interest Rate

12.0%

Avg DTI

13.3%

Good Loan Issued



Good Loan Applications

33.2K

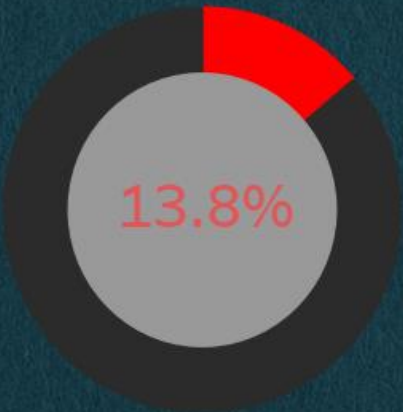
Good Loan Funded Amount

₹ 370.2M

Good Loan Amount Received

\$435.8M

Bad Loan Issued



Bad Loan Applications

5.3K

Bad Loan Funded Amount

\$65.5M

Bad Loan Amount Received

\$37.3M

Purpose

(All)

Grade

(All)

Verification Status

(All)

## Loan Status

Loan Status	Total Loan Applications	Total Amount Received	Total Funded Amount	MTD Total Funded Amount	MTD Total Amount Received	Avg Int Rate	Avg DTI
Charged Off	5.3K	\$ 37.3M	\$ 65.5M	\$8.7M	\$5.3M	13.9%	14.0%
Current	1.1K	\$ 24.2M	\$ 18.9M	\$3.9M	\$4.9M	15.1%	14.7%
Fully Paid	32.1K	\$ 411.6M	\$ 351.4M	\$41.3M	\$47.8M	11.6%	13.2%
Grand Total	38.6K	\$ 473.1M	\$ 435.8M	\$54.0M	\$58.1M	12.0%	13.3%



# Bank Loan Report | Overview

Summary

Overview

Details

Total Loan Applications

38.6K

Total Funded Amount

\$40.9M

Total Amount Received

\$44.0M

Avg Interest Rate

12.0%

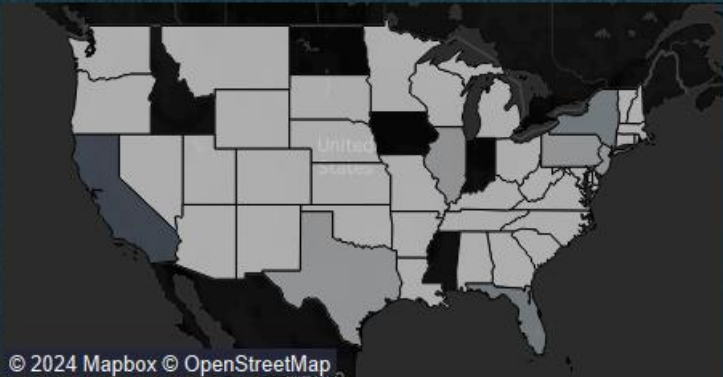
Avg DTI

13.3%

Total Loan Applications by Month



Total Loan Applications by State



Total Loan Applications by Term



Select Measure

Total Loan Applications

Purpose

(All)


Grade

(All)

Verification Status

(All)


Total Loan Applications by Emp Length



Total Loan Applications by Purpose



Total Loan Applications by Home Ownership





# Bank Loan Report | Details

Summary

Overview

Details

Total Loan Applications

38.6K

Total Funded Amount

\$40.9M

Total Amount Received

\$44.0M

Avg Interest Rate

12.0%

Avg DTI

13.3%

Id	Purpose	Home Owne..	Grade	Sub Grade	Issue Date	Installment	Int Rate	Loan Amount	Total Payment
54734	Debt consolidation	RENT	B	B4	09-08-2021 00:00:00	829	0	25,000	29,330
55742	credit card	RENT	B	B5	08-05-2021 00:00:00	228	0	7,000	8,216
57245	Debt consolidation	OWN	C	C2	10-03-2021 00:00:00	41	0	1,200	1,458
57416	Debt consolidation	RENT	C	C3	09-11-2021 00:00:00	367	0	10,800	13,208
58915	Debt consolidation	RENT	B	B3	08-04-2021 00:00:00	162	0	7,500	5,844
59006	credit card	MORTGAGE	C	C5	09-09-2021 00:00:00	103	0	3,000	3,705
61390	credit card	MORTGAGE	A	A5	10-02-2021 00:00:00	125	0	4,000	4,452
61419	Debt consolidation	RENT	D	D2	10-02-2021 00:00:00	194	0	5,600	6,475
62102	Debt consolidation	RENT	B	B1	10-04-2021 00:00:00	103	0	3,200	3,414
65426	car	MORTGAGE	B	B1	09-08-2021 00:00:00	131	0	4,000	2,755
65640	home improvement	MORTGAGE	C	C2	08-05-2021 00:00:00	87	0	5,000	3,154
66431	Debt consolidation	RENT	B	B5	09-02-2021 00:00:00	84	0	2,525	3,028
66749	Debt consolidation	MORTGAGE	C	C4	08-12-2021 00:00:00	360	0	10,625	12,975
66943	Debt consolidation	RENT	B	B4	10-08-2021 00:00:00	62	0	2,800	3,144
66964	Debt consolidation	MORTGAGE	D	D3	08-06-2021 00:00:00	254	0	7,500	9,129
67503	Debt consolidation	MORTGAGE	A	A4	09-10-2021 00:00:00	316	0	10,000	11,280
68163	small business	MORTGAGE	A	A3	10-02-2021 00:00:00	93	0	3,000	3,342
68381	Debt consolidation	RENT	A	A5	08-03-2021 00:00:00	210	0	6,625	7,542
68817	major purchase	MORTGAGE	C	C1	08-03-2021 00:00:00	328	0	10,000	11,709
68926	moving	RENT	D	D2	08-08-2021 00:00:00	78	0	2,300	2,797
69001	credit card	MORTGAGE	A	A5	09-09-2021 00:00:00	477	0	15,000	17,136
69124	Debt consolidation	MORTGAGE	B	B4	08-03-2021 00:00:00	584	0	18,000	21,028
69168	major purchase	RENT	E	E4	08-04-2021 00:00:00	174	0	5,000	6,251
69251	other	MORTGAGE	A	A3	08-05-2021 00:00:00	188	0	6,000	6,784

Select Measure

Total Loan Applications

Purpose

(All)

Grade

(All)

Verification Status

(All)